



## Augustana College | Rock Island, Illinois

Founded 1860 Enrollment 2,500 President Steven Bahls

Faculty Athletic Representative Dr. Craig VanSandt,

Professor of Business Administration **Athletic Director** Mike Zapolski

Head Coach Jim Barnes

Assistant Coaches Jeff Lindmark - Offensive Coordinator, Quarterback Coach; Tom Schmulbach - Offensive Line; Rob Cushman - Defensive Coordinator, Linebackers; Kyle Reade - Defensive Backs; Mike Brewers - Offensive Line; Dick Blair - Tight Ends; Aaron Call - Linebackers; Cam Torres - Kickers & Punters; Jim Sanders - Running Backs.

Sports Information Director Dave Wrath S.I.D. Office Phone (309) 794-7265 S.I.D. Home Phone (309) 762-5621 S.I.D. Cell Phone (309) 737-5306 Head Athletic Trainer Rochel Rittgers

Assistant Athletic Trainers Denise Yoder & Anna Smith

**Training Room Phone** (309) 794-7518

Conference College Conference of Illinois & Wisconsin CCIW Teams Augustana; Carthage; Elmhurst; Illinois Wesleyan; Millikin; North Central; North Park; Wheaton

National Affiliation NCAA Division III

**Team Name** Vikings **Colors** Blue & Gold

Stadium Ericson Field (3,500)

Ericson Field Press Box Phone (309) 794-7437 Athletic Department Phone (309) 794-7521 Admissions Department (309) 794-7341 Toll Free Number (800) 798-8100 FAX Number (309) 794-7525 in S.I.D.'s office

**FAX Number** (309) 794-7525 in S.I.D.'s of **Web Site Address** www.augustana.edu

#### **About Augustana College**

Known for its balance of liberal arts with focus in a major field, collaborative research opportunities, competitive athletic teams and award-winning student activities programs, Augustana College is a selective independent college of the liberal arts and sciences related to the Evangelical Lutheran Church in America. The college enrolls approximately 2,500 men and women of diverse ethnic, religious and social backgrounds, from across the United States and around the world.

Augustana's athletic teams have won more championships than any other school in the College Conference of Illinois & Wisconsin. The Vikings own a total of 172 total team championships (135 men and 37 women) since the league began in 1946-47. Augustana is currently sixth in the nation in number of CoSIDA (College Sports Information Directors of America) Academic All-Americans produced in all sports with 130 as of June, 2009. During the 1990's the Vikings finished third, trailing only Nebraska and M.I.T.

Home to a Phi Beta Kappa academic honor society chapter since 1949, Augustana grants baccalaureate degrees in more than 60 areas of study. Along with a competitive athletic environment, student-athletes can join one or several of the school's 150 student organizations or take advantage of Augustana's wide variety of opportunities for international study. Augustana has a student-faculty ratio of 11:1, and nearly 90 percent of the faculty hold the Ph.D. or the terminal degree in their field



The following mission statement guides Augustana's liberal arts curriculum and student programs. The following mission statement guides Augustana's liberal arts curriculum and student programs.

Augustana College, rooted in the liberal arts and sciences and a Lutheran expression of the Christian faith, is committed to offering a challenging education that develops qualities of mind, spirit and body necessary for a rewarding life of leadership and service in a diverse and changing world.

These goals and ideals also are reflected in the mission statement of the athletic department:

The department of athletics at Augustana College offers students opportunities to develop the whole person—mind, body and spirit. Working in a cooperative, active learning environment dedicated to imparting lifelong awareness of health and wellness, the athletics department assists students in acquiring dynamic skills, knowledge and fitness.

We value dignity, respect, diversity, accountability, communication and teamwork; we also challenge each participant to achieve self-confidence, pride, team unity and success through competitive sport. Our programs support the mission of Augustana College by cultivating the individual in all facets of life within and without the competitive arena.

#### Where to Find Augustana Sports News

Information on the Augustana College athletic department is easy to find. Augustana Sports Information Director, Dave Wrath, maintains the schedules and press releases on the college's athletic department web page. It can be accessed at www.augustana.edu. Also, you may email Dave Wrath at davewrath@augustana.edu. The office phone number for sports information is (309) 794-7265 and Wrath's home phone is (309) 762-5621.

The 2008 Augustana football media guide is presented as a service to all news media and friends of Augustana. The media guides are written and edited by Augustana Sports Information Director, Dave Wrath. Photos in the media guide were taken by either Steve Woltmann or Jeff Amidon. Additional stories and pictures will be furnished upon

#### THE VIKINGS 2009 FOOTBALL MEDIA GUIDE

#### **2009 AUGUSTANA VIKINGS SCHEDULE**

|         |                       |                  |              | SERIES | SERIES  |
|---------|-----------------------|------------------|--------------|--------|---------|
| DATE    | OPPONENT              | SITE             | TIME         | BEGAN  | RECORD  |
| Sep. 5  | Coe                   | Cedar Rapids, Ia | a. 1:00 p.m. | 1903   | 2-3     |
| Sep. 12 | Greenville            | HOME             | 6:00 p.m.    | 2008   | 1-0     |
| Sep. 19 | Wisconsin-Platteville | HOME             | 6:00 p.m.    | 1994   | 8-4     |
| Oct. 3  | *Elmhurst             | HOME             | 1:00 p.m.    | 1947   | 50-3-1  |
| Oct. 10 | *Wheaton              | Wheaton, Ill.    | 1:00 p.m.    | 1924   | 29-22-2 |
| Oct. 17 | *Illinois Wesleyan    | HOME             | 1:00 p.m.    | 1917   | 33-39-1 |
| Oct. 24 | *Carthage             | HOME             | 6:00 p.m.    | 1928   | 59-14-5 |
| Oct. 31 | *North Park           | Chicago, Ill.    | 1:00 p.m.    | 1962   | 45-2    |
| Nov. 7  | *North Central        | HOME             | 2:00 p.m.    | 1923   | 57-21-1 |
| Nov. 14 | *Millikin             | Decatur, Ill.    | 1:00 p.m.    | 1920   | 38-30-1 |
| * -     |                       |                  |              |        |         |

<sup>\* -</sup> Denotes College Conference of Illinois & Wisconsin game.

#### **2008 AUGUSTANA VIKINGS RESULTS**

| DATE     | OPPONENTS/RESULT                    | SITE                   |
|----------|-------------------------------------|------------------------|
| 09/06/08 | Augustana 21, Coe 6                 | HOME                   |
| 09/13/08 | Augustana 30, Greenville 0          | HOME                   |
| 09/27/08 | UW-Platteville 13, Augustana 9      | Platteville, Wisconsin |
| 10/04/08 | *Augustana 42, Elmhurst 6           | Elmhurst, Illinois     |
| 10/11/08 | *Wheaton 26, Augustana 14           | HOME                   |
| 10/18/08 | *Augustana 21, Illinois Wesleyan 13 | Bloomington, Illinois  |
| 10/25/08 | *Augustana 41, Carthage 16          | Kenosha, Wisconsin     |
| 11/01/08 | *Augustana 52, North Park 0         | HOME                   |
| 11/08/08 | *North Central 41, Augustana 28     | Naperville, Illinois   |
| 11/15/08 | *Augustana 34, Millikin 13          | HOME                   |
|          |                                     |                        |

<sup>\* -</sup> Denotes College Conference of Illinois & Wisconsin game.

**WELCOME TO MEDIA:** Augustana College head football coach Jim Barnes will be available for interviews during the week...He will grant interviews during the mornings or prior to practice....Please make all requests through Sports Information Director Dave Wrath (309) 794-7265 - office...(309) 762-5621 - home...(309) 737-5306 - cell... Wrath's e-mail address is <a href="mailto:davewrath@augustana.edu">davewrath@augustana.edu</a>.

**GAME COVERAGE:** Anyone interested in covering the Vikings is welcome at Ericson Field...Press box space is limited so please make sure you call in advance.

**WEEKLY RELEASES:** The Augustana College sports information office writes a weekly release on the Vikings football team...It can be mailed, faxed or e-mailed to media outlets or picked up on the Augustana web site...Call Dave Wrath to be placed on the weekly list.

**WEB SITE:** The Augustana web site is <a href="www.augustana.edu">www.augustana.edu</a>. Game stories will be placed on the football home page under press releases as soon as possible after each game. In addition, statistics - each game and cumulative - will be uploaded as soon as they are compiled.

**CCIW WEB SITE:** The College Conference of Illinois & Wisconsin has a web site at  $\underline{www.cciw.org}$ . Check it out for latest statistics and standings on all the league teams.

**E-MAIL:** Dave Wrath can be reached via e-mail...His address is <a href="mailto:davewrath@augustana.edu">davewrath@augustana.edu</a>.

#### **WEB SITES FOR CCIW SCHOOLS:**

Augustana - www.augustana.edu Carthage - www.carthage.edu Elmhurst - www.elmhurst.edu Illinois Wesleyan - www.iwu.edu Millikin - www.millikin.edu North Central - www.noctrl.edu North Park - www.northpark.edu Wheaton - www.wheaton.edu

#### **WEB SITES FOR NON-CONFERENCE OPPONENTS:**

Coe - www.coe.edu Greenville - www.greenville.edu Wisconsin Platteville - www.uwplatt.edu/~athletics

#### **TABLE OF CONTENTS**

```
Augustana College General Facts - IFC
Table of Contents - 1
Head Coach Jim Barnes - 2
Schmulbach, Assistant Coach Tom - 3
Lindmark, Assistant Coach Jeff - 3
Cushman, Assistant Coach Rob - 3
Sanders, Assistant Coach Jim - 3
Reade, Assistant Coach Kyle - 3
Blair, Assistant Coach Dick - 3
Brewers, Assistant Coach Mike - 3
Torres, Assistant Coach Cam - 4
Call, Assistant Coach Aaron - 4
Reade, Recruiting Coordinator Mark - 4
Podulka, Assistant Coach Tim - 4
Snider, Assistant Coach Jake - 4
Preseason Outlook - 5
Letterwinner Profiles - 6-12
          (Alekna - Day) - 6
          (Deters - Herrera) - 7
          (Hess - Klink) - 8
          (Mago - Parke) - 9
          (Peart - Schweitzer) - 10
          (Setchell - Westemeyer) - 11
          (Wickenhauser - Wood) - 12
Game Totals, Offensive & Defensive for 2008 - 12
Statistical Highs - 13
2009 Roster - 14
2009 Opponents - 15-17
2008 Final Augustana Statistics - 18-20
Stagg Bowl Years Reviewed - 21-25
Playoff Years Reviewed - 26-28
Augustana All-Americans - 29
Augustana Academic All-Americans - 29
Network Television Appearances - 29
Augustana All-Conference Selections - 30
CCIW MVP's - 30
CCIW Team Champions - 31
All-Time CCIW Standings - 31
All-Time CCIW Coaching Records - 31
Active CCIW Coaching Records - 31
2008 CCIW Standings & Statistics - 32-33
2008 CCIW All-Conference Selections - 33
2008 Review - 34
2008 Game by Game - 35-44
Augustana School Records - 45
Augustana NCAA Playoff Records - 46
Career Top Ten List - 47
Single Season Top Ten List - 47
All-Time Letterwinners - 48-52
Year by Year Records - 53
150 Yard Single Game Rushers - 53
Year by Year Scores - 54-56
Bob Reade - 57
Series Records with 2008 Opponents - 58-60
Ericson Field - 61
Series Records All Time - 62
CCIW Records since 1980 - 63
All-Time Consecutive Winning Seasons List 63
Augustana Coaching Records - 63
Augustana Advantage - 64
2009 Schedule - BC
```

#### **HEAD COACH JIM BARNES**



After nine years, it is obvious that Jim Barnes has made his mark on the Augustana College football program. In eight seasons he has compiled an overall record of 67-26, won three College Conference of Illinois & Wisconsin titles and participated in two NCAA Division III playoffs. Barnes, who graduated magna cum laude from Augustana College over two decades ago, returned to his alma mater in February of 2000 to become the 17th football coach in Viking history. He replaced Tom Schmulbach, who retired in January of 2000 for health considerations after compiling a fine record of 34-13 including College Conference of Illinois & Wisconsin championships in 1997 and 1999.

Barnes was exactly the fit that the College's administration was looking for in Schmulbach's replacement as he made his way back "home" following a five-year tenure as the head coach at the College of Wooster in Ohio.

In 2000, his first year with the Vikings he tied H.V. "Shorty" Almquist, Ralph Starenko and Ben Newcomb for most victories by a first year coach when he led the Blue & Gold to a 7-3 campaign. Almquist was 7-1 in 1928, Starenko went 7-1 in 1964 and Newcomb compiled a mark of 7-2 in 1969. Barnes had the Vikings ranked as high as eighth at one time in the NCAA Division III polls and his 2000 team sported three All-Americans. One of those players - offensive guard Mackenzie Hay - was selected as the NCAA Division III AvoGrower "Player of Year". Hay was also a National Football Foundation Scholarship winner, one of just three NCAA Division III players honored, and a consensus All-American performer.

In 2001 Barnes enjoyed even more success as he guided Augustana to the second round of the NCAA Division III Playoffs and finished the season with a 10-2 overall record. A 6-1 conference record was enough to earn the Vikings their 19th CCIW title. The 2001 team was ranked as high as sixth in the Division III polls and boasted six All-Americans. The Vikings were an offensive machine as they broke eight school records, including most total yards (5,284) and most rushing yards (4,445) by a team in a single season.

The Vikings went 7-2 overall and 6-1 in the CCIW in 2002, dropping the last game of the season to Wheaton and costing themselves the league title and NCAA playoff berth. Augustana spent the last half of the 2002 season ranked in the top 15 of the NCAA Division III national polls. J.D. Sheldon and Bob Paulin made All-American and defensive back Todd Baldwin led three players (Paulin and Adam Guy) in achieving Academic All-America. Baldwin was the second player in Barnes' tenure to earn a National Football Foundation Scholarship.

After an 0-2 start for the 2003 season, Barnes guided his team to seven straight victories before falling to Wheaton by a score of 28-27 in the final game of the year. Once again the Vikings were ranked in the top 30 of NCAA Division III and defensive end Mike Hansen was voted the CCIW's "Defensive Player of the Year". Hansen and kicker Mike Clark were named to All-American teams. The Vikings went 7-3 in 2004 with Clark and offensive tackle Mike Zeifert gaining NCAA Division III All-American recognition.

Overachieving might best describe the 2005 squad that went 10-2, won the CCIW with a perfect 7-0 record, advanced to the second round of the NCAA Division III playoffs and finished the year ranked 10th in the nation. All-American Mike Zeifert led the way for this team that was picked to finish just fourth in the CCIW by the coaches. Cornerback Tom Anthony was named the CCIW "Defensive Player of the Year" and Anthony and safety Travis Shea joined Ziefert on the All-America team. For his effort, Barnes was named the winner of the CCIW's "Bob Reade Coach of the Year" award. The 2006 campaign saw the Vikings go 7-3 overall and win the CCIW title for the 21st in in school history. Offensive guard Jon Verhelst was named to the NCAA Division III All-America team.

In 2007, the Vikings finished 5-5 overall and 3-4 in the CCIW and led the league in both rushing offense and total defense. Jake Parke and Blaine Westemeyer were first team All-CCIW selections and Jon Verhelst was chosen to play in the Aztec Bowl. The 2008 season saw Augustana go away from the tradition laden wing-T offense to a spread attack and the team never missed a beat. The Vikings were 7-3 overall and 5-2 in the CCIW, good for second in the conference.

None of the success that he has had at Augustana comes as any surprise, especially given his background leading up to being named the Vikings head coach.

At Wooster, Barnes took over a Fighting Scott program that had been 1-9 in 1994. In the following two seasons, he led the team to records of 5-5 and 7-3. In 1997, he pushed the Scots to a 9-1 mark - their best in 74 years - and a share of the North Coast Athletic Conference title. During his last two seasons, Barnes guided his team to identical 8-2 records. During his tenure at Wooster, he compiled a glossy record of 37-13.

A graduate of Willowbrook High School in Villa Park, Illinois, Barnes enjoyed a tremendous career at Augustana. He was a three-year starter at defensive back and served as

team captain as a senior in 1980. In addition, he earned all-conference honors as a senior. The Vikings won the final four games of his senior year, starting a regular season unbeaten streak of 70 games that continued through the 1988 campaign. In the spring of 1981, he was the winner of the Knut Erickson Award, which is given to the four-year athlete with the highest grade point average. After graduating from Augustana with high honors, he went to law school at the University of Illinois, earning his Juris Doctor degree in May of 1985. After serving as an attorney for the law firm of Peterson, Ross, Schloerb & Seidel in Chicago for a year, Barnes decided to return to football, this time as a coach.

It was his Augustana ties that brought him back into football. Mike Hollway, his former defensive coordinator when he played for the Vikings, was the head coach at Marietta College in Marietta, Ohio and Barnes signed on as an assistant coach. He helped lead Marietta to its first winning season in 21 years and then immediately left when Hollway took the job at Ohio Wesleyan. After a nine-year stint at Ohio Wesleyan where he served as defensive coordinator from 1987-91 and assistant head coach from 1992-95, Barnes took over at the College of Wooster.

As a head coach he compiled the best winning percentage in the history of the school and was the first to post three consecutive eight-victory seasons. When the Scots won the NCAC title in 1997 it was the first conference championship since 1959. In his five years his teams established over 40 team and individual records.

#### **BARNES' RECORD AS HEAD COACH**

|              | OVERALL CONFERENCE |    |      |        |        |                 |                 |
|--------------|--------------------|----|------|--------|--------|-----------------|-----------------|
| YEAR         | W                  | L  | .PCT | W      | L      | .PCT            | SCHOOL          |
|              |                    |    |      | North  | Coast  | Conference      |                 |
| 1995         | 5                  | 5  | .500 | 5      | 3      | .625            | Wooster         |
| 1996         | 7                  | 3  | .700 | 6      | 2      | .750            | Wooster         |
| 1997         | 9                  | 1  | .900 | 7      | 1      | .875            | Wooster         |
| 1998         | 8                  | 2  | .800 | 6      | 2      | .750            | Wooster         |
| 1999         | 8                  | 2  | .800 | 5      | 2      | .714            | Wooster         |
| Wooster Tota | als                |    |      |        |        |                 |                 |
|              | 37                 | 13 | .740 | 29     | 10     | .744            |                 |
|              |                    |    |      | Colleg | e Conf | erence of Illin | ois & Wisconsin |
| 2000         | 7                  | 3  | .700 | 4      | 3      | .571            | Augustana       |
| 2001         | 10                 | 2  | .833 | 6      | 1      | .857            | Augustana       |
| 2002         | 7                  | 2  | .777 | 6      | 1      | .857            | Augustana       |
| 2003         | 7                  | 3  | .700 | 6      | 1      | .857            | Augustana       |
| 2004         | 7                  | 3  | .700 | 5      | 2      | .714            | Augustana       |
| 2005         | 10                 | 2  | .833 | 7      | 0      | 1.000           | Augustana       |
| 2006         | 7                  | 3  | .700 | 6      | 1      | .857            | Augustana       |
| 2007         | 5                  | 5  | .500 | 3      | 4      | .429            | Augustana       |
| 2008         | 7                  | 3  | .700 | 5      | 2      | .714            | Augustana       |
| Augustana T  | otals              |    |      |        |        |                 |                 |
|              | 67                 | 26 | .720 | 48     | 15     | .762            |                 |
| CAREER       | 104                | 39 | .727 | 77     | 25     | .755            |                 |
|              |                    |    |      |        |        |                 |                 |

**JIM BARNES BY THE NUMBERS:** Here is a closer look at Jim Barnes' record at Augustana College.

|        | OVĚR | ALL |      | •  | CCIW |       |       |       |      |      |      |       |
|--------|------|-----|------|----|------|-------|-------|-------|------|------|------|-------|
| YR     | W    | L   | .PCT | W  | L    | .PCT  | PLACE | SEP   | OCT  | NOV  | Н    | Α     |
| 2000   | 7    | 3   | .700 | 4  | 3    | .571  | 4th   | 4-0   | 2-2  | 1-1  | 3-2  | 4-1   |
| 2001 # | 10   | 2   | .833 | 6  | 1    | .857  | 1st   | 4-0   | 4-0  | 2-2  | 6-0  | 4-2   |
| 2002%  | 7    | 2   | .777 | 6  | 1    | .857  | 2nd   | 1-1   | 4-0  | 2-1  | 4-0  | 3-2   |
| 2003   | 7    | 3   | .700 | 6  | 1    | .857  | 2nd   | 1-2   | 4-0  | 2-1  | 4-2  | 3-1   |
| 2004   | 7    | 3   | .700 | 5  | 2    | .714  | 3rd   | 2-1   | 5-0  | 0-2  | 3-1  | 4-2   |
| 2005#  | 10   | 2   | .833 | 7  | 0    | 1.000 | 1st   | 2-1   | 5-0  | 3-1  | 6-1  | 4-1   |
| 2006   | 7    | 3   | .700 | 6  | 1    | .857  | 1st   | 2-2   | 3-1  | 2-0  | 4-1  | 3-2   |
| 2007   | 5    | 5   | .500 | 3  | 4    | .429  | 5th   | 2-2   | 1-3  | 2-0  | 4-1  | 1-4   |
| 2008   | 7    | 3   | .700 | 5  | 2    | .714  | 2nd   | 2-1   | 3-1  | 2-1  | 4-1  | 3-2   |
| CAREER | 67   | 26  | .720 | 48 | 15   | .762  |       | 20-10 | 31-7 | 16-9 | 36-9 | 29-17 |

% - In the 2002 season the Vikings were leading Wisconsin-Platteville 21-14 in the third quarter when the game was cancelled due to lightning. # - In 2001 the Vikings were 1-1 in the NCAA playoffs and in 2005 they again went 1-1 in the NCAA playoffs.

#### BARNES AGAINST THE OPPOSITION

| DARRIED AGAINST THE OTT OSTITOR |   |   |   |                     |                    |  |  |  |  |  |  |  |
|---------------------------------|---|---|---|---------------------|--------------------|--|--|--|--|--|--|--|
| TEAM                            | G | W | L | FIRST MEETING       | LAST MEETING       |  |  |  |  |  |  |  |
| Baldwin-Wallace                 | 2 | 0 | 2 | 2006 – L (7-17)     | 2007 - L (8-24)    |  |  |  |  |  |  |  |
| Carthage                        | 9 | 8 | 1 | 2000 - W (23-14)    | 2008 - W (40-16)   |  |  |  |  |  |  |  |
| Catholic                        | 1 | 1 | 0 | 2005 - W (52-26)    |                    |  |  |  |  |  |  |  |
| Central of Iowa                 | 4 | 2 | 2 | 2002 - W (34-14)    | 2005 - L (24-25)   |  |  |  |  |  |  |  |
| Coe                             | 1 | 1 | 0 | 2008 - W (21-6)     |                    |  |  |  |  |  |  |  |
| Defiance                        | 1 | 1 | 0 | 2001 - W (54-14)    |                    |  |  |  |  |  |  |  |
| Elmhurst                        | 9 | 9 | 0 | 2000 - W (49-31)    | 2008 - W (42-6)    |  |  |  |  |  |  |  |
| Eureka                          | 2 | 2 | 0 | 2000 - W (40-6)     | 2001 - W (50-7)    |  |  |  |  |  |  |  |
| Greenville                      | 1 | 1 | 0 | 2008 - W (30-0)     |                    |  |  |  |  |  |  |  |
| Illinois Wesleyan               | 9 | 7 | 2 | 2000 - L (16-20)    | 2008 - W (21-13)   |  |  |  |  |  |  |  |
| Lakeland                        | 1 | 1 | 0 | 2005 - W (49-22)    |                    |  |  |  |  |  |  |  |
| Macmurray                       | 2 | 2 | 0 | 2006 - W (53-7)     | 2007 - W (65-0)    |  |  |  |  |  |  |  |
| Millikin                        | 9 | 8 | 1 | 2000 - L (21-42)    | 2008 - W (34-13)   |  |  |  |  |  |  |  |
| Mount Union                     | 2 | 0 | 2 | 2001 - L (7-32)     | 2005 - L (7-44)    |  |  |  |  |  |  |  |
| North Central                   | 9 | 5 | 4 | 2000 - W (31-8)     | 2008 - L (28-41)   |  |  |  |  |  |  |  |
| North Park                      | 9 | 9 | 0 | 2000 - W (36-14)    | 2008 - W (52-0)    |  |  |  |  |  |  |  |
| Upper Iowa                      | 1 | 1 | 0 | 2004 – W (29-28)    |                    |  |  |  |  |  |  |  |
| Wheaton                         | 9 | 2 | 7 | 2000 - L (30-37 20° | T)2008 - L (14-26) |  |  |  |  |  |  |  |
| UW- Lutheran                    | 2 | 2 | 0 | 2000 - W (64-3)     | 2001 - W (69-19)   |  |  |  |  |  |  |  |
| UW-Platteville                  | 8 | 5 | 3 | 2000 – W (32-3)     | 2008 – L (9-13)    |  |  |  |  |  |  |  |
| UW-Stevens Pt.                  | 2 | 0 | 2 | 2002 – L (17-20)    | 2003 – L (15-19)   |  |  |  |  |  |  |  |

#### THE AUGUSTANA STAFF



TOM SCHMULBACH (Offensive Line) A familiar face returned to the coaching ranks at Augustana College in the fall of 2002. Tom Schmulbach, gustana College in the fall of 2002. Tom Schmulbach, head coach of the Vikings from 1995-99, will be in his second year of working with the offensive line. During his five year run, Schmulbach's teams compiled a record of 34-13 overall and 26-9 in the CCIW. Augustana won conference titles in 1997 and 1999 and qualified for the NCAA Division III national playoffs in 1999. He was the CCIW "Coach of the Year" in 1997 and 1999. He coached nine NCAA Division III All-Americans and four Academic All-Americans. He All-Americans and four Academic All-Americans. He served as an assistant coach under Bob Reade from 1982 through 1994. He left coaching following the

1999 season for health reasons but he is back and will

handle the offensive line.

A native of Belleville, Illinois where he graduated from Belleville Township High School in 1965, Schmulbach was a two way standout at offensive end and defensive end for the Maroons. He was a four year letterwinner at Western Illinois as a defensive end and graduated with a degree in physical education in 1969. He went to work at J.D. Darnall High School in Geneseo and joined Reade's staff there in 1971

Schmulbach worked his way up through the ranks, starting as a freshman assistant, eventually serving as varsity assistant for the Maple Leafs during three straight Illinois Class 3A championship years from 1976-78. Following that 1978 season he left Geneseo to become head coach at Rockridge High School in Taylor Ridge, Illinois. He was there three years, guiding the Rockets to the 1980 Class 3A playoffs before coming to Augustana during the summer of 1982.



JEFF LINDMARK (Offensive Coordinator/Quarterbacks) From ball boy to player to coach, Jeff Lindmark has seen the Augustana program from a variety of angles. When his father worked the chain gang during his boyhood years, Jeff served as a ball boy for the Vikings. After graduating from Pleasant Valley High School in 1988 where he was a multi-sport standout, he played football and baseball at Augustana. During his senior year of 1991 he played an instrumental role in the Vikings 8-1 season that resulted in a CCIW championship.

He joined the staff in a full-time capacity in 2005 and is the offensive coordinator after serving as a

part-time coach in charge of offensive ends. He spent five years as a teacher for at-risk students at Pleasant Valley High School in Bettendorf, Iowa. He was an assistant baseball coach at Pleasant Valley from 2001 through the 2005 season.

He taught physical education and sociology at Sherrard High School in Sherrard, Illinois from 1994 until 2000. Lindmark was the head football coach at Sherrard from 1995 through 1998. He was the head baseball coach at the school from 1994-00.

After graduating from Augustana in February of 1993 with a degree in secondary/physical education he taught in the Riverdale (Illinois) school system and was an assistant football coach in the fall of 1993



ROB CUSHMAN (Defensive Coordinator/Linebackers) Rob Cushman will be in his second year as Augustana's defensive coordinator in 2008. Cushman comes to the Vikings from Ithaca College in Ithaca, New York, where he served as defensive backfield coach and special teams coordinator. A graduate of the University of Puget Sound in Tacoma, Washington, Cushman brings to Augustana extensive experience at several levels during a 29 year-coaching career.

In his one season at Ithaca, Cushman helped the Bombers to an 8-3 record and a berth in the 2007 NCAA Division III playoffs. Prior to Ithaca, he spent five years as head coach at Feather River College in Quincy, California, where he had the responsibility of building the small community college's program from scratch starting in 2002. His first team there went an impressive 6-5 and his teams finished over .500 and advanced to a bowl game in each of his five seasons. His best season was 2003 when the Golden Fagles went 9-2 and won the Tri-Counties Bank Holiday. 2003 when the Golden Eagles went 9-2 and won the Tri-Counties Bank Holiday Bowl. Cushman's overall record at Feather River was 34-21, a winning percentage of .618.

Prior to his stint at Feather River, Cushman coached for 15 years at Eastern Oregon University in LaGrande, Oregon. He served as the Mountaineers defensive coordinator from 1987-1996, before becoming the head coach, a position he held for five years. His best season there was 1998 when the Mountaineers

went 6-4, the school's best record in 18 years, and finished the year ranked 25th in the final NAIA national poll. He was also the Mountaineers head baseball coach during his first ten years at the school.

Cushman has also held head coaching positions at St. Helena High School in St. Helena, California and Marysville High School in Marysville, California, as well as stints as an assistant at Butte Community College in Oroville, California, where he was their defensive coordinator, and Cal State-Chico, where he coached defensive backs as a graduate assistant.

Rob is a graduate of Hood River Valley High School in Hood River, Oregon. He moved on to the University of Puget Sound, where he was a four-year letter winner and two-year starter for the Loggers, who went 9-2 during his senior year and were ranked 9th in Division II. He received his Master's from Cal State-Chico.



JIM SANDERS (Running Backs)
A longtime fixture in the Quad City community, Jim
Sanders will begin his third year on the Augustana
staff in 2009. He will work with the running backs.
A member of three Halls of Fame (Illinois Football A member of three Halls of Fame (Illinois Football Coaches Association, United Township High School and Greater Peoria Area), Sanders compiled a 169-65-2 record with 10 conference champions and one undefeated team during his coaching career. He was the head coach at Eureka, Kewanee and United Township High School in East Moline. A native of Urbana, Illinois, he has his backlar's dogree in physical education from he has his bachelor's degree in physical education from the University of Illinois and a master's degree from Illinois State. Jim and his wife Joanne currently reside in East Moline and have five children and 11 grand-



KYLE READE (Defensive Backs)
This name is familiar to any one associated with Augustana football as Kyle Reade joined the Augustana staff on a full-time basis in the summer of 2007. His father Bob was a legendary fixture as the Vikings' head coach from 1979-94, winning four straight NCAA Division III national championships in the mid-1980's. Kyle played quarterback at Geneseo High School and was the Quad City Area's "Player of the Year" as a senior. He played and coached at Augustana during his undergraduate days and came back to his alma mater after coaching at Ohio Northern University. He graduated from Augustana with a degree in political science and history in 2005 and received his master's degree in sports administration from Bowling Green University in July of 2007.



DICK BLAIR (Tight Ends)
A 1975 Augustana graduate, Dick Blair will be in his eighth year as an assistant coach at his alma mater.
A native of Savanna, Illinois, his coaching career spans 28 years, starting in Newton, Iowa in 1975. For 10 years (1989 to 1999) he was the head coach at Riverdale High School in Port Byron, Illinois. He was a volunteer coach at St. Ambrose during the 2000 season before joining the Augustana staff in 2001 as the linebacker coach. He has since moved to the defensive linebacker coach. He has since moved to the defensive backfield and this year will be working with the tight ends. He was a three year letterwinner for the Vikings from 1972-74.



MIKE BREWERS (Offensive Line)

After spending 30 years on the staff of United Township High School in East Moline, Illinois, Mike Brewers joined the Augustana staff in 2004. Brewers retired after serving as the principal at United Township for two years. Prior to that he was an associate principal and before that was a teacher. He coached offensive and defensive lines and was the Panthers defensive coordinator. During his coaching tenure, United Township made 12 IHSA playoff appearances. He graduated from Western Illinois in 1970 with a degree in physical education. He has a master's degree in Educational Administration and has an education specialist degree in Educational Administration. A native of East Moline,

he was an all-conference player both in high school at Rock Island Alleman and in college. He played at Western Illinois with current Augustana assistant coach Tom Schmulbach.



CAM TORRES (Kickers/Punters) Cam Torres, whose father Luis was the Augustana equipment manager from 1985 until his retirement in 2000, will be in his fiffth season as a part-time assistant coach at his alma mater. Torres will coach the kickers and punters. He graduated from Augustana in 1991 with degrees in political science and Spanish. He was a four year letter winner in soccer from 1987-90 and he captained the 1990 Vikings team. He served as the head boys and girls soccer coach at Rock Island High School in 2001 and 2002 and coached the kickers on the football team for the Rocks from 2001-03. He is currently employed by Illinois Healthcare and Family Services as an official in the Department of Child Support Enforcement.



AARON CALL (Linebackers)
A native of Wilton, Iowa, Call began coaching the defensive line for the Vikings after using up his final year of eligibility in 2005. He was a first team all conference performer at defensive end in 2005 and helped lead Augustana to the CCIW title and into the NCAA Division III playoffs.



MARK READE (Recruiting Coordinator) Mark Reade returned to his alma mater in March of 2008 to take on the role of recruiting coordinator. The son of legendary Augustana head coach Bob Reade, Mark brings a plethora of experience to the position. He held coaching positions on the football staffs of Rice, Clemson, Concordia and Eastern Illinois as well as a two year stint at LaSalle-Peru High School. He served as the head men and women's head track & field coach at Concordia for two years. He also spent time in the private sector, working for Country Insur-ance and The Home Depot. A Phi Beta Kappa student at Augustana who graduated Magna Cum Laude with degrees in business, finance and economics in 1993, Reade has also done graduate work at Clemson, East-ern Illinois and Rice. He was a two sport standout in track & field and football

with the Vikings, serving as team captain of the 1993 track team and qualifying for the national meet in the 400 hurdles.



TIM PODULKA, (Wide Receivers) of 2008, Tim Podulka will join the Augustana coaching staff for his first season in 2009. He was the Vikings' Most Valuable Offensive Player in 2008 after he threw for 1,570 yards and rushed for 529 from his quarterback position. He accounted for 18 touchdowns (six rushing and 12 passing). He earned second team allconference honors at quarterback and he ranks sixth on Augustana's career passing list with 1,962 yards. A native of Elk Grove Village, Illinois and a graduate of Elk Grove High School, Podulka is on schedule to graduate in November with degrees in history and secondary education.



JAKE SNIDER, (Defensive Line) Jake Snider was a stalwart in the defensive line during his last two years and he now returns to help coach that same position. He was a second team allconference performer in 2008 when he tied for the team lead in tackles for loss with 6.5 and was second in sacks with three. A native of Troy, Illinois and a graduate of Triad High School, Snider graduated with degrees in math and secondary education.



# Vikings look to challenge once again after successful season of transitioning into new schemes; Will build on 30 straight years without a losing season

After making a successful transition to new schemes on both offense and defense in 2008, excitement and optimism is once again running high in the Augustana camp heading into the 2009 season. Veteran head coach Jim Barnes, who has a record of 67-26 (.720) at his alma mater, heads into his 10th season. The Vikings were 7-3 overall last year and went 5-2 in the College Conference of Illinois & Wisconsin, which was good for second place in the league standings.

Augustana has gone 30 years without a losing season and during that time frame the Vikings have been a fixture at the top of both the CCIW and NCAA Division III. Barnes is justifiably optimistic that the current season will once again see his team contending for top honors.

"We are very excited about what we have accomplished here at Augustana and what the future holds for this program," said Barnes. "We can't wait to build on what we did last year. We think we took a strong step forward as we changed some of our schemes around and our players all bought into what we were doing."

The most obvious of the change came on offense where Barnes installed a spread offense. Augustana had become synonomous with the wing-T and with a "grind-it-out" approach to moving the football. Quarterback Tim Podulka, who is now a member of the Vikings coaching staff, threw for 1,570 yards last year, the second most in school history, and the Augustana attack was more varied and diverse than it had been since the mid-1970's.

"We had to learn to walk before we could learn to run," said Barnes, who masterminded the change and actually tinkered with it the year before (2007). "Our kids took the change well and that is the reason we were successful."

Not that the Vikings abandoned the run completely as they led the CCIW in rushing with an average of 204.6 yards per game. However, they also averaged 165.7 yards passing and scored 29.1 points per game. Augustana averaged 38.5 points in its last four games of the 2008 campaign.

Podulka has graduated so the first order of business will be to settle on a quarterback and Barnes is looking at the luxury of having several outstanding candidates. Junior Steve McGough (Moline HS, Moline, Ill.) was the backup last year and he completed nine of 11 passes for 71 yards. He also ran for 125 yards on just 19 attempts. Sophomores David Venegoni (Carmel HS, Gurnee, Ill.) and David Lee (Springfield HS, Springfield, Ill.) will be in the mix as well. Junior Kyle Hundman (Bloomington Central Catholic HS, Bloomington, Ill.) caught three passes as a wide receiver and returned four kickoffs for 68 yards. He was named the team's Most Valuable Offensive Newcomer and because of his athletic ability he could be given a look at the quarterback position.

The runningback position was the one spot that was affected the most by the switch to the spread offense because under the old system the Vikings used three and now they line up with a single back. Josh Galliart performed well in that role last year and his durability will certainly be missed. Galliart rushed for 450 yards on 121 carries and scored three touchdowns. Junior Robert Wood (Rockford Boylan HS, Loves Park, Ill.) emerged as an explosive player late in the season and he gained 281 yards on 28 attempts with one touchdown. He could enjoy a fine season if he stays healthy. Senior Andy Klink (McHenry East HS, McHenry, Ill.) suffered from injuries last year but he will be in the hunt for playing time. Senior Parker Cleveland (Providence Catholic HS, Mokena, Ill.) sat out last year but he is back for his final year of eligibility. There also could an opportunity for some younger players to contribute here as well.

Seniors Jake Parke (St. Joseph-Ogden HS, St. Joseph, Ill.) and Henry Deters (Tolono-Unity HS, Tolono, Ill.) were both starters in the slot-back positions last year. Parke was a first team all-conference performer and was a second team academic all-district selection. He was the third leading rusher with 345 yards on 62 carries and scored a team high 10 touchdowns. He also caught a team-high 46 passes for 413 yards with two scores. His 46 catches put him in second place on Augustana's single season list for receptions. Junior Corbet Ball (Buffalo Grove HS, Arlington Heights, Ill.) and sophomore Jordan Peart (Marian Central Catholic HS, Bull Valley, Ill.) are also contending at slotback.

Senior Matt Downing (Morton HS, Morton, III.) caught 28 passes for 330 yards in 2008 and he leads the receiving corps. Sophomores Zach McCullough (St. Charles North HS, St. Charles, III.), Jason Wagner (Burlington Central HS, Elgin, III.) and Eric Brunner (Glenbrook North HS, Northbrook, III.) will all be looking for playing time.

Strong offensive line play has long been a staple on Augustana teams for the past three decades and the outlook is bright for 2009. Senior Blaine Westemeyer (Blue Valley Northwest HS, Overland Park, Kansas) is the leader of this bunch from his tackle position. He was a first team academic all-American pick last year and was named to the American Football Coaches Association all-American team as well. Senior David Brickner (Rock Island Alleman HS, Rock Island, Ill.) and junior Mark Constantine (Waubonsie Valley HS, Naperville, Ill.) were starters at guard and junior Drew Hansen (Downers Grove South HS, Downers Grove, Ill.) bookended Westemeyer in the other tackle slot. The only open spot heading into the year is at center. Junior Tim Day (Wheaton Warrenville South HS, Wheaton, Ill.) could claim the center position. Senior Michael Cochran (Hinsdale Central HS, Oak Brook, Ill.) and juniors Kelly Clennon (Joliet Catholic HS, Naperville, Ill.), Brock Alekna (Rockford Guilford HS, Rockford, Ill.) and Kevin Allibone (Stevenson HS, Mundelein, Ill.) provide tremendous depth.

While most of the focus on the change last year centered on the offense, there were some major differences on defense as well. Rob Cushman took over as the defensive coordinator and his unit led the CCIW in scoring defense at 16.4 points per game in league play.

"We can't say enough about the job that Coach Cushman did last year in taking over the offense," said Barnes. "He prepared our team well and our kids bought into what he wanted them to do."

The defense allowed just 92.9 yards per game rushing and once again that will be a focus. Losses in the interior line will have to be dealt with as all three 2008 starters are gone.

Junior Adam Bohland (Orion HS, Orion, III.) moves over to the defensive side after spending a year on the offensive line. He will be heavily counted on. Senior Jeff Daisy (Thornton Fractional South HS, Lansing, III.), junior Zach Spoor (Crystal Lake South HS, Crystal Lake, III.) and sophomore Alfonso Herrera (Waubonsie Valley HS, Naperville, III.) will be contending for time in the middle. Junior Curt Perschnick (Dwight HS, Dwight, III.) and sophomores Pete Schimek (Benet Academy, Naperville, III.) and Matt Franzen (Niles Notre Dame HS, Chicago, III.) will fight for end positions.

At linebacker senior Eric Meyer (Harlem HS, Machesney Park, III.) led the team in tackles last year with 79 (54 solo and 25 assists). He was a second team academic all-district performer. Senior Preston Jones (Bureau Valley HS, Sheffield, III.) was the team's defensive MVP two years ago and he returns for a fifth year of eligibility. Junior John Mago (Cary-Grove HS, Cary, III.) was the fourth leading tackler last year with 45 total tackles (36 solo and nine assists). Those three will form the nucleus of the inside linebacking corps. Also set for inside duty will be senior Brandan McAtee (Homewood-Flossmoor HS, Channahon, III.) and juniors Brandon Holl (Batavia HS, Batavia, III.) and Cody Wickenhauser (Tri-Valley HS, Downs, III.). On the outside, senior Aaron Setchell (Amboy HS, Amboy, III.) returns after a fine junior year. He had 20 solo tackles and 14 assists in 2008. Senior Andrew Rosset (Maine West HS, Des Plaines, III.) was the special teams MVP a year ago and will be looking for playing time along with junior Jeremy Smith (Sherrard HS, Milan, III.).

The secondary has some losses to overcome as senior Andrew Schweitzer (Wheaton North HS, Wheaton, Ill.) is the lone returning starter. Schweitzer was fifth on the team in tackles last year with 37. He will be at one cornerback position. The other cornerback position is up for grabs with four sophomores: Danny Hess (Naperville North HS, Naperville, Ill.), Mack Gray (Simeon Career Academy, Chicago, Ill.), Matt Glawe (Wheaton Warrenville South HS, Winfield, Ill.) and Aaron Kwasigroch (Carmel HS, Wauconda, Ill.) currently in the hunt. Juniors Alex Schroeder (Batavia HS, Batavia, Ill.) and James Wood (St. Charles North HS, St. Charles, Ill.) and sophomore Ben Hall (University HS, Normal, Ill.) will be fighting for the safety spot.

Barnes would like to see more production from his special teams play. Senior kicker Ryan Gibbons (**Peoria Richwoods HS, Peoria, Ill.**) had a fine year in 2007 but struggled with injuries last year. If he can return to his form of 2007 that will ease a lot of the worries. Klink was a second team academic all-district pick at punter the last two seasons.

"There is no question we have some people to replace," said Barnes. "But we had a great off-season and the young men in our program are ready to carry on the tradition that is Augustana football.



#### BROCK ALEKNA, Offensive Line, 6-2, 265, Junior, Rockford, Ill. (Rockford Guilford)

2008: Earned his first varsity letter as a backup in the offensive line...Academic all-conference...HIGH SCHOOL: Two year letterwinner in football where he helped Guilford to a combined record of 13-5 in 2005 and 2006...Was voted team's Most Improved Player as a junior in 2005...Lettered three times in track & field and once in wrestling...Was team captain in track & field as a senior...National Honors Society Student and winner of the Rotary Award...High School Coach: Mel Gilfillian...Augustana major is advertising.



#### KEVIN ALLIBONE, Offensive Line, 6-2, 255, Junior, Mundelein, Ill. (Stevenson)

2008: Varsity letter winner as a sophomore...HIGH SCHOOL: Two year letterwinner in both football and wrestling at Stevenson High School...Was the winner of the "Coaches Award" two years in a row in wrestling and won the "Leadership Award" as a senior...High School Coach: Bill Mitz...Augustana major is pre-medi-



#### ADAM BOHLAND, Defensive Line, 6-2, 295, Junior, Orion, Ill. (Orion)

2008: Moved over to the offensive line after playing on defense as a freshman...Saw regular playing time but will switch back over to defense in 2009...HIGH SCHOOL: Earned a total of 11 varsity letters at Orion High School – four each in football and track & field and three in wrestling...Two time all-conference and all-area performer in football...all-Western Illinois performer...honorable mention all-state...Handled all the placekicking responsibilities for the Chargers...In wrestling he was a two time state qualifier. Team cap-

tain and team MVP as a senior...Named to all-conference and all-area team two years in a row...High School Coach: Jason VanHoutte...Augustana majors are psychology and sociology.



#### DAVID BRICKNER, Offensive Line, 6-2, 290, Senior, Rock Island, Ill. (Alleman)

2008: Cracked the starting lineup and was instrumental in helping the Vikings lead the CCIW in rushing... Played tackle and guard...2007: Earned his first varsity letter as a reserve offensive tackle...Played both tackle spots...Should be in the mix for a starting spot...HIGH SCHOOL: Team Captain...First team all-conference... First team all-metro...Also lettered in basketball and baseball...High School Coach: Dave DeJaegher...Augustana major is business administration.



#### PARKER CLEVELAND, Running Back, 5-7, 195, Senior, Mokena, Ill. (Providence Catholic)

2008: Missed the season due to injury...2007: Earned his first letter as a reserve running back...Rushed for 59 yards (7.4 yards a carry) and one touchdown...Returned one kickoff for 27 yards...2006: Rushed three times for 19 yards...HIGH SCHOOL: Rushed for 1,195 yards and 22 touchdowns for undefeated state champions...High School Coach: Matt Senffner...Augustana major is Speech Communication.

KICKOFF RETURNS RUSHING YEAR ATT YDS AVG TD NO YDS AVG TD 2006 3 19 6.3 0

2007 8 59 7.4 1 27.0 0 CAREER 11 78 7.1 1 27 27.0 0 1



#### KELLY CLENNON, Offensive Line, 6-2, 260, Junior, Naperville, Ill. (Joliet Catholic)

2008: Lettered for first time as backup on offensive line...HIGH SCHOOL: Team captain at Joliet Catholic Academy where he earned three varsity letters for the Hilltoppers...Member of Mu Alpha Theta math honors society...High School Coach: Dan Sharp...Augustana major is biology.



#### MICHAEL COCHRAN, Offensive Line, 6-2, 285, Senior, Oak Brook, Ill. (Hinsdale Cen-

2008: Won his first varsity letter as a junior in a backup roll...HIGH SCHOOL: Earned two varsity letters in football and one in wrestling...High School Coach: Tony Lombardi...Augustana major is accounting.



#### MARK CONSTANTINE, Offensive Line, 6-0, 275, Junior, Naperville, Ill. (Waubonsie Vallev)

2008: Started on the offensive line at guard and will be a big factor in 2009...Academic all-conference...2007: Lettered as a freshman as a reserve on the offensive line...Potential starter at guard in 2008...HIGH SCHOOL: All-conference in the Upstate Eight...All-city, all-area and honorable mention all-state selection...Academic all-conference and all-state...Also lettered in track & field...High

School Coach: Paul Murphy...Augustana major is business management.



#### KEVIN DAY, Linebacker, 6-2, 215, Senior, Chillicothe, Ill. (Peoria Notre Dame)

2008: Earned first varsity letter as backup linebacker...Recorded five total tackles with three solos and two assists...HIGH SCHOOL: Earned three varsity letters at Peoria Notre Dame...As a senior in 2005 he was first team all-conference and all-area and was voted the team's MVP...He gained 502 yards with nine rushing touchdowns as a running back...Recorded 96 total tackles at linebacker...High School Coach: Tom Atwell...Augustana major is political science.



#### **DEFENSE**

YEAR UT AT TOT SACKS TFL FF PD INT 2008 0 0 3 2 5 CAREER 3 2 5 n n n n



#### TIM DAY, Offensive Line, 6-2, 230, Junior, Wheaton, Ill. (Wheaton-Warrenville South)

2008: Lettered as a backup in the offensive line and could be the top candidate for the open center's position heading into 2009...HIGH SCHOOL: Lettered in football, wrestling and track & field at Wheaton Warrenville South...He earned second team all-conference honors as an offensive lineman during his senior season...Was academic all-conference in all three sports...High School Coach: Ron Muhitch.



#### JEFF DAISY, Defensive Line, 5-9, 245, Senior, Lansing, Ill. (Thornton Fractional South)

2008: Won his first varsity letter as backup on the defensive line...Had two assisted tackles...HIGH SCHOOL: Played fullback and defensive tackle at TF South...Led team in scoring as a senior with nine touchdowns...Gained over 600 yards rushing as a senior and had 47 tackles on defense with 7 1/2 sacks...All-conference and all-area performer...Lettered in wrestling where he was a three time regional champion...High School Coach: Tom Padjen...Augustana major is international business.

| YEAR   |   | UT | ΑT | TO | T SA | CKS | TFL | . FF | PD | INT |
|--------|---|----|----|----|------|-----|-----|------|----|-----|
| 2008   | 0 | 2  | 2  | 0  |      | 0   | 0   | 0    | 0  |     |
| CARFFR |   | Λ  | 2  | 2  | Λ    |     | Ω   | Ω    | Λ  | Ω   |



#### HENRY DETERS, Running Back, 6-0, 200, Senior, Tolono, Ill. (Tolono-Unity)

2008: moved over to the slot position in the spread offense...Very versatile performer who rushed for 201 vards on 33 carries while catching 19 passes for 147 yards...Scored a total of five touchdowns...2007: Ran for 97 yards and a 4.4 average in a reserve role...Caught four passes for a 25.3 yard average and two touchdowns...Caught three passes for 63 yards and a touchdown in season finale versus Millikin...Could move to a slot receiver spot in 2008...2006: Carried the ball six times for a

net of nine yards with a long run of five yards...HIGH SCHOOL: Lettered in four sports (football, basketball, baseball and track & field)...All-state performer in football in 2005 and Champaign News Gazette "Player of the Year"...Gained 2,985 yards rushing with 36 touchdowns as a senior...Set Illinois high school career rushing record with 7,365 yards...Team MVP in football in 2004 and 2005...Team MVP in baseball in 2005 and 2006... Played in Shrine game...High School Coach: Scott Hamilton...Augustana major is biology.

| RUSHING |     |     |     |    | RECEIVING |     |      | KICKOFF RETURNS |    |     |        |
|---------|-----|-----|-----|----|-----------|-----|------|-----------------|----|-----|--------|
| YEAR    | ATT | YDS | AVG | TD | NO        | YDS | AVG  | TD              | NO | YDS | AVG TD |
| 2006    | 6   | 9   | 1.5 | 0  |           |     |      |                 |    |     |        |
| 2007    | 22  | 97  | 4.4 | 0  | 4         | 101 | 25.3 | 2               | 4  | 46  | 11.5 0 |
| 2008    | 33  | 201 | 6.1 | 3  | 19        | 147 | 7.7  | 2               | 4  | 42  | 10.5 0 |
| CAREER  | 55  | 307 | 5.6 | 3  | 23        | 248 | 10.8 | 4               | 8  | 88  | 11.00  |



#### MATT DOWNING, Split End, 6-4, 200, Senior, Morton, Ill. (Morton)

2008: Third leading receiver on the team with 28 catches for 330 yards, which was an average of 11.8 yards per catch...2007: Earned his first letter as a back up at split end...Caught four passes for 37 yards...HIGH SCHOOL: 42 receptions for 774 yards and eight touchdowns as a senior... Second team all-conference in the Mid-Illini...All-area selection...Also second team all-conference in basketball...High School Coach: Hal Chiodo...Augustana major is business administration.

#### **RECEIVING**

| YEAR   | NO | YDS | AVG  | T |
|--------|----|-----|------|---|
| 2007   | 4  | 37  | 9.2  | 0 |
| 2008   | 28 | 330 | 11.8 | 0 |
| CARFFR | 32 | 367 | 11 5 | n |



#### RYAN GIBBONS, Kicker, 6-1, 190, Senior, Peoria, Ill. (Richwoods)

2008: Slowed by an injury...Kicked one field goal and six extra points...2007: Earned the starting placekicking job after transferring from Central Missouri State...Finished second on the team in scoring with 57 points...Converted 33 of 35 extra points and eight of 14 field goals with a long of 47 yards...HIGH SCHOOL: Mid State 6 all-conference...High School Coach: Doug Simper...Augustana major is commu-

|        | PAT | PAT |      |      |     |    |    |      |
|--------|-----|-----|------|------|-----|----|----|------|
| YEAR   | Μ   | Α   | PCT  | LONG | BLK | M  | Α  | PCT  |
| 2007   | 8   | 14  | .571 | 47   | 1   | 33 | 35 | .943 |
| 2008   | 1   | 2   | .500 | 20   | 0   | 6  | 7  | .857 |
| CAREER | 9   | 16  | .563 | 47   | 1   | 39 | 42 | .929 |



#### MACK GRAY, Defensive Back, 5-8, 175, Sophomore, Chicago, Ill. (Simeon Academy)

2008: Lettered as a freshman while playing on special teams and as a backup in the secondary...Recorded 10 solo tackles with one tackle for loss...HIGH SCHOOL: Lettered in both football and track & field...National Honors Society student...High School Coach: Jessie Chick...Augustana major is General Studies.

| 7    | 4   | 9 1 |
|------|-----|-----|
| 1    | 3   |     |
| 4    | Y   |     |
| ATTE | 图图象 | AWA |

**DEFENSE** 

#### UT AT TOT SACKS TFL FF PD INT 10 0 10 0 1 0 0

2008 0 CAREER 10 0 10 0 1 0 0 0



YEAR

#### BEN HALL, Defensive Back, 6-0, 185, Sophomore, Normal, Ill. (University)

2008: Voted Most Valuable Freshman Defensive Player...Finished the season with 28 total tackles (19 solo and nine assists...Had three pass deflections...HIGH SCHOOL: Lettered three times in football and twice in track & field...Was a first team all-conference and all-area selection at safety...Had 542 receiving yards...High School Coach: Kurt Olson...Augustana major is General Studies.

|        |     |      | _   |       |     |    |    |     |
|--------|-----|------|-----|-------|-----|----|----|-----|
|        | DEF | ENSE | Ē   |       |     |    |    |     |
| YEAR   | UT  | ΑT   | TOT | SACKS | TFL | FF | PD | INT |
| 2008   | 19  | 9    | 28  | 0     | 0   | 0  | 3  | 0   |
| CARFER | 19  | q    | 28  | Ω     | Λ   | Λ  | 3  | Λ   |



#### ANDREW HANSEN, Offensive Line, 6-3, 260, Junior, Downers Grove, Ill. (Downers Grove South)

2008: Grabbed a starting position in the offensive line during the pre-season and kept it the entire season...Big part of the Vikings being able to lead the CCIW in rushing...2007: Lettered as a freshman reserve on the offensive line...Most Valuable Freshman on offense...Academic all-conference...Potential starter at guard in 2008...HIGH SCHOOL: Team captain and four-time football letter winner...West

Suburban Gold all-conference pick...All-area selection...Also lettered three times in track & field...Academic all-conference and all-state...High School Coach: John Belskis...Augustana major is biology.



# ALFONSO HERRERA, Defensive End, 6-1, 225, Sophomore, Naperville, Ill. (Waubonsie Valley)

2008: Won first varsity letter as backup at defensive end...Had two solo tackles with one quarterback sack and one tackle for loss...HIGH SCHOOL: Earned two varsity letters each in football and wrestling at Waubonsie Valley...All –conference two straight years in 2005 and 2006...Sectional qualifier in wrestling...High School Coach: Paul Murphy...Augustana major is Spanish and international business.

|  | NS |  |
|--|----|--|
|  |    |  |

| YEAR   | UT | ΑT | TO | Γ SACKS | TFL | . FF | PD | INT |
|--------|----|----|----|---------|-----|------|----|-----|
| 2008   | 2  | 0  | 2  | 1       | 1   | 0    | 0  | 0   |
| CAREER | 2  | 0  | 2  | 1       | 1   | 0    | 0  | 0   |



#### DANNY HESS, Defensive Back, 5-7, 170, Sophomore, Naperville, Ill. (Naperville North)

2008: Very versatile performer who saw action in the defensive backfield...Recorded five total tackles with four solos and one assist...One pass deflection...HIGH SCHOOL: Three letters in football and two in basketball...Team captain in football as a senior...All-conference and all-city performer in 2007...Had six interceptions and 83 tackles as a senior in the defensive backfield...Also caught 15 passes with one touchdown...High School Coach: Larry McKeon...Augustana major is business.

#### **DEFENSE**

| YEAR   | UT | ΑT | TOT | SACKS | TFL | . FF | PD | INT |
|--------|----|----|-----|-------|-----|------|----|-----|
| 2008   | 4  | 1  | 5   | 0     | 0   | 0    | 1  | 0   |
| CAREER | 4  | 1  | 5   | 0     | 0   | 0    | 1  | 0   |

## BRANDON HOLL, Linebacker, 6-1 235, Junior, North Aurora, Ill. (Batavia)



2008: Lettered for second year...Totaled eight tackles with two solos and six assists...Academic all-conference...2007: Earned his first varsity letter as a freshman as a reserve linebacker...Recorded five solo tackles...HIGH SCHOOL: Team captain and MVP for 6A state champs as a senior...Averaged 9.8 tackles a game and led the team with 46 receptions as a fullback...Also a team captain and two-time letter winner in basketball...High School Coach: Mike Gaspari...Augustana major is business.

#### **DEFENSE**

| YEAR   | UT | ΑT | TOT | SACKS | TFL | . FF | PD | INT |
|--------|----|----|-----|-------|-----|------|----|-----|
| 2007   | 5  | 0  | 0   | 0     | 0   | 0    | 0  | 0   |
| 2008   | 2  | 6  | 8   | 0     | 0   | 0    | 0  | 0   |
| CAREER | 7  | 6  | 13  | 0     | 0   | 0    | 0  | 0   |



#### KYLE HUNDMAN, Wide Receiver/Quarterback, 5-10, 180, Junior, Bloomington, Illinois (Bloomington Central Catholic)

2008: Was voted the team's Most Valuable First Year Offensive Player...Caught three passes for 38 yards...Returned four kicks for a total of 68 yards...Academic all-conference...HIGH SCHOOL: Lettered four times in football and basketball and once in track & field...During his senior year he was all-conference as both defensive back and quarter-back...All-area as a defensive back...As a junior he

was second team all-conference on both offense and defense...Academic all-conference...High School Coach: Bob Moews...Augustana major is General Studies.

|        | REC | EIVIN | IG     | KICKOFF RETURNS |     |        |  |
|--------|-----|-------|--------|-----------------|-----|--------|--|
| YEAR   | NO  | YDS   | AVG TD | NO              | YDS | AVG TD |  |
| 2008   | 3   | 38    | 12.7 0 | 4               | 68  | 17.0 0 |  |
| CAREER | 3   | 38    | 12.7 0 | 4               | 68  | 17.0 0 |  |



## PRESTON JONES, Linebacker, 6-0, 210, Senior, Sheffield, Ill. (Bureau Valley)

Selected team captain in 2009...2008: Saw action in all 10 games...Had 29 total tackles (18 solo and 11 assists)...Had three pass deflections and one fumble recovery...2007: Vikings' Defensive MVP...Second team All-CCIW... Third on the team with 54 tackles...Led team with 13 tackles for loss...Tied for team lead with five sacks...Recorded 12 tackles, including three sacks, at Wheaton...Had 10 tackles at Illinois Wesleyan and seven solo tackles versus North Central...2006: Had his sophomore season

cut short due to a shoulder injury...Recorded 22 total tackles (22 solo and seven assists) with four tackles for loss...2005: Came in as a fullback and switched to linebacker...Was second leading tackler among the freshmen with 22 (10 solo & 12 assists)...Had three tackles for losses totaling four yards...HIGH SCHOOL: Lettered 11 times in four sports (four in football, three in basketball, three in track & field and one in baseball)...Two time all-conference...First team all-state as a senior...Gained 975 yards and scored 17 touchdowns as a senior while playing fullback and totaled 112 tackles at linebacker...Was third team all-state in basketball and "Player of the Year" in the Big Rivers Conference...High School Coach: Jason Kirby... Augustana major is speech communications.

| YEAR UT AT TOT SACKS TFL | FF | PΠ | TAIT  |
|--------------------------|----|----|-------|
| 2005 40 42 22 2          |    | יו | TIN I |
| 2005 10 12 22 0 3        | 0  | 0  | 0     |
| 2006 15 7 22 0 4         | 0  | 0  | 0     |
| 2007 33 21 54 5 13       | 0  | 2  | 0     |
| 2008 18 11 29 0 1        | 0  | 3  | 0     |
| CAREER 76 51 127 5 21    | 0  | 5  | 0     |



DEEENICE

## ANDY KLINK, 6-0, 215, Senior, Fullback-Punter, McHenry, Ill. (McHenry East)

2008: Rushed the ball 14 times for 54 yards and scored two touchdowns...Punted 15 times for an average of 41.1 yards per kick...Second team academic all-district for second year in a row...Academic all-conference...2007: Earned his first varsity letter as the team's punter and valuable backup at fullback... Rushed for 244 yards, 5.5 yards per carry and one touchdown...Caught four passes for 79 yards...Completed 2 of 2 passes for 92 yards on fake punts...Averaged 34.3 yards per punt and 60.3 yards per kick-

off...Academic all-conference...Second team academic all-district...2006: Rushed three times for 13 yards...HIGH SCHOOL: Rushed for 1,201 yards, a 7.0 yard average and 18 touchdowns as a senior...Fox Valley all-conference...Northwest Herald all-area at running back and punter...Academic all-state...Also lettered in track & field and basketball...High School Coach: Chad Hetlet...Augustana major is international business and Spanish.

|        | RUS | HING |     |    | RECEIVING |     |        |
|--------|-----|------|-----|----|-----------|-----|--------|
| YEAR   | ATT | YDS  | AVG | TD | NO        | YDS | AVG TD |
| 2006   | 3   | 13   | 4.3 | 0  |           |     |        |
| 2007   | 44  | 244  | 5.5 | 1  | 4         | 79  | 19.8 0 |
| 2008   | 14  | 54   | 3.9 | 2  | 0         | 0   | 0.0 0  |
| CAREER | 58  | 311  | 5.3 | 3  | 4         | 79  | 19.80  |

|        | PUNTING |      |      |     |      |     |     | PASSING |     |    |  |
|--------|---------|------|------|-----|------|-----|-----|---------|-----|----|--|
| YEAR   | NO      | YDS  | AVG  | LNG | IN20 | ATT | CMP | INT     | YDS | TD |  |
| 2007   | 29      | 966  | 34.3 | 52  | 9    | 2   | 2   | 0       | 92  | 0  |  |
| 2008   | 15      | 617  | 41.1 | 52  | 6    | 1   | 0   | 1       | 0   | 0  |  |
| CAREER | 44      | 1583 | 35.9 | 52  | 15   | 3   | 2   | 1       | 92  | 0  |  |
|        |         |      |      |     |      |     |     |         |     |    |  |



## JOHN MAGO, Linebacker, 5-11, 200, Junior, Cary, Ill. (Cary-Grove)

2008: Fourth leading tackler for the Vikings with a total of 45 (36 solo and 9 assists)...Had three interceptions and four pass deflections...Two tackles for loss...Season long starter...Academic all-conference...2007: Lettered as a freshman reserve linebacker...Most Valuable Freshman on defense...Recorded three tackles (two solo, one assist) and had one interception...Academic all-conference...HIGH SCHOOL: Team captain and MVP on defense...90 tackles with 15 for loss and 4.5 sacks

as a senior...Fox Valley all-conference...All-area...Academic all-state...Also lettered in track & field... High School Coach: Bruce Kay...Augustana major is general studies.

| ח                  | FE | E١  | ICE |
|--------------------|----|-----|-----|
| $\boldsymbol{\nu}$ | ᄕ  | L۱۱ | ISE |

| YEAR   | UT | ΑT | TT | SACKS | TL | FF | PD | INT |
|--------|----|----|----|-------|----|----|----|-----|
| 2007   | 2  | 1  | 3  | 0     | 0  | 0  | 0  | 1   |
| 2008   | 36 | 9  | 45 | 0     | 2  | 0  | 4  | 3   |
| CAREER | 38 | 10 | 48 | 0     | 2  | 0  | 4  | 4   |



# BRANDAN McATEE, Defensive Line, 6-0, 225, Senior, Channahon, Ill. (Homewood-Flossmoor)

2008: Won his second varsity letter...Had one solo tackle and one assisted tackle...Academic all-conference...2007: Earned first letter as a backup defensive lineman...Scout team co-MVP on defense...Recorded four solo tackles...Academic all-conference...HIGH SCHOOL: SICA all-conference...all-area...Academic all-state...Also lettered in baseball...High School Coach: Tom Bailey...Augustana major is international business.

#### DEFENSE

| YEAR   | UT | ΑT | П | SACKS | TL | FF | PD | INT |
|--------|----|----|---|-------|----|----|----|-----|
| 2008   | 1  | 1  | 2 | 0     | 0  | 0  | 0  | 0   |
| CAREER | 1  | 1  | 2 | 0     | 0  | 0  | 0  | 0   |



# ZACH MCCULLOUGH, Wide Receiver, 6-1, 175, Sophomore, St. Charles, Ill. (St. Charles North)

2008: Lettered as backup wide receiver...Caught one pass for eight yards...HIGH SCHOOL: Two year letterwinner in football and three year letterwinner in lacrosse...All-conference and academic all-conference in both sports...High School Coach: Mark Gould...Augustana majors are finance and accounting.

RECEIVING

| YEAR   | NO | YDS | AVG | TD |
|--------|----|-----|-----|----|
| 2008   | 1  | 8   | 8.0 | 0  |
| CADEED | 1  | Q   | RΛ  | Λ  |



#### MITCH MCGILLIARD, Defensive Back, 5-11, 180, Sophomore, Naperville, Ill. (Neuqua Valley)

2008: Lettered as a reserve defensive back...Academic all-conference...HIGH SCHOOL: Two letters each in football and track & field at Neuqua Valley...All-conference...Academic all-conference...Team captain...Academic all-state...Named "Player of the Week"...High School Coach: Bryan Wells...Augustana major is business administration.



## STEPHEN MCGOUGH, Quarterback, 5-9, 185, Junior, Moline, Ill. (Moline)

2008: Served as the backup to all-conference performer Tim Podulka...Rushed for 125 yards on just 18 attempts for an average of 6.6 yards per carry with two touchdowns...Completed nine of 11 passes for 71 yards with one touchdown...HIGH SCHOOL: Letterwinner in football, basketball and baseball...Two time all-conference performer in football...All-Quad City Metro in football...Threw for nearly 1,200 yards and ran for over 500 in his senior year...Also intercepted eight passes during his

high school career...Team captain in all three sports...All-conference and all-area in baseball as well...High School Coach: Joel Ryser...Augustana major is General Studies.

|        | RUS | HING  |     |    | PASSING |     |     |       |    |
|--------|-----|-------|-----|----|---------|-----|-----|-------|----|
| YEAR   | NO  | YARDS | AVG | TD | COMP    | ATT | INT | YARDs | TD |
| 2007   | 2   | 11    | 5.5 | 0  | 0       | 0   | 0   | 0     | 0  |
| 2008   | 19  | 125   | 6.6 | 2  | 9       | 11  | 1   | 71    | 1  |
| CAREER | 21  | 136   | 6.5 | 2  | 9       | 11  | 1   | 71    | 1  |



## ERIC MEYER, Linebacker, 5-11, 210, Senior, Machesney Park, Ill. (Harlem)

2008: Second team all-conference performer...Academic all-conference...Led team in tackles with 79 (54 solo and 25 assists)...Had two tackles for losses with one pass interception and four pass breakups...CoSIDA second team academic all-district...2007: Earned his first letter as a back up at linebacker...Recorded 20 tackles (14 solo, 6 assists) including one for loss...Had nine tackles (seven solo, two assists) in season finale versus Millikin...Academic all-conference...HIGH SCHOOL:

Special mention all-conference as a fullback...521 yards and seven yards a carry as a senior...Also all-conference in baseball...High School Coach: Jim Morrow...Augustana major is Spanish and international business.

|        | DLI | LINOL | -  |       |    |    |    |     |
|--------|-----|-------|----|-------|----|----|----|-----|
| YEAR   | UT  | ΑT    | TT | SACKS | TL | FF | PD | INT |
| 2007   | 14  | 6     | 20 | 0     | 1  | 0  | 0  | 0   |
| 2008   | 54  | 25    | 79 | 0     | 2  | 0  | 4  | 1   |
| CAREER | 68  | 31    | 99 | 0     | 3  | 0  | 4  | 1   |



## JAKE PARKE, Running Back, 6-0, 205, Senior, St. Joseph, Ill. (St. Joseph-Ogden)

Voted team captain for 2009...2008: First team all-conference selection at running back...Academic all-conference...Second team academic all-district...Was second in the CCIW in all-purpose yardage and sixth in scoring...Gained 345 yards rushing on 62 attempts...Caught 46 passes for 413 yards... Led team in scoring with 72 points on 12 touchdowns...He is second on single season list for pass receptions with 46...2007: First team All-CCIW...Academic all-conference...Vikings' leading rusher with

548 yards and nine rushing touchdowns...Led Vikings in scoring with 62 points...Led the CCIW with seven touchdowns...Third in the CCIW in scoring...Fourth in the CCIW in rushing...Caught six passes for 46 yards and a touchdown...Season best 149 yards on 25 carries versus Elmhurst...94 yards on 13 carries and two touchdowns at Carthage...2006: Carried the ball 18 times for 100 yards with one touchdown...Caught three passes for 49 yards and returned two kicks for 27 yards...Academic all-conference... HIGH SCHOOL: As a senior he gained 2,064 yards rushing and scored 30 touchdowns...Team MVP...All-area...Team captain...All-state...Lettered in baseball, basketball and wrestling...Team captain and MVP in baseball... Helped wrestling team finish third in IHSA Class A state tournament...High School Coach: Dick Duval...Augustana major is pre-medicine.

|        | RUSHING        | RECEIVING     | KICK RETURNS  |  |  |
|--------|----------------|---------------|---------------|--|--|
| YEAR   | ATT YDS AVG TD | NO YDS AVG TD | NO YDS AVG TD |  |  |
| 2006   | 18 100 5.6 1   | 3 49 16.3 0   | 2 27 13.5 0   |  |  |
| 2007   | 106 548 5.2 9  | 6 46 7.7 1    | 1 4 4.0 0     |  |  |
| 2008   | 62 345 5.6 10  | 46 413 9.0 2  | 17 315 18.5 0 |  |  |
| CAREER | 186 993 5.3 20 | 55 508 9.2 3  | 20 346 17.3 0 |  |  |



#### JORDAN PEART, Wide Receiver, 6-0, 190, Sophomore, Bull Valley, Ill. (Marian Central Catholic)

2008: Lettered as backup wide receiver...HIGH SCHOOL: Lettered three times in football and twice in basketball...Two time team captain in football... Named to all-conference and all-area team both as a junior and as a senior...Two time academic all-state performer...Had 47 catches with seven touchdowns as a senior for 774 yards...Also recorded 52 tackles with three interceptions on defense...In basketball he was team captain and academic all-

conference...High School Coach: Ed Brucker...Augustana major is business.



## CURT PERSCHNICK, Defensive End, 6-5, 220, Junior, Dwight, Ill. (Dwight)

2008: Made the switch from offense to defense and wound up as a season-long starter...Had 11 tackles (10 solo and one assist...Tallied two tackles for loss with two pass deflections, two quarterback hurries and one fumble recovery...2007: Earned his first letter as a backup tight end...Scout team offensive co-MVP...HIGH SCHOOL: Two-time Interstate Eight all-conference...Lead team in receiving as a junior and senior...25 catches for 600 yards and six touchdowns as a senior...Team's leading tackler at

as a junior and senior...128 tackles as a senior at middle linebacker...Team MVP as a senior...Also two-time all-conference in basketball...High School Coach: Eric Black...Augustana major is pre-medicine.

| ŊΕ | FΕ | F١ | ١S | F |
|----|----|----|----|---|
|    |    |    |    |   |

| YEAR   | UΙ | ΑI | 11 | SACKS | ΙL | FF | PD | INI |
|--------|----|----|----|-------|----|----|----|-----|
| 2008   | 10 | 1  | 11 | 0     | 2  | 0  | 2  | 0   |
| CAREER | 10 | 1  | 11 | 0     | 2  | 0  | 2  | 0   |



# PHIL PROSIA, Kicker, 6-2, 185, Sophomore, Highlands Ranch, Colo. (Mountain Vista) 2008: Made two field goals and 26 extra points... Also had one solo tackle...HIGH SCHOOL: Lettered in football and baseball...Kicked 10 field goals during his senior year with a longest one of 55 yards...Tied a Colorado state record for field goals made in a single season with 10...Was the second leading kick-scorer in the state in 2007...All-conference...Four-time "Player of the Week" for his

team...High School Coach: Ric Cash...Augustana

|        |     |      | majo | r is comput | er scienc | e.  |    | _    |
|--------|-----|------|------|-------------|-----------|-----|----|------|
|        | FIE | LD G | OALS |             |           | PAT |    |      |
| YEAR   | Μ   | Α    | PCT  | LONG        | BLK       | М   | Α  | PCT  |
| 2008   | 2   | 6    | .333 | 31          | 0         | 26  | 30 | .867 |
| CADEED | 2   | 6    | 333  | 31          | Λ         | 26  | 30 | 867  |



## PETER RASMUSSEN, Split End, 6-4, 210, Senior, Kirkland, Illinois (Kirkland-Hiawatha)

2008: Academic all-conference...Lettered for first time as backup wide receiver...HIGH SCHOOL: Lettered twice in football and three times each in basketball and baseball...First team all-conference in football...Team MVP...Second team all-conference and all-area in basketball...High School Coach: Gene Engelkes...Augustana major is pre-physical therapy.



## ANDREW ROSSET, Linebacker, 5-10, 215, Senior, Des Plaines, Ill. (Maine West)

2008: Academic all-conference...Voted team's MVP for special teams play...Had 10 total tackles with seven solos and three assists...One fumble recovery and one forced fumble...Blocked two kicks...2007: Earned his first varsity letter as a reserve line-backer...Recorded two solo tackles including one for loss...HIGH SCHOOL: All-conference and honorable mention all-area...Rushed 28 times for 312 yards and three touchdowns and caught 14 passes for 162 yards and two touchdowns...72 tackles and

nine forced fumbles...Also lettered in volleyball and baseball...High School Coach: Ray Pettenuzzo...Augustana major is general studies.

#### DEFENSE

| YEAR   | UT | ΑT | TT | SACKS | TL | FF | PD | INT |
|--------|----|----|----|-------|----|----|----|-----|
| 2007   | 2  | 0  | 2  | 0     | 1  | 0  | 0  | 0   |
| 2008   | 7  | 3  | 10 | 0     | 0  | 1  | 0  | 0   |
| CARFFR | 9  | 3  | 12 | 0     | 1  | 1  | 0  | 0   |



## ALEX SCHROEDER, Defensive Back, 5-10, 160, Junior, Batavia, Ill. (Batavia)

2008: Made the switch from offense to defense and played cornerback...2007: Earned his first letter as a backup quarterback...Academic all-conference...HIGH SCHOOL: Team captain...All-Conference...All-Area...Named Player of the Week by both Daily Herald and Beacon News ...Completed 119 of 210 passes (56.7%) for 1964 yards and 18 touchdowns...Rushed for 661 yards and seven touchdowns on 103 carries...Also lettered twice and was a team captain in track...High School Coach:

Mike Gaspari...Augustana major is business administration.



# ANDREW SCHWEITZER, Defensive Back, 5-10, 185, Senior, Wheaton, Ill. (Wheaton North)

2008: Became a fixture in the secondary...Was fifth on the team in tackles with 37 (31 solos and six assists)...Had one tackle for loss, two interceptions and one pass deflection...2007: Recorded seven tackles (six solo, one assist) as a reserve defensive back...2006: Lettered as a freshman after seeing most of his action on special teams...HIGH SCHOOL: Lettered in football and track & field...Had 65 total tackles with two forced fumbles and one

interception as a senior...All-conference performer...Team captain...Voted "Best Tackler" and "Best Defensive Back"...Also played receiver and returned punts and kicks...High School Coach: Matt Foster...Augustana major is history.

#### **DEFENSE**

| YEAR   | UT | ΑT | П  | SACKS | TL | FF | PD | INT |
|--------|----|----|----|-------|----|----|----|-----|
| 2007   | 6  | 1  | 7  | 0     | 0  | 0  | 0  | 0   |
| 2008   | 31 | 6  | 37 | 0     | 1  | 0  | 1  | 2   |
| Career | 37 | 7  | 44 | 0     | 1  | 0  | 1  | 2   |



## AARON SETCHELL, Linebacker, 6-2, 215, Senior, Amboy, Ill. (Amboy)

Selected team captain in 2009...2008: Played and started all 10 games...Recorded total of 34 tackles (20 solo and 14 assists)...Had one tackle for loss, one quarterback sack, one pass interception and one fumble recovery...2007: Moved to linebacker and made a big impact as a sophomore...Second on the team with 56 tackles (39 solo, 17 assists)...Five tackles for loss, two sacks, two interceptions, two pass broken up, one fumble recovery, one forced fumble and one blocked kick...Recorded 12 solo tackles against North Central...2006: Named co-

winner of the Most Valuable Freshman Defensive Player award...Earned starting position midway through the season...Recorded total of 26 tackles (11 solo and 15 assists) with three tackles for loss, one quarterback sack, one forced fumble and one pass deflection...HIGH SCHOOL: First team all-conference linebacker...Second team all-conference split end...Lettered in football, basketball and baseball...Team captain in all three sports...Winner of Academic Athlete of the Year...High School Coach: Gary Jones...Augustana major is business.

|        | DEF | FINSE | :   |       |    |    |    |     |
|--------|-----|-------|-----|-------|----|----|----|-----|
| YEAR   | UT  | ΑT    | TT  | SACKS | TL | FF | PD | INT |
| 2006   | 11  | 15    | 26  | 1     | 3  | 1  | 1  | 0   |
| 2007   | 39  | 17    | 56  | 2     | 5  | 1  | 2  | 2   |
| 2008   | 20  | 14    | 34  | 1     | 1  | 1  | 1  | 1   |
| CAREER | 70  | 46    | 116 | 4     | 9  | 3  | 4  | 3   |



## BUD SIEVERT, Offensive Lineman, 6-0, 240, Senior, Mundelein, Ill. (Carmel Catholic)

2008: Lettered as backup offensive lineman...HIGH SCHOOL: Named Most Valuable Offensive Lineman after his senior season...Lettered four times in football and twice in wrestling...Was a high honor roll student...High School Coach: Andy Bitto...Augustana major is business.



## JEREMY SMITH, Defensive Back, 6-2, 210, Junior, Milan, Ill. (Sherrard)

2008: Switched over to defense and lettered as a member of the secondary...Had three solo tackles and one assist...Intercepted one pass...2007: Earned his first letter as a reserve running back...HIGH SCHOOL: Team captain and offensive MVP...First team all-conference...Carried 210 times for 951 yards and five touchdowns...73 tackles on defense...Academic all-conference...Also lettered in baseball and basketball...High School Coach: Jason Kirby...Augustana major is pre-medicine.

|        | DEL | CINO |    |       |    |    |    |     |
|--------|-----|------|----|-------|----|----|----|-----|
| YEAR   | UT  | ΑT   | TT | SACKS | TL | FF | PD | INT |
| 2008   | 3   | 1    | 4  | 0     | 0  | 0  | 0  | 1   |
| CAREER | 3   | 1    | 4  | 0     | 0  | 0  | 0  | 1   |



## ZACH SPOOR, Defensive Lineman, 6-2, 245, Junior, Crystal Lake, Ill. (Crystal Lake South)

2008: Lettered as backup defensive lineman...HIGH SCHOOL: Lettered twice in football and once in track & field...All-conference and all-area in football...As a senior he recorded 88 total tackles, which was second on the team...Led the Gators in sacks...High School Coach: Jim Stuglis...Augustana major is history and secondary education.



## DAVID VENEGONI, Quarterback, 6-0, 195, Sophomore, Gurnee, Ill. (Carmel Catholic)

2008: Academic all-conference...Had good freshman season learning the Augustana system...Rushed the ball twice for two yards...HIGH SCHOOL: Offensive Player of the Year in the East Suburban Catholic Conference...Honorable mention all-state selection...All-area...Rushed for 1,100 yards with 21 touchdowns as a senior...Threw for 650 yards with two scores...Lettered twice in football and basketball and three times in baseball...High School Coach: Andy Bitto...Augustana

major is business and pre-law.

|        | RUS | HING  |        | PASSING |     |     |       |    |
|--------|-----|-------|--------|---------|-----|-----|-------|----|
| YEAR   | NO  | YARDS | AVG TD | COMP    | ATT | INT | YARDS | TD |
| 2008   | 2   | 2     | 1.0 0  | 0       | 0   | 0   | 0     | 0  |
| CAREER | 2   | 2     | 1.0 0  | 0       | 0   | 0   | 0     | 0  |



## JASON WAGNER, Wide Receiver, 6-1, 195, Sophomore, Elgin, Ill. (Burlington Central)

2008: Academic all-conference...Had three catches for 35 yards with one touchdown...Had two solo tackles and one assist on special teams...HIGH SCHOOL: Won three varsity letters in football and basketball...All-conference and all-area performance in football...Most Valuable Defensive Back as a senior...Team captain...In basketball he was all-conference and all-area and served as team captain...Played in just six games as senior because of injury...Recorded 55 total tackles including six

for loss...He gained 410 yards on 70 rushing attempts with seven touch-downs...Also kicked 16 extra points...High School Coach: Aaron Wichman...Augustana major is General Studies.

**RECEIVING** 

YEAR NO YDS AVG TD 2008 3 35 11.7 1 CAREER 3 35 11.7 1



#### BLAINE WESTEMEYER, Offensive Lineman, 6-5, 280, Senior, Overland Park, Kansas (Blue Valley Northwest)

Selected team captain for 2009...2008: First team CoSIDA Academic All-American...Named to NCAA Division III all-North Region by d3football.com... First team all-conference for second year in a row...Academic all-conference...Winner of Jack Swartz Award by the CCIW...2007: First team All-CCIW...D3Football.com All-Region...Academic all-conference and all-district...Anchored offensive line of the nation's fifth best rushing offense

(299.7 yards a game)...2006: Earned starting position at tackle...Named Most Valuable Freshman Offensive Player...Academic all-conference...HIGH SCHOOL: Lettered in football, wrestling and track & field...Team captain in football...All-conference...Named to all-are team...Honorable mention all-metro by Kansas City Star...All-state by three different organizations... Placed fifth in state tournament in wrestling and qualified for state track & field meet in shot put...High School Coach: Mike Zegunis...Augustana major is biology and pre-medicine.



## CODY WICKENHAUSER, Linebacker, 5-11, 220, Junior, Downs, Ill. (Tri-Valley)

2008: Academic all-conference...Recorded 11 total tackles with eight solos and three assists...Had one tackle for loss...HIGH SCHOOL: Three time letterwinner in football...Was two time all-conference performer...Recorded 113 tackles as a senior...High School Coach: Brent Lard...Augustana major is prephysical therapy.

| YEAR   | UT | ΑT | TT | SACKS | TL | FF | PD | INT |
|--------|----|----|----|-------|----|----|----|-----|
| 2008   | 8  | 3  | 11 | 0     | 1  | 0  | 0  | 0   |
| CAREER | 8  | 3  | 11 | 0     | 1  | 0  | 0  | 0   |



## ROBERT WOOD, Running Back, 5-8, 210, Junior, Loves Park, Ill. (Rockford Boylan)

2008: Academic all-conference...Had a great second half of his sophomore season...Gained 281 yards on 28 attempts with one touchdown...Caught one pass for eight yards...Returned three punts for 35 yards...2007: Earned his first varsity letter as a backup running back and return specialist...Rushed for 58 yards on 14 carries...Caught two passes for 18 yards...Averaged 6.4 yards on seven punt returns and 18.5 yards on four kickoff returns...Also recorded five tackles (three solo and two assists) in-

cluding one for loss...HIGH SCHOOL: Team captain...Rushed for 684 yards on 73 carries (9.4 average)...Two-time all-conference defensive back...Also lettered in wrestling and track & field...High School Coach: Dan Appino... Augustana major is biology.

|        | RUS | RECEIVING |      |    |    |     |      |    |
|--------|-----|-----------|------|----|----|-----|------|----|
| YEAR   | ATT | YDS       | AVG  | TD | NO | YDS | AVG  | TD |
| 2007   | 14  | 58        | 4.1  | 0  | 2  | 18  | 19.0 | 0  |
| 2008   | 28  | 281       | 10.0 | 1  | 1  | 8   | 8.0  | 0  |
| CAREER | 42  | 339       | 8.1  | 1  | 3  | 26  | 6.7  | 0  |

|        | PUN | IT RE | TURN       | KICK RETURNS |    |     |      |    |
|--------|-----|-------|------------|--------------|----|-----|------|----|
| YEAR   | NO  | YDS   | <b>AVG</b> | TD           | NO | YDS | AVG  | TD |
| 2007   | 7   | 45    | 6.4        | 0            | 7  | 74  | 18.5 | 0  |
| 2008   | 3   | 35    | 11.7       | 0            | 0  | 0   | 0.0  | 0  |
| CAREER | 10  | 80    | 8.0        | 0            | 7  | 74  | 18.5 | 0  |

#### 2008 AUGUSTANA VIKINGS Offensive game by game totals

|          |                      | RL  | JSHING | i  |    | PASSI       | NG   |    | tot  |
|----------|----------------------|-----|--------|----|----|-------------|------|----|------|
| Date     | Opponent             | No. | Yds    | TD | Lg | Cmp-Att-Int | Yds  | TD | off  |
| 09/06/08 | COE                  | 48  | 152    | 3  | 36 | 6- 13- 1    | 40   | 0  | 192  |
| 09/13/08 | GREENVILLE           | 46  | 289    | 4  | 21 | 19- 22- 1   | 160  | 0  | 449  |
| 09/27/08 | at UW-Platteville    | 34  | 147    | 1  | 20 | 22- 32- 1   | 202  | 0  | 349  |
| 10/04/08 | at Elmhurst          | 47  | 211    | 5  | 41 | 15- 18- 1   | 194  | 1  | 405  |
| 10/11/08 | WHEATON              | 25  | 77     | 2  | 33 | 19- 29- 1   | 179  | 0  | 256  |
| 10/18/08 | at Illinois Wesleyan | 41  | 173    | 1  | 19 | 15- 23- 2   | 155  | 2  | 328  |
| 10/25/08 | at Carthage          | 47  | 234    | 3  | 29 | 13- 18- 0   | 190  | 2  | 424  |
| 11/01/08 | NORTH PARK           | 45  | 288    | 3  | 21 | 13- 15- 1   | 225  | 4  | 513  |
| 11/08/08 | at North Central     | 45  | 304    | 3  | 46 | 15- 27- 2   | 124  | 1  | 428  |
| 11/15/08 | MILLIKIN             | 44  | 171    | 2  | 25 | 15- 23- 1   | 188  | 3  | 359  |
|          |                      |     |        |    |    |             |      |    |      |
| Totals   |                      | 422 | 2046   | 27 | 46 | 152-220- 11 | 1657 | 13 | 3703 |
| Opponent |                      | 302 | 929    | 7  | 41 | 203-352- 14 | 2077 | 9  | 3006 |

Games played: 10 Avg per rush: 4.8 Avg per acth: 10.9 Pass efficiency: 141.86 Kick ret avg: 15.6 Punt ret avg: 10.5 All purpose avg/game: 441.9 Total offense avg/gm: 370.3

# 2008 AUGUSTANA VIKINGS Defensive game by game totals

|              |                      | RU  | SHING |    |    | PASSII      | NG   |    | tot  |
|--------------|----------------------|-----|-------|----|----|-------------|------|----|------|
| Date         | Opponent             | No. | Yds   | TĎ | Lg | Cmp-Att-Int | Yds  | TD | off  |
| 09/06/08     | COE                  | 26  | 64    | 1  | 14 | 22-32-2     | 201  | 0  | 265  |
| 09/13/08     | GREENVILLE           | 31  | 130   | 0  | 19 | 8-18-2      | 65   | 0  | 195  |
| 09/27/08     | at UW-Platteville    | 38  | 81    | 0  | 12 | 15- 23- 0   | 137  | 1  | 218  |
| 10/04/08     | at Elmhurst          | 25  | 26    | 1  | 14 | 25- 44- 3   | 259  | 0  | 285  |
| 10/11/08     | WHEATON              | 46  | 201   | 1  | 17 | 16- 25- 1   | 240  | 1  | 441  |
| 10/18/08     | at Illinois Wesleyan | 28  | 56    | 0  | 14 | 23- 42- 0   | 237  | 1  | 293  |
| 10/25/08     | at Carthage          | 19  | 65    | 0  | 18 | 33- 59- 2   | 337  | 2  | 402  |
| 11/01/08     | NORTH PARK           | 20  | 31    | 0  | 18 | 24- 49- 4   | 199  | 0  | 230  |
| 11/08/08     | at North Central     | 42  | 203   | 3  | 41 | 18- 24- 0   | 200  | 3  | 403  |
| 11/15/08     | MILLIKIN             | 27  | 72    | 1  | 11 | 19- 36- 0   | 202  | 1  | 274  |
|              |                      |     |       |    |    |             |      |    |      |
| Opponentt to | tals                 | 302 | 929   | 7  | 41 | 203-352- 14 | 2077 | 9  | 3006 |
| Augustana    |                      | 422 | 2046  | 27 | 46 | 152-220- 11 | 1657 | 13 | 3703 |

Games played: 10 Avg per rush: 3.1 Avg per catch: 10.2 Pass efficiency: 107.72 Kick ret avg: 18.0 Punt ret avg: 9.1

All purpose avg/game: 406.0 Total offense avg/gm: 300.6



#### **2008 AUGUSTANA VIKINGS STATISTICAL HIGHLIGHTS**

| CATEGORY  | NUMBER   | OPPONENT   | DATE  |
|---|--|--|---|
| Individual Offense Most Points Most Points Kicking Most Touchdowns Most Extra Points Most Yards Total Offense | 18 – Jake Parke<br>10 – Phil Prosia<br>3 – Jake Parke<br>6 – Phil Prosia<br>262 (72 rushing & 190 passing) – Tim Podulka | Coe<br>Carthage<br>Coe<br>Elmhurst & North Park<br>Carthage                                | 09/06/08<br>10/25/08<br>09/06/08<br>10/04/08 & 11/01/08<br>10/25/08 |
| Most Yards Rushing Most Rushing Attempts Most Yards Passing Most Pass Attempts Most Pass Completions          | 90 – Tim Podulka<br>20 – Tim Podulka<br>202 – Tim Podulka<br>31 – Tim Podulka<br>22 – Tim Podulka                        | Greenville North Central Wisconsin-Platteville Wisconsin-Platteville Wisconsin-Platteville | 09/13/08<br>11/08/08<br>09/27/08<br>09/27/08<br>09/27/08            |
| Most Yards Receiving<br>Most Pass Receptions  | 130 – Jason Kwasigroch<br>7 – Jake Parke   | Elmhurst<br>Wheaton  | 10/04/08<br>10/11/08  |
| Team Offense Most Points  | 52   | North Park   | 11/01/08  |
| Most Touchdowns Most Total Yards Most Yards Rushing Most Yards Passing  | 7<br>513 (288 rushing & 225 passing)<br>304<br>202   | North Park North Park North Central Wisconsin-Platteville                                  | 11/01/08<br>11/01/08<br>11/08/08<br>09/27/08                        |
| Most Passing Attempts Most Completions Most First Downs Total Most First Downs Rushing                        | 32<br>22<br>28<br>20   | Wisconsin-Platteville Wisconsin-Platteville Greenville Greenville                          | 09/27/08<br>09/27/08<br>09/13/08<br>09/13/08                        |
| Most First Downs Passing  | 8  | Greenville, Wisconsin-Platteville,<br>North Park & Millikin                                | 09/13/08, 09/27/08,<br>11/01/08 & 11/15/08                          |
| Most First Downs Penalty 11/15/08   | 2  | Elmhurst, Illinois Wesleyan & Millikin   | 10/04/08, 10/18/08 &  |
| Most Rushes<br>Most Plays   | 48<br>72   | Coe<br>North Central   | 09/06/08<br>11/08/08  |
| Individual Defense Most Total Tackles Most Solo Tackles Most Assisted Tackles Most Interceptions              | 16 – Eric Meyer<br>12 – Eric Meyer<br>9 – Wyatt Brieser<br>1 – 14 tied   | Wheaton<br>Wheaton<br>Millikin   | 10/11/08<br>10/11/08<br>11/15/08                                    |
| Most Truel Ceptions Most Fumble Recoveries Most Quarterback Sacks Most Tackles for Loss                       | 1 – 14 tied<br>1 – Nine tied<br>3 – Eric Smith<br>1 – (28 tied)  | Elmhurst   | 10/04/08  |
| Team Defense Fewest Points  | 0  | Greenville & North Park  | 09/13/08 & 11/01/08   |
| Fewest Plays Fewest Rushing Attempts Fewest Total Yards Fewest Rushing Yards                                  | 49<br>19<br>195 (130 rushing & 65 passing)<br>25   | Greenville<br>Carthage<br>Greenville<br>Elmhurst   | 09/13/08<br>10/25/08<br>09/13/08<br>10/04/08                        |
| Fewest Passing Yards Fewest Pass Completions Most Interceptions Most Fumble Recoveries                        | 65<br>8<br>4<br>3  | Greenville<br>Greenville<br>North Park<br>Greenville                                       | 09/13/08<br>09/13/08<br>11/01/08<br>09/13/08                        |
| Fewest Rushing First Downs  Fewest Rushing First Downs  | 13 (10 rushing, 2 passing & 1 penalty);<br>13 (3 rushing & 10 passing)   | Greenville & Millikin<br>Illinois Wesleyan/Carthage/                                       | 09/13/08 & 11/15/08   |
| -   |  | North Park/Millikin  | 10/18/08;10/25/08;<br>11/01/08 & 11/15/08                           |
| Fewest Passing First Downs<br>Fewest Penalty First Downs  | 2 0  | Greenville<br>Wheaton/Illinois Wesleyan/Millikin   | 09/13/08<br>10/11/08; 10/18/08 &<br>11/15/08                        |

#### **2009 AUGUSTANA VIKINGS ROSTER**

| DI AVED                                | <b>DOC</b> |                   |               | VD       | HOMETOWN (HTGH GGHOOL)   |
|--|------------|-------------------|---------------|----------|--|
| PLAYER<br>Austin Acree                 | POS<br>OL  | <b>H I</b><br>6-2 | <b>WT</b> 270 | YK<br>Fr | Moline, Illinois (Moline)  |
| Brock Alekna*                          | OL         | 6-2               | 265           | Jr       | Rockford, Illinois (Rockford Guilford)   |
| Kevin Allibone*                        | OL         | 6-2               | 255           | Jr       | Mundelein, Illinois (Stevenson)  |
| Eddie Anderson                         | QB         | 6-1               | 220           | So       | Elmwood Park, Illinois (Elmwood Park)  |
| Luke Anderson<br>Michael Anderson      | DE<br>DE   | 6-5<br>6-1        | 215<br>220    | Fr<br>Fr | Lemont, Illinois (Lemont) Spring Grove, Illinois (Richmond Burton)               |
| Robert Appell                          | DE         | 6-1               | 192           | Fr       | Rockford, Illinois (Guilford High)   |
| Dave Bajjalieh                         | RB         | 5-9               | 170           | Fr       | Palatine, Illinois (Fremd)   |
| Corbett Ball                           | RB         | 5-10              |               | Jr       | Arlington Heights, Illinois (Buffalo Grove)                                      |
| Pat Bauers<br>Brett Becker             | OL<br>RB   | 5-11<br>6-0       | 170           | So<br>Fr | Carol Stream, Illinois (Bartlett) Cuba City, Wisconsin (Cuba City)               |
| Josh Behr                              | OB         | 5-11              |               | Fr       | Deerfield, Illinois (Highland Park)  |
| Kevin Bell                             | WR         | 6-2               | 180           | Fr       | Morris, Illinois (Morris Community)  |
| Sean Beseka<br>Adam Bohland*           | DL<br>DL   | 6-0<br>6-2        | 255<br>295    | So<br>Jr | Flossmoor, Illinois (Homewood Flossmoor) Orion, Illinois (Orion)                 |
| Willy Bredberg                         | DE         | 6-2               | 240           | Fr       | Gig Harbor, Washington (Charles Wright)  |
| David Brickner**                       | OL         | 6-2               | 290           | Sr       | Rock Island, Illinois (Alleman)  |
| Chris Brown                            | RB         | 5-10              | 180           | Fr       | Plainfield, Illinois (Plainfield South)  |
| Eric Brunner<br>Ben Carter             | WR<br>OL   | 6-2<br>6-2        | 175<br>250    | So<br>Jr | Northbrook, Illinois (Glenbrook North) South Elgin, Illinois (St. Charles North) |
| Nick Chandler                          | OL         | 5-11              |               | Fr       | Clinton, Illinois (Clinton)  |
| Aaron Cherry                           | LB         | 5-9               | 200           | Fr       | Middleburg, Florida (Middleburg)   |
| Tony Chesser                           | TE         | 6-3               | 235           | Jr       | Rock Island, Illinois (Alleman)  |
| Kelly Clennon Parker Cleveland**       | OL<br>RB   | 6-2<br>5-7        | 260<br>195    | Jr<br>Sr | Naperville, Illinois (Joliet Catholic)<br>Mokena, Illinois (Providence Catholic  |
| Michael Cochran*                       | OL         | 6-2               | 285           | Sr       | Oak Brook, Illinois (Hinsdale Central)   |
| Luke Cohen                             | WR         | 6-0               | 190           | Fr       | Deerfield, Illinois (Deerfield)  |
| Chad Collins                           | WR         | 6-3               | 180           | Fr       | Dolton, Illinois (Thornridge)  |
| Robert Connelly<br>Mark Constantine**  | OL<br>OL   | 6-0<br>6-0        | 235<br>275    | Fr<br>Jr | St. Louis, Missouri (Bishop Dubourg)<br>Naperville, Illinois (Waubonsie Valley)  |
| Don Cundari                            | LB         | 6-3               | 220           | Fr       | Oak Park, Illinois (Fenwick)   |
| Jeff Daisy                             | FB         | 5-9               | 245           | Sr       | Lansing, Illinois (Thornton Fractional   |
|  |            |                   |               | _        | South)   |
| Marcus Daniels<br>Kevin Day*           | CB<br>LB   | 5-11<br>6-2       | 175<br>215    | Fr<br>Sr | Bolingbrook, Illinois (Bolingbrook) Chillicothe, Illinois (Peoria Notre Dame)    |
| Tim Day*                               | OC         | 6-2               | 230           | Jr       | Wheaton, Illinois (Wheaton – Warrenville)  |
| Bryan DeSomer                          | LB         | 6-1               | 190           | Fr       | Lowell, Indiana (Lowell)   |
| Henry Deters***                        | RB         | 6-0               | 200           | Sr       | Tolono, Illinois (Tolono Unity)  |
| Matt Downing** John Draminski          | SE<br>LB   | 6-4<br>6-1        | 200<br>200    | Sr<br>Fr | Morton, Illinois (Morton)<br>Kewanee, Illinois (Annawan)                         |
| Brian Duffy                            | OL         | 6-2               | 305           | Fr       | Roscoe, Illinois (Hononegah)   |
| Ryan Fatten                            | TE         | 5-10              | 205           | So       | North Aurora, Illinois (West Aurora Senior)                                      |
| Ray Fiedler                            | TE         | 6-1               | 225           | Jr       | Elmhurst, Illinois (York)  |
| Michael Filip<br>Arnie Fitzwater       | DE<br>K    | 5-11<br>6-2       | 200<br>190    | Fr<br>Fr | Naperville, Illinois (Neuqua Valley)   |
| Jame Fowler                            | QB         | 5-11              |               | So       | Waterford, Wisconsin (Waterford Union) Plano, Illinois (Sandwich Community)      |
| Matt Franzen                           | TE         | 6-2               | 220           | So       | Chicago, Illinois (Niles Notre Dame)   |
| Ryan Gibbons**                         | K          | 6-1               | 190           | Sr       | Peoria, Illinois (Richwoods)   |
| Jack Gilleland<br>Kyle Gipson          | LB<br>SS   | 6-0               | 205<br>170    | So<br>Fr | Bull Valley, Illinois (Marian Central) Chicago, Illinois (Clark)                 |
| Matt Glawe                             | DB         | 5-10              |               | So       | Winfield, Illinois (Wheaton-Warrenville  |
|  |            |                   |               |          | South)   |
| Mack Gray*                             | DB         | 5-8               | 175           | So       | Chicago, Illinois (Simeon Career Academy)  |
| Benjamin Grayson<br>Tyreese Griffin    | RB<br>LB   | 5-10<br>5-11      |               | Fr<br>So | Waterloo, Illinois (Waterloo)<br>Evanston, Illinois (Evanston Township)          |
| Mike Gyetvay                           | RB         | 6-0               | 220           | Fr       | Palatine, Illinois (Fremd)   |
| Pellumb Halili                         | LB         | 5-11              |               | So       | Woodstock, Illinois (Woodstock)  |
| Ben Hall*                              | DB         | 6-0               | 185           | So       | Normal, Illinois (University)  |
| Erik Hansen<br>Andrew Hansen**         | TE<br>OL   | 6-0<br>6-3        | 200<br>260    | Fr<br>Jr | Elmhurst, Illinois (Immaculate) Downers Grove, Illinois (Downers Grove           |
| Andrew Hansen                          | OL         | 0 3               | 200           | 31       | South)   |
| Tommy Harvey                           | TE         | 6-2               | 215           | So       | Wilmette, Illinois (New Trier)   |
| Alfonso Herrera*                       | DE         | 6-1               | 225           | So       | Naperville, Illinois (Waubonsie Valley)  |
| Danny Hess*<br>AJ Hoger                | DB<br>QB   | 5-7<br>5-7        | 170<br>155    | So<br>So | Naperville, Illinois (Naperville North) Cary, Illinois (Cary Grove)              |
| Brandon Holl**                         | LB         | 6-1               | 235           | Jr       | North Aurora, Illinois (Batavia)   |
| Shane Holl                             | DE         |                   |               | Fr       | North Aurora, Illinois (Batavia)   |
| Paul Hornstra                          | RB         | 6-0               | 170           | Fr       | Elmhurst, Illinois (Immaculate)  |
| Kyle Hundman*                          | QB         | 5-10              | 180           | Jr       | Bloomington, Illinois (Bloomington Central Catholic)                             |
| Jeff Janusevic                         | DB         | 6-2               | 205           | Fr       | Rockford, Illinois (Guilford High)   |
| Lukas Jepson                           | QB         | 5-11              | 175           | Fr       | Erie, Illinois (Erie)  |
| Taylor Joehl                           | RB         | 5-11              | 185           | So       | Arenzville, Illinois (Concord-Triopia)   |
| Alvin Johnson<br>Preston Jones**** (C) | FB<br>LB   | 5-7<br>6-0        | 200<br>210    | So<br>Sr | Park Forest, Illinois (Rich Central)<br>Sheffield, Illinois (Bureau Valley)      |
| Ricky Jordan                           | RB         | 5-10              | 190           | Fr       | East Palo Alto, California (Carlmont)  |
| David Kaufmann                         | QB         | 6-0               | 175           | So       | Springfield, Illinois (Chatham-Glenwood)   |
| Mike Kautz                             | OL         | 6-4               | 245           | Fr       | East Moline, Illinois (Alleman)  |
| Jordan Kettler<br>Mason Kienzle        | FB<br>TE   | 6-0<br>6-2        | 205<br>200    | So<br>Fr | Dixon, Illinois (Dixon) Wheaton, Illinois (Wheaton)                              |
| Derek King                             | DL         | 6-1               | 260           | Fr       | New Boston, Illinois Aledo   |
| Andy Klink**                           | FB/P       | 6-0               | 215           | Sr       | McHenry, Illinois (McHenry East)   |
| Aaron Kwasigroch                       | DB<br>OB   | 6-1<br>6-2        | 165           | So<br>Er | Wauconda, Illinois (Carmel Catholic)   |
| Andrew Laing<br>Seth Lancaster         | QB<br>OL   | 6-2<br>5-11       | 185<br>225    | Fr<br>So | Chariton, Iowa (Chariton)<br>Schaumburg, Illinois (Conant)                       |
| David Lee                              | QB         | 6-3               | 200           | So       | Springfield, Illinois (Springfield)  |
| Kevin Linde                            | DE         | 6-3               | 255           | Fr       | Chicago Heights, Illinois (Marian Catholic)                                      |
| Jack Madden                            | QB         | 5-11              | 185           | Jr       | Barrington, Illinois (St. Viator)  |

| Robert Mago<br>John Mago**<br>Marcus Maier<br>Mike Matthiesen<br>Brandan McAtee** | S<br>LB<br>QB<br>DE<br>DL | 5-10<br>5-11<br>6-0<br>6-3<br>6-0 |            | Fr<br>Jr<br>So<br>So<br>Sr | Cary, Illinois (Cary Grove)<br>Cary, Illinois (Cary Grove)<br>Wilmette, Illinois (Loyola Academy)<br>Cary, Illinois (Cary Grove)<br>Channahon, Illinois (Homewood Floss- |
|---|---------------------------|-----------------------------------|------------|----------------------------|--|
| moor) Zachary McCullough* Mitch McGilliard* Zachary McGinnis                      | WR<br>FS<br>LB            | 6-1<br>5-11<br>5-10               | 175<br>180 | So<br>So<br>Fr             | St. Charles, Illinois (St. Charles North)<br>Naperville, Illinois (Neuqua Valley)<br>Kenilworth, Illinois (New Trier High)   |
| Stephen McGough*  | QB                        | 5-9                               | 185        | Jr                         | Moline, Illinois (Moline)  |
| Marco Medina<br>Jacob Meischner   | DT<br>LB                  | 5-11<br>5-11                      |            | Fr<br>Fr                   | Bensenville, Illinois (Immaculate) Princeville, Illinois (Princeville)   |
| Eric Meyer**  | LB                        | 5-11                              |            | Sr                         | Machesney Park, Illinois (Harlem)  |
| Grant Öllenburger   | TE                        | 6-2                               | 180        | So                         | Evergreen Park, Illinois (Evergreen Park)  |
| Andrew O'Reilly   | DL                        | 6-0                               | 220        | Fr                         | Elgin, Illinois (Driscoll Catholic)  |
| Tim O'Shea<br>Devon Pace  | QB<br>K                   | 6-0<br>5-8                        | 190<br>145 | Jr<br>Fr                   | Glen Ellyn, Illinois (Glenbard South)<br>Byron, Illinois (Byron)   |
| Andrew Palm   | LB                        | 5-10                              |            | Fr                         | Rock Island, Illinois (Rock Island)  |
| George Papandreou   | DL                        | 6-0                               | 270        | Fr                         | Waukegan, Illinois (Waukegan)  |
| Maxx Parcell Jake Parke*** (C)  | DL<br>RB                  | 6-2<br>6-0                        | 255<br>205 | Jr<br>Sr                   | Geneva, Illinois (Geneva) St. Joseph, Illinois (St. Joseph-Ogden)  |
| Jordan Peart*   | WR                        | 6-0                               | 190        | So                         | Bull Valley, Illinois (Marian Centra)  |
| Nate Pena   | RB                        | 5-9                               | 195        | Fr                         | Bolingbrook, Illinois (Neuqua Valley)  |
| Curt Perschnick**   | DE                        | 6-5                               | 220        | Jr                         | Dwight, Illinois (Dwight)  |
| John Porter<br>Travis Powley  | RB<br>FB                  | 5-8<br>5-11                       | 180        | Jr<br>So                   | Seymour, Illinois (Mahomet-Seymour) Manchester, Missouri (Saint Louis Priory)  |
| Phil Prosia*  | K                         | 6-2                               | 185        | So                         | Highlands, Colorado (Mountain Vista)   |
| Patrick Rae   | QB                        | 6-0                               | 175        | Fr                         | Bartlett, Illinois (South Elgin)   |
| Peter Rasmussen*  | SE                        | 6-4                               | 210        | Sr                         | Kirkland, Illinois (Hiawatha)  |
| Matthew Regnier<br>Erik Reibel  | OL<br>WR                  | 6-2<br>5-11                       | 205<br>170 | Fr<br>So                   | Riverside, Illinois (Riverside-Brookfield) McHenry, Illinois (Marion Central Catholic)   |
| Marty Resner  | TE                        | 6-2                               | 200        | Fr                         | Montgomery, Illinois (Oswego)  |
| Nick Rich   | SS                        | 5-11                              |            | Fr                         | Cedarburg, Wisconsin (Living Word)   |
| Kevon Rivers  | DL                        | 6-1<br>5-10                       | 250        | Fr                         | Chicago, Illinois (Uplift Community)   |
| Andrew Rosset** Matt Rossi  | LB<br>QB                  | 6-3                               | 175        | Sr<br>Fr                   | Des Plaines, Illinois (Maine West) Palatine, Illinois (Palatine High)  |
| Kyle Rowland  | DB                        | 5-10                              |            | Fr                         | El Mirage, Arizona (Valley Vista)  |
| Josh Ryon   | WR                        | 6-3                               | 170        | Fr                         | Evergreen, Colorado (Evergreen Senior)   |
| Sammy Santana   | WR                        | 5-9<br>6-1                        | 160<br>230 | Fr                         | St. Louis, Missouri (Mary Institute CDS)   |
| Pete Schimeck<br>Derek Schneeman  | DE<br>QB                  | 6-2                               | 195        | So<br>Fr                   | Naperville, Illinois (Benet Academy) Streator, Illinois (Streator High)  |
| Alex Schroeder**  | DB                        | 5-10                              |            | Jr                         | Batavia, Illinois (Batavia)  |
| Jeff Schuman  | LB                        | 6-2                               | 200        | Fr                         | Warrenville, Illinois (Wheaton)  |
| Andrew Schweitzer*** Kevin Serna  | DB<br>WR                  | 5-10<br>6-1                       | 185<br>170 | Sr<br>So                   | Wheaton, Illinois (Wheaton North) Arlington Heights, Illinois (Rolling Mead-   |
| ows)  | VVIX                      | 01                                | 170        | 50                         | Annigent reignes, Imnois (Rolling Medd   |
| Aaron Setchell*** (C)   | DB                        | 6-2                               | 215        | Sr                         | Amboy, Illinois (Amboy)  |
| Alex Siempelkamp  | QB                        | 5-10                              |            | Fr                         | Palmer, Illinois (Taylorville High)  |
| Bud Sievert*<br>Connor Smith  | OL<br>FB                  | 6-0<br>5-8                        | 240<br>195 | Sr<br>Fr                   | Mundelein, Illinois (Carmel Catholic) Edwardsville, Illinois (Edwardsville)  |
| Jeremy Smith*   | DB                        | 6-2                               | 210        | Jr                         | Milan, Illinois (Sherrard)   |
| Jamie Snyder  | SL                        | 6-0                               | 195        | So                         | Sugar Grove, Illinois (Kaneland)   |
| Joe Spindler  | DB                        | 6-0<br>6-2                        | 190<br>245 | Fr                         | Rockton, Illinois (Hononegah)  |
| Zachary Spoor*<br>Tyler Trimberger  | DL<br>RB                  | 5-9                               | 180        | Jr<br>So                   | Crystal Lake, Illinois (Crystal Lake South)<br>Chatham, Illinois (Chatham-Glenwood)  |
| David Venegoni*   | QB                        | 6-0                               | 195        | So                         | Gurnee, Illinois (Carmel)  |
| Harry Vogt  | DB                        | 6-1                               | 180        | Fr                         | Oak Park, Illinois (Fenwick)   |
| Jim Vojahosky<br>Jason Wagner*  | DB<br>WR                  | 5-9<br>6-1                        | 160<br>195 | So<br>So                   | St. Charles, Illinois (St. Charles North) Elgin, Illinois (Burlington)   |
| Roosevelt Watkins   | DT                        | 5-8                               | 260        | So                         | Waukegan, Illinois (Waukegan)  |
| Nick Welch  | QB                        | 6-3                               | 190        | Fr                         | Oswego, Illinois (Oswego)  |
| Blaine Westemeyer***  | (C)OL                     | 6-5                               | 280        | Sr                         | Overland Park, Kansas (Blue Valley North-  |
| west)<br>Cody Wickenhauser*   | LB                        | 5-11                              | 220        | Jr                         | Downs, Illinois (Tri-Valley)   |
| Ryan Williams   | RB                        | 5-8                               | 165        | Fr                         | Homer Glen, Illinois (Lockport High)   |
| Kyle Williams   | RB                        | 5-9                               | 170        | Fr                         | Lake Zurich, Illinois (Lake Zurich)  |
| James Wood<br>Robert Wood**   | DB                        | 6-0<br>5-0                        | 190        | Jr<br>1r                   | St. Charles, Illinois (St. Charles North)  |
| Matt Yeske  | RB<br>LB                  | 5-8<br>6-1                        | 210<br>205 | Jr<br>Fr                   | Loves Park, Illinois (Boylan Central)<br>Roscoe, Illinois (Hononegah)  |
|   | -                         |                                   |            | •                          | -, (   |

**HEAD COACH:** Jim Barnes

ASSISTANT COACHES: Jeff Lindmark (offensive coordinator/quarterbacks), Rob Cushman (defensive coordinator/linebackers), Tom Schmulbach (offensive line), Kyle Reade (defensive backs), Mike Brewers (offensive line), Dick Blair (tight ends), Aaron Call (defensive line), Cam Torres (kickers & punters), Jim Sanders (running backs), Tim Podulka (wide receivers), Jake Snider (defensive line).

#### 2009 OPPONENTS

#### **GAME 1 - COE**

September 5, 2009 - Cedar Rapids, Iowa at 1:00 p.m.

Location - Cedar Rapids, Iowa

Enrollment - 1,300

President - Dr. James Phifer Nickname - Kohawks Colors - Maroon & Gold Head Coach - Steve Staker Coaches Record - 4-6 (.400)

Coaches Phone - 319-399-8735

2008 Record - 4-6 overall, 4-4 in Iowa Intercollegiate Athletic Conference

First Meeting - COE 6, Augustana 0 in 1903 Last Meeting - Augustana 21, COE 6 in 2008 Series Record - COE 3, Augustana 2

Stadium - Clark Field

Athletic Director - John Chandler

Sports Information Director - Ryan Workman Sports Information Director Phone - 319- 399-8750 Sports Information Director email - sid@coe.edu

COE Web Site - www.coe.edu

#### 2009 SCHEDULE

| 9/5   | Augustana      | 1 p.m.  |
|-------|----------------|---------|
| 9/12  | at Gustavus    | 1 p.m.  |
| 9/19  | Luther         | 1 p.m.  |
| 9/26  | at Central     | 1 p.m.  |
| 10/3  | Dubuque        | 1 p.m.  |
| 10/17 | at Wartburg    | 1 p.m.  |
| 10/24 | Simpson        | 1 p.m.  |
| 10/31 | at Loras       | 1 p.m.  |
| 11/7  | at Buena Vista | 12 p.m. |
| 11/14 | Cornell        | 12 p.m. |

#### 2008 RESULTS

Augustana 21, Coe 6 Gustavus 27, Coe 19 Coe 35, Cornell 14 Loras 23, Coe 21 Coe 20, Simpson 17 Wartburg 27, Coe 21 Central 27, Coe 10 Coe 22, Luther 19 Buena Vista 19, Coe 10 Coe 32, Dubuque 14

#### **GAME 2 - GREENVILLE**

#### September 12, 2009 - Ericson Field at 6:00 p.m.

Location - Greenville, IL Enrollment - 1,100 President - V. James Mannoia Nickname - Panthers

Colors - Orange & Black

Head Coach - Eric Hehman 2008 Record - 6-4 overall, 5-2 in the SLIAC First Meeting - Augustana 30, Greenville 0 in 2008 Last Meeting - Augustana 30, Greenville 0 in 2008 Series Record - Augustana 1, Greenville 0

Stadium - Francis Field

Athletic Director - Doug Faulkner
Sports Information Director - B.J. Schneck
Sports Information Director Phone -(618) 664-6622

Sports Information Director email - athletics@greenville.edu

Greenville Web Site - www.greenville.edu

#### 2009 SCHEDULE

| 9/5   | at Washington        | 7:00pm  |
|-------|----------------------|---------|
| 9/12  | at Augustana         | 6:00pm  |
| 9/19  | Rose-Hulman          | 1:00pm  |
| 10/3  | at Eureka            | 1:00pm  |
| 10/17 | MacMurray            | 1:00pm  |
| 10/24 | at Huntingdon        | 11:00am |
| 10/30 | at Northwestern (MN) | 8:00pm  |
| 11/7  | Westminster          | 1:00pm  |
| 11/14 | LaGrange             | 1:00pm  |
|       |                      |         |

2008 RESULTS

Washington 22, Greenville 0 Augustana 30, Greenville 0 Greenville 25, Rose Hulman 15 Greenville 59, Principia 0 Huntingdon 28, Greenville 12 LaGrange 20, Greenville 12
LaGrange 20, Greenville 6
Greenville 45, Macmurray 29
Greenville 38, Blackburn 14
Greenville 29, Concordia (Mo) 27 Greenville 49, Eureka 26

#### **GAME 3 - WISCONSIN-PLATTEVILLE**

#### September 19, 2009 - Ericson Field at 6:00 p.m.

Location - Platteville, Wisconsin

Enrollment - 7,000

President - Dr. David Markee

Nickname - Pioneers

Colors - Orange & Blue

Head Coach - Mike Emendorfer

Coaches Record - 34-65 (.343) in 11 years

Coaches Phone - (608) 342-1801 2008 Record - 4-6 overall; 2-5 in Wisconsin Intercollegiate Athletic Confer-

First Meeting - Augustana 34, UW-Platteville 24 in 1994 Last Meeting - UW-Platteville 13, Augustana 9 in 2008 Series Record - Augustana 8, UW-Platteville 4

Stadium - Ralph Davis Field

Athletic Director - Mark Molesworth

Sports Information Director - Paul Erickson

Sports Information Director Phone - (608) 342-1574 Sports Information Director email - ericksop@uwplatt.edu

UW-Platteville Web Site - www.uwplatt.edu

#### 2009 SCHEDULE

| 9/5   | Buena Vista      | 1:00p.m. |
|-------|------------------|----------|
| 9/12  | at Dubuque       | 6:00p.m. |
| 9/19  | at Augustana     | 6:00p.m. |
| 10/3  | UW-Whitewater    | 1:00p.m. |
| 10/10 | UW-La Crosse     | 2:00p.m. |
| 10/17 | at UW-Eau Claire | 1:00p.m. |
| 10/24 | at UW-Oshkosh    | 2:00p.m. |
| 10/31 | atUW-River Falls | 3:00p.m. |
| 11/7  | at UW-Stout      | 3:00p.m. |
| 11/14 | UW-Stevens Point | 1:00p.m. |

#### 2008 RESULTS

UW-Platteville 21, Buena Vista 14 St. Ambrose 34, UW-Platteville 17 UW-Platteville 13, Augustana 9 UW-Stout 46, UW-Platteville 31 UW-Stevens Point 3 , UW-Platteville 0 UW-La Crosse 37, UW-La Crosse 6 UW-Eau Claire 20 UW-Platteville 10 UW-Platteville 7, UW-River Falls 0 UW-Platteville 28, UW-Oshkosh 0 UW-Whitewater 52, UW-Platteville 13

#### **GAME 4 - ELMHURST**

#### October 3, 2009 - Ericson Field at 1:00 p.m.

Location - Elmhurst, Illinois Enrollment - 3,100 President - Dr. S. Alan Ray Nickname - Bluejays Colors - Blue & White Head Coach - Tim Lester

Coaches Record - 14-7 (.666) in one year; 4-3 (.571) in CCIW

Coaches Phone - (630) 617-3146

2008 Record - 7-3 overall; 4-3 in the CCIW First Meeting - Augustana 21, Elmhurst 6 in 1947 Last Meeting - Augustana 42, Elmhurst 6 in 2008 Series Record - Augustana leads 50-3-1

Stadium - Langhorst Field

Athletic Director - Chris Ragsdale Sports Information Director - Kevin Juday

Sports Information Director Phone - (630) 617-3380 Sports Information Director email - kevinj@elmhurst.edu

Elmhurst Web Site - www.elmhurst.edu

| 2009 SCHE   | EDULE   |                                   | GAME 6 -       | ILLINOIS WESLEYAN  |  |
|-------------|---|-----------------------------------|----------------|--|--|
| 9/5         | at Benedictine                                  | 7:00 p.m.                         | October 1      | L7, 2009 - Ericson Field                                 | at 1:00 p.m.                           |
| 9/12        | Olivet  | 12:00 p.m.                        | Location -     | Bloomington, Illinois                                    |  |
| 9/26        | at Chicago                                      | 6:00 p.m.                         | Enrollment     | : - 2,100  |  |
| 10/3        | at Augustana                                    | 1:00 p.m.                         |                | Richard Wilson   |  |
| 10/10       | Carthage  | 1:00 p.m.                         | Nickname       | - Titans   |  |
| 10/17       | at North Park                                   | 1:00 p.m.                         | Colors - Gi    | een & White  |  |
| 10/24       | Illinois Wesleyan                               | 1:00 p.m.                         | Head Coad      | :h - Norm Eash   |  |
| 10/31       | at Wheaton                                      | 1:00 p.m.                         | Coaches R      | ecord - 132-75-1 (.636) in                               | 22 years; 98-60-1 (.620) in 22 years   |
| 11/7        | Millikin  | 1:00 p.m.                         | in the CCI     |  |  |
| 11/14       | at North Central                                | 1:00 p.m.                         |                | hone - (309) 556-3344                                    |  |
|             |   |                                   | 2008 Reco      | rd - 6-4 overall; 3-4 in the                             | CCIW                                   |
| 2008 RESU   | LTS   |                                   | First Meeti    | ng - Illinois Wesleyan 12, .                             | Augustana 3 in 1917                    |
| Elmhurst 35 | 5, Benedictine 14                               |                                   | Last Meeti     | ng - Augustana 21, Illinois                              | Wesleyan 13 in 2008                    |
|             | 1, Chicago 14                                   |                                   |                | ord - Illinois Wesleyan lead                             | ds 39-34-1                             |
|             | 7, Chicago 6                                    |                                   | Stadium -      | Illinois Wesleyan Stadium                                |  |
|             | 42, Elmhurst 6                                  |                                   |                | rector - Dennie Bridges                                  |  |
|             | 9, Carthage 26                                  |                                   |                | ormation Director - Stew S                               |  |
|             | 2, North Park 21                                |                                   | •              | ormation Director Phone -                                | · · ·                                  |
|             | leyan 35, Elmhurst 24                           |                                   |                | ormation Director email - s                              |  |
|             | 7, Wheaton 23                                   |                                   | Illinois We    | sleyan Web Site - www.iw                                 | u.edu                                  |
|             | 4, Millikin 21                                  |                                   |                |  |  |
| North Centi | ral 35, Elmhurst 28                             |                                   | 2009 SCH       |  |  |
|             |   |                                   | 9/5            | Hope   | 1:00 p.m.                              |
|             | WHEATON   |                                   | 9/12           | Alma   | at 12:00 p.m.                          |
|             | 0, 2009 - McCully Stad                          | ium at 1:00 p.m.                  | 9/19           | Aurora   | 6:00 p.m.                              |
|             | Wheaton, Illinois                               |                                   | 10/3           | at Carthage  | 1:00 p.m.                              |
| Enrollment  |   |                                   | 10/10          | Millikin   | 1:30 p.m.                              |
|             | Dr. Duane Litfin                                |                                   | 10/17          | at Augustana   | 1:00 p.m.                              |
| Nickname -  |   |                                   | 10/24          | at Elmhurst  | 1:00 p.m.                              |
|             | ie & Orange                                     |                                   | 10/31          | North Central  | 1:00 p.m.                              |
| Head Coach  | n - Mike Swider                                 | 74.47 (042) : IL CCTM             | 11/7           | Wheaton  | 1:00 p.m.                              |
|             |   | 3 years; 74-17 (.813) in the CCIW | 11/14          | at North Park  | 1:00 p.m.                              |
|             | ione - (630) 752-5741                           | - CCTM (1 at)                     | 2000 DEC       | LUTC   |  |
|             | d - 11-3 overall; 7-1 in the                    |                                   | 2008 RES       |  |  |
|             | ng - Augustana 3, Wheato                        |                                   |                | sleyan 28, Hope 25                                       |  |
|             | ig - Wheaton 26, Augustai                       |                                   |                | sleyan 48, Alma 34                                       |  |
|             | ord - Augustana leads 29-2                      | 22-2                              |                | sleyan 31, Aurora 28                                     |  |
|             | AcCully Field                                   |                                   |                | 21, Illinois Wesleyan 26                                 |  |
|             | ector - Tony Ladd<br>rmation Director - Brett M | arhanka                           |                | sleyan 42, Millikin 0<br>21, Illinois Wesleyan 13        |  |
|             |   |                                   |                |  |  |
|             | rmation Director Phone - (                      |                                   |                | sleyan 35, Elmhurst 24                                   |  |
| • .         | /eb Site - www.wheaton.e                        | rett.W.Marhanka@wheaton.edu       |                | tral 30, Illinois Wesleyan 7<br>I4, Illinois Wesleyan 10 |  |
| wiicaton w  | reb Site - www.wileatori.e                      | uu                                |                | sleyan 46, Wheaton 21                                    |  |
| 2009 SCHE   | DULE  |                                   | IIIIIIIIII VVC | sieyan 40, Wheaton 21                                    |  |
| 9/12        | at Bethel                                       | 1:00 PM                           | GAME 7 -       | CARTHAGE   |  |
| 9/19        | Concordia (Wis.)                                | 7:00 PM                           |                | 24, 2008 - Ericson Field                                 | at 6:00 p.m.                           |
| 9/26        | Hope  | 7:00 PM                           |                | Kenosha, Wisconsin                                       | at oldo pilili                         |
| 10/3        | at North Park                                   | 2:00 PM                           | Enrollment     |  |  |
| 10/10       | Augustana College                               | 1:00 PM                           |                | Dr. F. Gregory Campbell                                  |  |
| 10/17       | at Millikin University                          | 1:00 PM                           | Nickname       |  |  |
| 10/24       | at North Central                                | 2:00 PM                           | Colors - Re    |  |  |
| 10/31       | Elmhurst College                                | 1:00 PM                           |                | ch - Tim Rucks   |  |
| 11/7        | at Illinois Wesleyan                            | 1:00 PM                           |                |  | 19 years overall; 72-62-1 (.535) in 14 |
| 11/14       | Carthage  | 1:00 PM                           | years at Ca    | arthage; 46-78-4`(.365) in                               | the CCIW in 19 years.                  |
|             |   |                                   | Coaches P      | hone - (262) 551-5929                                    |  |
| 2008 RESU   | LTS   |                                   | 2008 Reco      | rd - 5-5 overall; 3-4 in the                             | CCIW                                   |
| Wheaton 10  | 0, Bethel 7                                     |                                   | First Meeti    | ng - Augustana 20, Cartha                                | age 6 in 1928                          |
|             | 8, Concordia 3                                  |                                   | Last Meeti     | ng - Augustana 40, Cartha                                | ige 16 in 2008                         |
| Wheaton 47  |   |                                   | Series Rec     | ord - Augustana leads 59-                                | 14-5                                   |
|             | 6, North Park 28                                |                                   |                | Art Keller Field   |  |
|             | 6, Augustana 14                                 |                                   |                | rector - Bob Bonn  |  |
|             | 7, Millikin 15                                  |                                   |                | ormation Director - Steve I                              |  |
|             | ral 44, Wheaton 21                              |                                   |                | ormation Director Phone -                                |  |
|             | 3, Wheaton 37                                   |                                   |                | ormation Director email - s                              |  |
|             | 4, Illinois Wesleyan 10                         |                                   | Carthage \     | Neb Site - www.carthage.                                 | eau                                    |
|             | 1, Carthage 24                                  |                                   | 2000 00:       | FDUIF  |  |
| Wheaton 14  |   |                                   | 2009 SCH       |  | 1.20                                   |
|             | 9, Wabash 28                                    |                                   | 9/12           | at Hope  | 1:30 p.m.                              |
|             | 5, Franklin 28                                  |                                   | 9/19           | Lakeland   | 7:00 p.m.                              |
| Mount Unio  | n 45, Wheaton 24                                |                                   | 9/26           | at Valparaiso  | 1:00 p.m.                              |
|             |   |                                   | 10/3           | Illinois Wesleyan  | 1:00 p.m.                              |
|             |   |                                   | 10/10          | at Elmhurst  | 1:00 p.m.                              |
|             |   |                                   | 10/17          | North Central  | 6:00 p.m.                              |
|             |   |                                   | 10/24<br>10/31 | at Augustana<br>Millikin                                 | 6:00 p.m.<br>6:00 p.m.                 |
|             |   |                                   | 10/31          | North Park   | 1:00 p.m.                              |
|             |   |                                   | 11/0           | at Wheaton   | 1:00 p.m.                              |
|             |   |                                   | 11/13          | at Wilcutoff   | 1.00 μ                                 |
|             |   |                                   |                |  |  |

#### **GAME 8 - NORTH PARK**

#### October 31, 2009 - at Ted Hedstrand Field at 1:00 p.m.

Location - Chicago, Illinois Enrollment - 3,000 President - David Parkyn Nickname - Vikings Colors - Blue & Gold Head Coach - Scott Pethtel

Coaches Record - 3-28 (.096) in 3 years, 0-21 (.000) in the CCIW in 3

Coaches Phone - (773) 244-5681

2008 Record - 1-9 overall; 0-7 in the CCIW First Meeting - Augustana 22, North Park 6 in 1962 Last Meeting - Augustana 52, North Park 0 in 2008 Series Record - Augustana leads series 44-2

Stadium - Ted Hedstrand Field Athletic Director - Jack Surridge

Sports Information Director - Kevin Shepke

Sports Information Director Phone - (847) 244-5673 Sports Information Director email - kshepke@northpark.edu

North Park Web Site - www.northpark.edu

#### 2009 SCHEDULE

| 09/05 | Carroll College   | 7:00 pm |
|-------|-------------------|---------|
| 09/12 | at Rose-Hulman    | 5:00 pm |
| 09/19 | at Benedictine    | 2:00 pm |
| 10/03 | Wheaton           | 2:00 pm |
| 10/10 | at North Central  | 6:00 pm |
| 10/17 | Elmhurst          | 1:00 pm |
| 10/24 | at Millikin       | 1:00 pm |
| 10/31 | Augustana         | 1:00 pm |
| 11/07 | at Carthage       | 1:00 pm |
| 11/14 | Illinois Wesleyan | 1:00 pm |

#### 2008 RESULTS

Carroll 55, North Park 14 Rose-Hulman 10, North Park 7 North Park 35, Benedictine 10 Wheaton 56, North Park 28 North Central 35, North Park 15 Elmhurst 42, North Park 21 Millikin 35, North Park 15 Augustana 52, North Park 0 Carthage 48, North Park 19 Illinois Wesleyan 46, North Park 21

#### **GAME 9 - NORTH CENTRAL**

#### November 7, 2009 - Ericson Field at 1:00 p.m.

Location - Naperville, Illinois

Enrollment - 2,600

President - Dr. Harold Wilde

Nickname - Cardinals Colors - Red & White

Head Coach - John Thorne

Coaches Record - 58-19 (.753) overall in seven years; 37-12 (.755) in

CCIW in seven years

Coaches Phone - (630) 637-5506

2008 Record - 11-1 overall; 7-0 in the CCIW (1st) First Meeting - North Central 20, Augustana 6 in 1923 Last Meeting - North Central 41, Augustana 28

Series Record - Augustana leads 57-21-1

Stadium - Kroehler Field

Athletic Director - Jim Miller Sports Information Director - Clark Teuscher

Sports Information Director Phone - (630) 637-5302 Sports Information Director email - ccteuscher@noctrl.edu

North Central Web Site - www.noctrl.edu

| 2009 | SCHED | III F |
|------|-------|-------|
|      |       |       |

O/E

| 9/5   | at Offic Northern    | 1:30 pm |
|-------|----------------------|---------|
| 9/12  | Benedictine          | 7:00 pm |
| 9/26  | Olivet College       | 6:00 pm |
| 10/3  | at Millikin          | 1:00 pm |
| 10/10 | North Park           | 6:00 pm |
| 10/17 | at Carthage          | 6:00 pm |
| 10/24 | Wheaton              | 2:00 pm |
| 10/31 | at Illinois Wesleyan | 1:00 pm |
| 11/7  | Augustana            | 1:00 pm |
| 11/14 | Elmhurst             | 1:00 pm |
|       |                      |         |

at Ohio Northorn

1.20 nm

#### 2008 RESULTS

North Central 20, Ohio Northern 3 North Central 49, Benedictine 9 North Central 37, Olivet 7 North Central 31, Millikin 13 North Central 35, North Park 15 North Central 31, Carthage 24 North Central 44, Wheaton 21 North Central 30, Illinois Wesleyan 7 North Central 41, Augustana 28 North Central 35, Elmhurst 28 North Central 44, Thomas More 23 Franklin 38, North Central 28

#### **GAME 10 - MILLIKIN**

#### November 14, 2009 - Frank M. Lindsay Field at 1:00 p.m.

Location - Decatur, Illinois Enrollment - 2,400 President - Douglas E. Zemke Nickname - Big Blue Colors - Blue & White Head Coach - Doug Neibuhr

Coaches Record - 121-75-1 (.491) in 20 years; 47-44-0 (.516) in 13 years

Coaches Phone - (217) 424-3609

2008 Record - 3-7 overall; 1-6 in the CCIW First Meeting - Millikin 7, Augustana 0 in 1920 Last Meeting - Augustana 34, Millikin 13 in 2008 Series Record - Augustana leads 38-30-1

Stadium - Frank M. Lindsay Field Athletic Director - Doug Neibuhr

Sports Information Director - Bryan Marshall Sports Information Director Phone - (217) 362-6429 Sports Information Director email - bmarshall@millikin.edu

Millikin Web Site - www.millikin.edu

#### 2009 SCHEDULE

| 9/5   | Ill. College     | 1:00PM |
|-------|------------------|--------|
| 9/12  | at Loras         | 1:00PM |
| 9/19  | at Albion        | 1:00PM |
| 10/3  | North Central    | 1:00PM |
| 10/10 | at III. Wesleyan | 1:30PM |
| 10/17 | Wheaton          | 1:00PM |
| 10/24 | North Park       | 1:00PM |
| 10/31 | at Carthage      | 6:00PM |
| 11/7  | at Elmhurst      | 1:00PM |
| 11/14 | Augustana        | 1:00PM |

#### 2008 RESULTS

Millikin 38, Illinois College 20 Loras 31, Millikin 14 Millikin 30, Albion 13 North Central 31, Millikin 13 Illinois Wesleyan 42, Millikin 0 Wheaton 37, Millikin 15 Millikin 35, North Park 15 Carthage 17, Millikin 13 Elmhurst 24, Millikin 21 Augustana 34, Millikin 13

## **2008 AUGUSTANA VIKINGS FINAL STATISTICS**

Overall Record: 7-3; CCIW Record: 5-2

|                                | •                               |                |               |             |                                 |               |                  |            |             |            |          |        |
|--------------------------------|---------------------------------|----------------|---------------|-------------|---------------------------------|---------------|------------------|------------|-------------|------------|----------|--------|
| DATE                           | OPPONENT                        | W/L            |               | ATTEND      | INDIVIDUAL STA                  | ATISTIC       | S                |            |             |            |          |        |
| 09/06/08                       | COE                             | W              | 21-6          | 1353        | RUSHING                         | GP At         | t Gaiı           | n Lo       | ss N        | et Av      | /g T[    | )      |
| 09/13/08<br>09/27/08           | GREENVILLE<br>at UW-Platteville | W<br>L         | 30-0<br>9-13  | 873<br>2319 | Tim Podulka                     | 10 113        | 649              | 120        | 0 52        | 29 4.      | _        |        |
| * 10/04/08                     | at Elmhurst                     | W              | 42-6          | 1645        | Josh Galliart                   | 10 121        | 495              | 35         | 46          |            |          |        |
| * 10/11/08                     | #6 WHEATON                      | Ľ              | 14-26         | 2357        | Jake Parke                      | 10 62         | 352              | 7          | 34          |            |          |        |
| * 10/18/08                     | at Illinois Wesleyan            |                | 21-13         | 2000        | Robert Wood                     | 8 28          | 281              | 0          | 28          |            | 0.0 1    |        |
| * 10/25/08                     | at Carthage                     | W              | 40-16         | 1925        | Henry Deters                    | 10 33<br>5 19 | 201<br>131       | 0<br>6     | 20<br>12    |            |          |        |
| * 11/01/08                     | NORTH PARK                      | W              | 52-0          | 722         | Stephen McGough<br>Andy Klink   | 5 19<br>6 14  | 54               | 0          | 54          |            |          |        |
| * 11/08/08                     | at #2 North Centra              |                | 28-41         | 3100        | Mike Kilroy                     | 4 8           | 58               | 6          | 52          |            |          |        |
| * 11/15/08                     | MILLIKIN                        | W              | 34-13         | 362         | David Lee                       | 2 4           | 10               | 0          | 10          |            |          |        |
| * indicates (                  | conference game                 |                |               |             | Tyler Trimberger                | 2 1           | 8                | 0          | 8           | 8.         | 0 0      |        |
| TEAM STATE                     | STICS                           | AUGIE          | OPP           |             | Taylor Joehl                    | 1 2           | 6                | 0          | 6           | 3.0        |          |        |
| SCORING                        |                                 | 291            | 134           |             | Corbett Ball                    | 3 1<br>2 2    | 2<br>2           | 0<br>0     | 2<br>2      | 2.0        |          |        |
| Points Per Gar                 |                                 | 29.1           | 13.4          |             | David Venegoni<br>Alvin Johnson | 1 2           | 2                | 0          | 2           | 1.0<br>1.0 |          |        |
| FIRST DOWNS                    | 5                               | 191            | 175           |             | Jon Hooper                      | 1 1           | 2                | 0          | 2           | 2.0        |          |        |
| Rushing                        |                                 | 119            | 60            |             | TEAM                            | 6 11          | 0                | 33         | -3          |            |          |        |
| Passing                        |                                 | 63<br>9        | 108<br>7      |             | Total                           | 10 422        | 2253             |            |             | )46 4.8    |          |        |
| Penalty<br>RUSHING YAR         | DAGE                            | 2046           | 7<br>929      |             | Opponents                       | 10 302        | 1125             | 5 19       | 6 92        | 29 3.      | 1 7      |        |
| Yards gained r                 |                                 | 2253           | 1125          |             |                                 |               |                  |            |             |            |          |        |
| Yards lost rush                | 9                               | 207            | 196           |             | PASSING                         |               | Effic (          | -          |             |            | Yds      | TD     |
| Rushing Attern                 | •                               | 422            | 302           |             | Tim Podulka                     |               | 144.84 1         |            |             | 68.6       | 1570     | 12     |
| Average Per R                  | ush                             | 4.8            | 3.1           |             | Stephen McGough                 |               | 147.85 9         |            |             | 81.8       | 71       | 1      |
| Average Per G                  | iame                            | 204.6          | 92.9          |             | David Lee                       |               | 144.80           |            |             | 100.0      |          | 0      |
| TDs Rushing                    |                                 | 27             | 7             |             | Jake Parke<br>Andy Klink        |               | -200.0<br>-200.0 |            |             | 0.0<br>0.0 | 0<br>0   | 0      |
| PASSING YARI                   | DAGE                            | 1657           | 2077          |             | Total                           |               | 141.86           |            | 20-11       | 69.1       | 1657     | 13     |
| Att-Comp-Int                   |                                 | 220-152-11     | 352-203-      | 14          | Opponents                       |               | 107.72           |            |             | 57.7       | 2077     | 9      |
| Average Per Pa                 |                                 | 7.5            | 5.9           |             | орронона                        |               |                  |            |             | 0,.,       |          | •      |
| Average Per C<br>Average Per G |                                 | 10.9<br>165.7  | 10.2<br>207.7 |             | RECEIVING                       | GP I          | No. ۱            | Yds        | Avg         | TD         | Long     |        |
| TDs Passing                    | idilic                          | 13             | 9             |             | Jake Parke                      | 10            | 46 4             | 413        | 9.0         | 2          | 26       |        |
| TOTAL OFFEN                    | SF                              | 3703           | 3006          |             | Jason Kwasigroch                |               |                  | 561        | 17.0        | 7          | 69       |        |
| Total Plays                    | -                               | 642            | 654           |             | Matt Downing                    |               |                  | 330        | 11.8        | 0          | 31       |        |
| Average Per P                  | lay                             | 5.8            | 4.6           |             | Henry Deters                    |               |                  | 147        | 7.7         | 2          | 27       |        |
| Average Per G                  | iame                            | 370.3          | 300.6         |             | Josh Galliart                   |               |                  | 43<br>38   | 4.3<br>12.7 | 0<br>0     | 11<br>27 |        |
| KICK RETURN                    |                                 | 29-453         | 48-862        |             | Kyle Hundman<br>Jason Wagner    |               |                  | 35         | 11.7        | 1          | 24       |        |
| PUNT RETURN                    |                                 | 13-136         | 15-137        |             | Corbett Ball                    |               |                  | 18         | 6.0         | 0          | 9        |        |
| INT RETURNS                    |                                 | 14-127         | 11-55         |             | Matt Feece                      |               |                  | 33         | 16.5        | 1          | 23       |        |
| KICK RETURN PUNT RETURN        |                                 | 15.6           | 18.0          |             | David Sally                     |               |                  | 14         | 7.0         | 0          | 12       |        |
| INT RETURN A                   |                                 | 10.5<br>9.1    | 9.1<br>5.0    |             | Chris Green                     |               |                  | 9          | 9.0         | 0          | 9        |        |
| FUMBLES-LOS                    |                                 | 10-6           | 14-9          |             | Robert Wood                     | 8             | 1 8              | 8          | 8.0         | 0          | 8        |        |
| PENALTIES-YA                   |                                 | 49-395         | 52-449        |             | Zach McCullough                 |               |                  | 8          | 8.0         | 0          | 8        |        |
| Average Per G                  |                                 | 39.5           | 44.9          |             | Total                           |               |                  | 1657       | 10.9        | 13         | 69       |        |
| PUNTS-YARDS                    |                                 | 34-1273        | 42-1480       |             | Opponents                       | 10            | 203 2            | 2077       | 10.2        | 9          | 49       |        |
| Average Per P                  | unt                             | 37.4           | 35.2          |             |                                 |               |                  | I          | DAT         | s          | 1        |        |
| Net punt avera                 |                                 | 32.8           | 31.0          |             | SCORING                         | TD            |                  | i<br>Kick  |             | Pass       |          | Points |
|                                | SESSION/GAME                    | 32:27          | 27:33         |             | Jake Parke                      |               |                  | 0-0        | 0-0         | 0-0        | 0        | 72     |
| 3RD-DOWN C                     |                                 | 58/125         | 52/140        |             | Jason Kwasigroch                |               |                  | 0-0        | 0-0         | 0-0        | Ö        | 42     |
| 3rd-Down Pct<br>4TH-DOWN C     |                                 | 46%<br>12/20   | 37%<br>12/29  |             | Tim Podulka                     |               |                  | 0-0        | 1-1         | 0-0        | 0        | 38     |
| 4th-Down Pct                   | ONVERSIONS                      | 60%            | 41%           |             | Phil Prosia                     | 0             | 2-6 2            | 26-30      | 0-0         | 0-0        | 0        | 32     |
| SACKS BY-YAR                   | PDS                             | 20-122         | 10-58         |             | Henry Deters                    |               | 0-0 (            | 0-0        | 0-0         | 0-0        | 0        | 30     |
| MISC YARDS                     |                                 | 4              | 0             |             | Josh Galliart                   |               |                  | 0-0        | 1-1         | 0-0        | 0        | 20     |
| TOUCHDOWN                      | S SCORED                        | 40             | 16            |             | Stephen McGough                 |               |                  | 0-0        | 0-0         | 0-0        | 0        | 12     |
| FIELD GOALS-                   | -ATTEMPTS                       | 4-9            | 9-14          |             | Andy Klink                      |               |                  | 0-0<br>c 7 | 0-0         | 0-0        | 0        | 12     |
| ON-SIDE KICK                   | (S                              | 2-2            | 0-0           |             | Ryan Gibbons                    |               |                  | 6-7<br>n-n | 0-0         | 0-0        | 0<br>0   | 9<br>6 |
| RED-ZONE SC                    |                                 | 33-42 79%      | 20-27 74      |             | Matt Feece<br>Jason Wagner      |               |                  | 0-0<br>0-0 | 0-0<br>0-0  | 0-0<br>0-0 | 0        | 6      |
| RED-ZONE TO                    |                                 | 29-42 69%      | 13-27 48      |             | Robert Wood                     |               |                  | 0-0        | 0-0         | 0-0        | 0        | 6      |
| PAT-ATTEMPTS                   | 5                               | 33-38 87%      | 11-14 79      | %           | Kory Blair                      |               |                  | 1-1        | 0-0         | 0-0        | 0        | 4      |
| ATTENDANCE                     | or Came                         | 5667<br>5/1133 | 10989         |             | Jack Madden                     |               |                  | 0-0        | 0-0         | 0-0        | 1        | 2      |
| Games/Avg Pe<br>Neutral Site G |                                 | 5/1133         | 5/2198        |             | Total                           | 40            | 4-9 3            | 33-38      | 2-2         | 0-0        | 1        | 291    |
| recutal Site G                 | umc30/0                         |                |               |             | Opponents                       | 16            | 9-14 1           | 11-14      | 0-1         | 0-1        | 0        | 134    |

SCORE BY QUARTERS

Augustana Opponents 1st 2nd 3rd 4th Total 83 69 47 92 - 291 29 37 43 25 - 134

| PUNT RETURNS      | No.      | Yds Av               | g TD   | Lo             | ng          |      | PUNTING                             | No | . Yds | 1    | Avg Lo  | ng  | тв   | FC    | 120      | Blkd       |
|-------------------|----------|----------------------|--------|----------------|-------------|------|-------------------------------------|----|-------|------|---------|-----|------|-------|----------|------------|
| Jake Parke        | 8        | 101 12               | .6 0   | 44             |             |      | Josh Galliart                       | 16 | 574   |      | 35.9 58 |     | 0    | 4     | 5        | 0          |
| Robert Wood       | 3        | 35 11                | .7 0   | 19             |             |      | Andy Klink                          | 15 | 617   |      | 41.1 52 |     | 1    | 1     | 6        | 0          |
| Andrew Rosset     | 1        | 0.0                  | 0 0    | 0              |             |      | David Lee                           | 2  | 82    |      | 41.0 56 |     | 0    | 0     | 1        | 0          |
| Danny Hess        | 1        | 0 0.0                | 0 0    | 0              |             |      | TEAM                                | 1  | 0     |      | 0.0     |     | 0    | 0     | 0        | 1          |
| Total             |          | 136 10               |        | 44             |             |      | Total                               | 34 | 1273  |      | 37.4 58 |     | 1    | 5     |          | 1          |
| Opponents         | 15       | 137 9.               |        | 18             |             |      | Opponents                           | 42 | 1480  |      | 35.2 57 |     | 2    | 12    | 8        | 1          |
| KICK RETURNS      | No.      | Yds Av               | g TD   | Lo             | ng          |      | KICKOFFS                            | No | . Yds |      | Avg TB  | ОВ  | Retr | n Net | t YdL    | n          |
| Jake Parke        | 17       | 315 18               | .5 0   | 38             | _           |      | Phil Prosia                         | 50 | 2783  | 3    | 55.7 1  | 2   |      |       |          |            |
| Kyle Hundman      | 4        | 68 17                | .0 0   | 22             |             |      | Kory Blair                          | 2  | 108   |      | 54.0 0  | 0   |      |       |          |            |
| Henry Deters      | 4        | 42 10                | .5 0   | 17             |             |      | Total                               | 52 | 2891  |      | 55.6 1  | 2   | 862  | 38.6  | 31       |            |
| Eric Meyer        | 2        | 20 10                | .0 0   | 20             |             |      | Opponents                           | 35 | 1952  | 2    | 55.8 3  | 3   | 453  | 41.1  | 28       |            |
| Tim O'Shea        | 1        | 8 8.0                | 0 0    | 8              |             |      | • •                                 |    |       |      |         |     |      |       |          |            |
| Brad Monier       | 1        | 0 0.0                | 0 0    | 0              |             |      | ALL PURPOSE                         | G  | Rush  | Rec  | PR      | KOF | IR   |       | Tot      | Avg        |
| Total             | 29       | 453 15               | .6 0   | 38             |             |      | Jake Parke                          | 10 | 345   | 413  | 101     | 315 | 0    |       | 1174     | 117.4      |
| Opponents         |          | 862 18               |        | 52             |             |      | Jason Kwasigroch                    | 10 |       | 561  | 0       | 0   | Ō    |       | 561      | 56.1       |
| орронона          |          |                      |        |                |             |      | Tim Podulka                         |    | 529   | 0    | 0       | 0   | 0    |       | 529      | 52.9       |
| INTERCEPTIONS     | No.      | Yds Av               | a TD   | Lo             | na          |      | Josh Galliart                       |    | 460   | 43   | Õ       | Ô   | Õ    |       | 503      | 50.3       |
| Billy Lynch       |          | 63 15                | _      | 29             | 9           |      | Henry Deters                        |    | 201   | 147  | 0       | 42  | 0    |       | 390      | 39.0       |
| John Mago         | -        | 12 4.0               |        | 12             |             |      | Matt Downing                        | 10 |       | 330  | 0       | 0   | Ö    |       | 330      | 33.0       |
| Andrew Schweitzer |          | 13 6.5               |        | 8              |             |      | Robert Wood                         |    | 281   | 8    | 35      | 0   | Ö    |       | 324      | 40.5       |
| Brad Monier       |          | 11 11                |        | 11             |             |      |                                     |    | 125   | 0    | 0       | 0   | 0    |       | 125      | 25.0       |
| Jeremy Smith      |          | 17 17                |        | 17             |             |      | Kyle Hundman                        |    | 0     | 38   | 0       | 68  | 0    |       | 106      | 17.7       |
| Aaron Setchell    |          | 0 0.0                |        | 0              |             |      | Billy Lynch                         | 10 |       | 0    | 0       | 0   | 63   |       | 63       | 6.3        |
| Wyatt Brieser     |          | 0 0.0                |        | 0              |             |      | Andy Klink                          |    | 54    | 0    | 0       | 0   | 0    |       | 54       | 9.0        |
| Eric Meyer        |          | 11 11                |        | 11             |             |      | Mike Kilroy                         |    | 52    | 0    | 0       | 0   | 0    |       | 52       | 13.0       |
| Total             |          | 127 9.               |        | 29             |             |      | Jason Wagner                        |    | 0     | 35   | 0       | 0   | 0    |       | 35       | 8.8        |
| Opponents         |          | 55 5.0               |        | 29             |             |      | Matt Feece                          |    | 0     | 33   | 0       | 0   | 0    |       | 33       | 11.0       |
| Орропень          | 11       | JJ J.                | 0      | 21             |             |      | Eric Meyer                          |    | 0     | 0    | 0       | 20  | 11   |       | 33<br>31 | 3.1        |
| TOTAL OFFENSE     | G Dla    | ys Rush              | Dace   | Total          | Avg/G       |      | Corbett Ball                        |    | 2     | 18   | 0       | 0   | 0    |       | 20       | 6.7        |
| Tim Podulka       | 10 317   | •                    |        | 2099           | 209.9       |      | Jeremy Smith                        |    | 0     | 0    | 0       | 0   | 17   |       | 20<br>17 | 4.2        |
| Josh Galliart     | 10 317   |                      | 0      | 460            | 46.0        |      | David Sally                         | 3  | 0     | 14   | 0       | 0   | 0    |       | 14       | 4.7        |
| Jake Parke        | 10 121   | 345                  | 0      | 345            | 34.5        |      | Andrew Schweitzer                   |    | 0     | 0    | 0       | 0   | 13   |       | 13       | 1.4        |
| Robert Wood       | 8 28     | 281                  | 0      | 281            | 35.1        |      | John Mago                           | 10 | -     | 0    | 0       | 0   | 12   |       | 12       | 1.2        |
| Henry Deters      | 10 33    | 201                  | 0      | 201            | 20.1        |      | Brad Monier                         |    | 0     | 0    | 0       | 0   | 11   |       | 11       | 1.4        |
| Stephen McGough   | 5 30     | 125                  | 71     | 196            | 39.2        |      | David Lee                           | -  | 10    | 0    | 0       | 0   | 0    |       | 10       | 5.0        |
|                   | 6 15     | 54                   | 0      | 54             |             |      |                                     |    | 0     | 9    | 0       | 0   | 0    |       | 9        |            |
| Andy Klink        | 4 8      | 5 <del>4</del><br>52 | 0      | 5 <del>4</del> | 9.0<br>13.0 |      | Chris Green                         |    | 0     | 8    | 0       | 0   | 0    |       | 9<br>8   | 3.0<br>8.0 |
| Mike Kilroy       | 2 7      | 10                   | 16     | 26             | 13.0        |      | Zach McCullough<br>Tyler Trimberger | _  | 8     | 0    | 0       | 0   | 0    |       | 8        | 4.0        |
| David Lee         | 2 /      | 8                    | 0      | 8              | 4.0         |      | Tim O'Shea                          |    | 0     | 0    | 0       | 8   | 0    |       | o<br>8   | 8.0        |
| Tyler Trimberger  |          |                      |        |                |             |      |                                     |    |       |      | •       |     | •    |       |          |            |
| Taylor Joehl      | 1 2      | 6                    | 0      | 6              | 6.0         |      | Taylor Joehl                        |    | 6     | 0    | 0       | 0   | 0    |       | 6        | 6.0        |
| Alvin Johnson     | 1 2      | 2                    | 0<br>0 | 2              | 2.0         |      | David Venegoni                      |    | 2     | 0    | 0       | 0   | 0    |       | 2        | 1.0        |
| David Venegoni    | 2 2      | 2                    | -      | 2              | 1.0         |      | Alvin Johnson                       |    | 2     | 0    | 0       | 0   | 0    |       | 2        | 2.0        |
| Corbett Ball      | 3 1      | 2                    | 0      | 2              | 0.7         |      | Jon Hooper                          |    | 2     | 0    | 0       | 0   | 0    |       | 2        | 2.0        |
| Jon Hooper        | 1 1      | 2                    | 0      | 2              | 2.0         |      | TEAM                                |    | -33   | 0    | 0       | 0   | 0    |       | -33      | -5.5       |
| TEAM              | 6 11     | -33                  | 0      | -33            | -5.5        |      | Total                               |    | 2046  | 1657 |         | 453 | 12   |       | 4419     | 441.9      |
| Total             | 10 642   |                      | 1657   | 3703           | 370.3       |      | Opponents                           | 10 | 929   | 2077 | 137     | 862 | 55   | 4     | 4060     | 406.0      |
| Opponents         | 10 654   | 929                  | 2077   | 3006           | 300.6       |      |                                     |    |       |      |         |     |      |       |          |            |
| FIELD GOALS       | M-A Pct  |                      |        |                |             |      |                                     |    |       |      |         |     |      |       |          |            |
| Gibbons, Ryan     | 1-2 50.0 | 0-0 1-2              | 0-0    | 0-0            | 0-0         | 20 1 |                                     |    |       |      |         |     |      |       |          |            |

 Gibbons, Ryan
 1-2
 50.0
 0-0
 1-2
 0-0
 0-0
 0-0
 20
 1

 Prosia, Phil
 2-6
 33.3
 0-0
 1-1
 1-5
 0-0
 0-0
 31
 0

 Blair, Kory
 1-1
 100.0
 0-0
 1-1
 0-0
 0-0
 0-0
 22
 0

| FG SEQUENCE          | Augustana | Opponents           |
|----------------------|-----------|---------------------|
| Coe                  | 26        | 40,22               |
| Greenville           | (20)      | _                   |
| UW-Platteville       | 32        | (39),(31)           |
| Elmhurst             | -         | _                   |
| Wheaton              | 37        | (47),(21),(21),(40) |
| Illinois Wesleyan    | 37        | (37),(25)           |
| Carthage             | (31),(28) | (27)                |
| North Park           | (22)      | -                   |
| North Central (Ill.) | 33        | 37                  |
| Millikin             | _         | 50 37               |

Numbers in (parentheses) indicate field goal was made.

## **2008 AUGUSTANA VIKINGS DEFENSIVE STATISTICS**

|                          |    | 1        | Tack     | les      |        | Sacks- | l Dace | Dof | -Fumble | se- l     | Blkd |     |
|--------------------------|----|----------|----------|----------|--------|--------|--------|-----|---------|-----------|------|-----|
| <b>DEFENSIVE LEADERS</b> | GD | Solo     | Ast      | Total    | TFL    | No     |        |     | Rcv-Yds | ر۔≈<br>FF |      | Saf |
| Eric Meyer               | 10 | 54       | 25       | 79       | 2.0-9  |        | 1-11   | 4   | RCV-1U5 |           |      | Sai |
| Billy Lynch              | 10 | 51       | 23<br>19 | 79<br>70 | 2.0-5  | •      | 4-63   | 5   | 1-0     | 1         | 2    | •   |
|                          |    | 29       | 25       | 70<br>54 |        | 2.0-19 | 1-03   |     | 1-0     | 1         | 2    | •   |
| Wyatt Brieser            | 9  | 29<br>36 |          | 45       | 2.0-11 |        | 3-12   | 1   | •       | 1         | •    | •   |
| John Mago                | 10 |          | 9        |          |        | •      |        | 4   | •       | •         | •    | •   |
| Andrew Schweitzer        | 9  | 31       | 6        | 37       | 1.0-1  |        | 2-13   | 1   | •       | •         | •    | •   |
| Eric Smith               | 10 | 18       | 16       | 34       | 6.5-50 |        |        |     |         | •         | •    |     |
| Aaron Setchell           | 10 | 20       | 14       | 34       | 1.0-3  | 1.0-3  | 1-0    | 1   | 1-0     |           | •    |     |
| Brad Monier              | 8  | 18       | 11       | 29       | •      | •      | 1-11   | 3   | •       | 1         | •    |     |
| Preston Jones            | 10 | 18       | 11       | 29       | 0.5-1  |        | •      | 3   | •       | •         | 1    |     |
| Jake Snider              | 9  | 24       | 4        | 28       | 6.5-24 | 3.0-19 |        |     | 1-0     | 2         |      |     |
| Ben Hall                 | 9  | 19       | 9        | 28       |        |        |        | 3   | •       |           |      |     |
| Danny Hilby              | 10 | 14       | 7        | 21       | 1.0-0  |        |        | 1   | 2-0     |           |      |     |
| Adam Krejci              | 10 | 11       | 8        | 19       | 3.5-13 | 3.5-13 |        |     |         |           |      |     |
| Curt Perschnick          | 7  | 10       | 1        | 11       | 2.0-6  |        |        | 2   | 1-0     |           |      |     |
| Cody Wickenhauser        | 6  | 8        | 3        | 11       | 1.0-1  |        |        |     |         |           |      |     |
| Mack Gray                | 4  | 10       |          | 10       | 1.0-1  |        |        |     |         |           |      |     |
| Andrew Rosset            | 7  | 7        | 3        | 10       |        |        |        |     | 1-0     | 1         | 2    |     |
| Brandon Holl             | 3  | 2        | 6        | 8        | _      |        | _      |     |         |           | _    | _   |
| Hudson Wikoff            | 5  | 4        | 4        | 8        | 1.0-2  |        | -      |     |         | -         |      |     |
| Danny Hess               | 5  | 4        | 1        | 5        | 1.0 _  | •      | •      | 1   | •       | •         | •    | •   |
| Kevin Day                | 4  | 3        | 2        | 5        | •      | •      | •      | -   | •       | •         | •    | •   |
| Jimmy Hallene            | 3  | 2        | 2        | 4        | •      | •      | •      | •   | •       | •         | •    | •   |
| Jeremy Smith             | 4  | 3        | 1        | 4        | •      | •      | 1-17   | •   | •       | •         | •    | •   |
| Jason Wagner             | 4  | 2        | 1        | 3        | •      | •      | 1-17   | •   | •       | •         | •    | •   |
| _                        |    | 2        | 1        |          | •      | •      | •      | •   |         | •         | •    | •   |
| Henry Deters             | 10 |          | 1        | 3        |        |        | •      | •   | 1-0     | •         | •    | •   |
| Pete Schimeck            | 3  | 2        | 1        | 3        | 1.0-1  | 1.0-1  | •      | •   | •       | •         | •    | •   |
| Adam Devine              | 4  | 3        |          | 3        | •      | •      | •      |     | •       | •         | •    |     |
| Jeff Daisy               | 2  |          | 2        | 2        | •      |        |        |     | •       | •         |      |     |
| Tim Podulka              | 10 | 2        | •        | 2        |        |        |        |     |         | •         |      |     |
| Brandan McAtee           | 3  | 1        | 1        | 2        |        |        |        |     |         |           |      |     |
| Alfonso Herrera          | 3  | 2        |          | 2        | 1.0-6  | 1.0-6  | •      |     |         |           |      |     |
| Tommy Harvey             | 1  | 2        |          | 2        | 1.0-6  | 1.0-6  |        |     | •       |           |      |     |
| Pat Young                | 1  |          | 1        | 1        |        |        |        |     |         |           |      |     |
| Casey Russell            | 2  | 1        |          | 1        | 1.0-5  | 1.0-5  |        | 1   |         |           |      |     |
| Jack Madden              | 1  | 1        |          | 1        | 1.0-8  |        |        |     |         |           |      | 1   |
| Matt Franzen             | 1  | 1        |          | 1        |        |        |        |     | •       |           |      |     |
| Andy Klink               | 6  | 1        |          | 1        |        |        |        |     |         |           |      |     |
| Josh Galliart            | 10 | 1        |          | 1        |        |        |        |     |         |           |      |     |
| Tyler Trimberger         | 2  |          | 1        | 1        |        |        |        |     |         |           |      |     |
| Phil Prosia              | 10 | 1        |          | 1        |        |        | _      |     |         |           |      |     |
| Matt Downing             | 10 | 1        | _        | 1        | _      |        | _      |     |         |           | _    | _   |
| Zach Anderson            | 2  | _        | 1        | 1        | •      | -      | -      | •   | •       | -         | •    | •   |
| Jason Kwasigroch         | 10 | 1        | -        | 1        | •      | •      | •      | •   | •       | •         | •    | •   |
| Matt Mencarini           | 3  | 1        | •        | 1        | •      | •      | •      | •   | •       | •         | •    | •   |
| Ryan Gibbons             | 4  | 1        | •        | 1        | •      | •      | •      | •   | •       | •         | •    | •   |
| Bennett Welser           | 1  | 1        | •        | 1        | •      | •      | •      | 1   | •       | •         | •    | •   |
| TM TEAM                  | 6  | •        | 1        | 1        | •      | •      | •      | т   | •       | •         | •    | •   |
|                          |    | 422      |          |          | 41 170 | 20 122 | 1/ 127 | 21  |         |           |      |     |
| Total                    | 10 | 422      | 197      | 619      |        | 20-122 | 14-127 |     | 8-0     | 6         | 5    | 1   |
| Opponents                | 10 | 441      | 206      | 647      | 41-168 | TO-28  | 11-55  | 15  | 6-0     | 5         | 3    | •   |

#### GALLANT EFFORT FALLS JUST SHORT AGAINST WEST GEORGIA

Buoyed by a 9-1 season in 1981 which included the first perfect (9-0) regular season since 1934; the first College Conference of Illinois & Wisconsin football title since 1975 and just the second NCAA Division III playoff appearance in school history, hopes were high for the Vikings heading into 1982. A bevy of starters returned and head coach Bob Reade's charges did not disappoint.

With a stifling defense that allowed just 8.1 points per game and 80.1 yards rushing per contest combined with the multiple talents of quarterback Lance Hofer, Augustana won 11 straight games before falling to West Georgia. The Vikings dropped a 14-0 decision to the Braves in a defensive struggle in the 1982 Stagg Bowl for the national title.

Hofer, who had played for Reade at J.D. Darnall High School in Geneseo and led the Maple Leafs

#### THE VIKINGS IN 1982

- \*Augustana 34, Carroll 8
- \*Augustana 37, Wheaton 0
- \*Augustana 34, Illinois Wesleyan 7
- \*Augustana 20, Carthage 0
- \*Augustana 49, Millikin 0
- \*Augustana 33, North Central 6 Augustana 35, Olivet Nazarene 13
- \*Augustana 27, Elmhurst 13
- \*Augustana 35, North Park 6
- !Augustana 28, Baldwin-Wallace 22 @Augustana 14, St. Lawrence 0
- #West Georgia 14, Augustana 0
- \* CCIW game
- ! NCAA quarterfinal
- @ NCAA semifinal
- # Amos Alonzo Stagg Bowl

to two state championships, was a rugged left hander. He passed for 945 yards and rushed for 527 during the 1982 season. He ran for 15 touchdowns and threw for nine and was nicked for just two interceptions. He was an easy choice for the CCIW "Offensive Player of the Year".

While Hofer and his mates were moving the ball and scoring points, his teammates on the defensive side of the ball were nearly immovable. With linebackers Jon Kuperus and Pete Kasap leading the way, the Vikings allowed an average of just 2.4 yards per carry rushing. The secondary stepped up and intercepted 27 passes as well. Four times during the season the Blue & Gold shut out opponents and only three times did Augustana allow more than double figures. That defense and an offense that would average 274.7 yards per game rushing carried the Vikings to another perfect 9-0 regular season and into the NCAA Division III playoffs for the second straight year.

Once in the playoffs, the first task was a formidable one as Augustana drew number one ranked Baldwin-Wallace on the Yellow Jackets fabled "Magic Carpet" at George Finnie Stadium in Berea, Ohio. Led by Hofer, junior halfback Craig Allison and sophomore wingback Ron Nelson, the Vikings offense battered what had been the number one ranked defense in the nation for 321 yards. That led the way for a 28-22 victory.

One week later the Vikings hosted St. Lawrence at Rock Island Public Schools Stadium and a large crowd witnessed a hard-hitting defensive struggle. Allison scored on a four yard run early

in the fourth quarter. Later in the stanza, St. Lawrence was driving for what could have been the tying score when cornerback Doug McCoy picked off a pass and returned it 92 yards for a touchdown with less than two minutes remaining to seal the 14-0 victory.

That shutout put Augustana in the Amos Alonzo Stagg Bowl and the largest crowd in NCAA Division III championship history (estimated at 10,000) watched a titanic defensive struggle. West Georgia scored on a 71 yard pass with just :19 left in the second quarter for the first score and then tallied with 1:17 left in the game to seal the 14-0 victory.



Quarterback Lance Hofer won CCIW MVP honors and led the Vikings to the Amos Alonzo Stagg Bowl in 1982.



1982 AUGUSTANA VIKINGS - 11-1 overall - 2nd place NCAA Division III - CCIW Champions at 8-0 - 22 straight regular season victories in a row - Captains: Pete Vernon, Lance Hofer, Jon Kuperus & Don Eli.

#### THE YEAR OF THE COMEBACK AS PENNEY TO SINGBUSH NETS FIRST TITLE

One thing about that first championship - it wasn't easy.

It wasn't easy when quarterback Jay Penney had to drive his team 54 yards with less than two minutes to play and the Vikings out of timeouts to win a hard-fought 23-16 regular season game against Elmhurst.

It wasn't easy when Penney had to bring his team from behind in the first round of the playoffs on a mud-splattered Ericson Field. The Vikings beat Adrian 22-21 with Penney scoring the decisive two-point conversion with just 3:01 left in the game.

#### THE VIKINGS IN 1983

- \*Augustana 42, Carroll 14
- \*Augustana 47, Wheaton 12
- \*Augustana 21, Illinois Wesleyan 16
- \*Augustana 28, Carthage 7
- \*Augustana 35, Millikin 14
- \*Augustana 26, North Central 6 Augustana 56, Olivet Nazarene 7
- \*Augustana 23, Elmhurst 16
- \*Augustana 35, North Park 16
- ! Augustana 22, Adrian 21
- @Augustana 21, Wisconsin-LaCrosse 15
- #Augustana 21, Union 17
- \* CCIW game
- ! NCAA quarterfinal
- @ NCAA semifinal
- # A.A. Stagg Bowl

And it certainly wasn't easy when Penney had to rally his team from a 17-7 deficit late in the fourth quarter of the Amos Alonzo Stagg Bowl. Augustana scored two late touchdowns to secure the NCAA Division III title with a 21-17 win over Union College in Kings Island, Ohio.

While there are a multitude of factors why Augustana won the 1983 national championship, one of the biggest reasons was a passing combination that dated back to junior high school. Penney, the cool, hard-nosed veteran signal caller, hooked up with his former schoolboy teammate Norm Singbush every time things looked bleak.

It was Singbush who caught the seven-yard pass from Penney to pull out the Elmhurst game. It was Singbush who caught the seven-yard scoring toss from Penney to win the Adrian game. And yes, it was Singbush who hauled in the two-yard pass from Penney to win the Union game.


On a team that averaged 300 yards per game on the ground and boasted two 1,000 yard rushers (halfback Craig Allison and wingback George Velasquez), it was a quarterback who would pass for less than 600 yards and a tight end who would catch absolutely anything thrown his way that eventually made the 1983

Augustana Vikings the champions of NCAA Division III.

Reade's team went 12-0 on the year and for the third straight season put together an undefeated regular season. Reade was chosen national Coach of the Year and tackle Kurt Kapischke, linebacker Pete Kasap, runningback Craig Allison and defensive back Doug McCoy all earned All-American honors.



Moments before he completed the winning touchdown pass to Norm Singbush that clinched the NCAA national championship, quarterback Jay Penney (#6) confers with head coach Bob Reade (stocking cap), assistant Tom Schmulbach and fullback Bob Barnes.



1983 AUGUSTANA VIKINGS - 12-0 overall - NCAA DIVISION III National Champions - CCIW Champions at 8-0 - 31 straight regular season victories - 27 straight conference wins - Captains: Jay Penney, Pete Kasap, Doug McCoy, Craig Allison.

#### THE KIDS WIN A TITLE WITH SEVEN SOPHOMORES IN THE STARTING LINEUP

There was no logical reason why Augustana should have repeated its national title in 1984. Head coach Bob Reade started seven sophomores and had 11 first year starters in the lineup when the season kicked off in September.

Win the national championship is exactly what the Vikings did, however. They compiled a perfect 12-0 record for the second consecutive season.

They did it with a fearsome defense despite the fact that seven of the starters on that unit were new.

They did it with a bruising, ball control offense despite the fact that four of the starters were sophomores.

#### THE VIKINGS IN 1984

- \*Augustana 47, North Park 6
- \*Augustana 31, Carroll 0
- \*Augustana 45, Wheaton 14
- \*Augustana 35, Illinois Wesleyan 21
- \*Augustana 56, Carthage 7
- \*Augustana 19, Millikin 16
- \*Augustana 28, North Central 0
  Augustana 28, Illinois Benedictine 7
- \*Augustana 21, Elmhurst 0
- ! Augustana 14, Dayton 13
- @ Augustana 23, Union 6
- # Augustana 21, Central of Iowa 12
- \* CCIW game
- ! NCAA quarterfinals
- @ NCAA semifinals
- # A.A. Stagg Bowl

But mostly they did it because they had fun playing the game as Reade so succinctly pointed out. "We were just a bunch of young kids who listened well and played hard all of the time."

Oh, there were some veterans like All-Americans Greg King, Norm Singbush, Ron Nelson and Joe Wheeler, but mostly it was the performance of sophomores Brad Price, Kirk Bednar, Mike Gray, Lynn Thomsen and Troy Westerman who spearheaded the charge.

The new faces in the lineup proved to be invaluable in keeping the rest of the team from resting on its laurels of a year before.

It took a while for the defense to get the hang of things but in the last six games the Vikings allowed just 38 points. After breezing though the regular season with a 9-0 record, the fourth straight dating back to 1981, the Blue & Gold beat Dayton 14-13 in a slugfest in the first round of the playoffs. In the second round the Union Dutchmen came into Rock Island looking for revenge from the 1983 championship game. Instead of revenge, Union got a 23-6 dismantling as an aroused Augustana defense intercepted a school record seven passes.

In the Stagg Bowl, Nelson gained 155 yards and scored three touchdowns. The defense allowed just 18 yards rushing as

Augustana defeated Central of Iowa 21-12 and the Vikings were champions once again.

Nelson was the workhorse of the offense from his fullback position and Price added a breakaway threat from his halfback position. They both wen over 1,000 yards on the season. Senior Joe Wheeler was the leader from his linebacker position and won the CCIW Most Valuable Defensive Player award. Center Greg King was selected as the CCIW's Most Valuable Offensive Player despite playing on the offensive line.



Captains Greg King (63) and Joe Wheeler (86) stand on the steps of the College Football Hall of Fame after the Vikings won the 1984 NCAA Division III national title with a 21-12 victory over Central of Jowa.



1984 AUGUSTANA VIKINGS - 12-0 overall - NCAA DIVISION III National Champions - CCIW Champions at 8-0 - 40 straight regular season victories - 35 straight conference wins - Overall winning streak of 34 games - Captains: Joe Wheeler, Greg King.

#### THE LUCKY THIRTEEN - VIKINGS PUSH WIN STREAK TO 37 STRAIGHT

The NCAA expanded the division III playoffs to 16 teams in 1985, instead of the previous total of eight. It didn't really make any difference to veteran head coach Bob Reade, however, as his Augustana Vikings ripped off a perfect 13-0 record en route to a third straight national championship. In the process the Vikings moved their winning streak to 37 in a row.

That is not to say that 1985 did not have its anxious moments. The most nervewracking occurred on September 28 at McCully Field in Wheaton, Illinois when starting quarterback Kirk Bednar went

#### THE VIKINGS IN 1985

- \*Augustana 21, North Park 7
- \*Augustana 50, Carroll 0
- \*Augustana 26, Wheaton 14
- \*Augustana 30, Illinois Wesleyan 7
- \*Augustana 38, Carthage 8
- \*Augustana 9, Millikin 3
- \*Augustana 28, North Central 0
  Augustana 41, Illinois Benedictine 3
- \*Augustana 35, Elmhurst 0
- %Augustana 26, Albion 10
- ! Augustana 21, Mount Union 14 @Augustana 14, Central of Iowa 7
- #Augustana 20, Ithaca 7
- \* CCIW game
- % NCAA first round
- ! NCAA quarterfinal
- @ NCAA semifinal
- # A.A. Stagg Bowl

down with a season ending knee injury.

The Vikings won that game 26-14 and left the field not knowing what they would do at the quarterback position. After two games of tinkering, Reade finally tapped little known sophomore Greg Wallace to handle the signal calling duties. Wallace had not even gone out for football in 1984, concentrating instead on basketball and baseball. He was not big nor did he possess the strongest throwing arm. He did have the one ability that Reade always put first when searching for quarterbacks. What he could do, and do very well, was win football games. He proved his worth immediately as he threw a touchdown pass in a 9-3 Homecoming win over Millikin in just his second start and then proceeded to get better each week.

With a new quarterback, Reade relied on his vaunted ground game and the Viking runners went wild. Junior Brad Price went over the 1,000 yard mark for the second season in a row and fullback Shane Mc-Cormick and wingbacks Bob Guerrieri and Dennis Fraikes all picked up yardage in big chunks.


The defense was once again outstanding as senior strong safety Mark Long led the

way en route to an All-American season.

In the NCAA Playoffs, Augustana beat Albion 26-10 in the first round and then survived a scare by Mount Union in the second round before winning 21-14. In the semifinals the Vikings held off revenge minded Central of Iowa 14-7 and then dusted off Ithaca 20-7 for the title.



Just one year earlier Greg Wallace had not even gone out for football. When returning starter Kirk Bednar went down for the season with a knee injury in the third game, however, Wallace took over and went on to lead the Vikings to a 13-0 record and the 1985 NCAA Division III national title.



1985 AUGUSTANA VIKINGS - 13-0 overall - NCAA DIVISION III National Champions - CCIW Champions at 8-0 - 49 straight regular season victories - 43 straight conference wins - Overall winning streak of 37 games - Captains: Robert Woolridge, Steve Sanders, Tim Holmstrom.

#### SIMPLY PUT - THE BEST EVER AS SENIORS END CAREER UNBEATEN WITH FOUR RINGS

As the final gun sounded to end the 1986 Amos Alonzo Stagg Bowl the seniors on the Augustana College football team became a part of history. They walked off the field at Phenix City Municipal Stadium in Phenix City, Alabama knowing that they accomplished a feat that can never be topped.

When tri-captains Troy Westerman, Lynn Thomsen and Brad Price picked up the NCAA Division III national championship trophy, it marked the first time collegiate football history that one class had a hand in four straight national titles. The Vikings lost in the 1982 Amos Alonzo Stagg Bowl to West Georgia by a score of 14-0. That would be the last time that Augustana would taste defeat until November 28, 1987.

In 1983 the Vikings went 12-0 and beat Union

#### THE VIKINGS IN 1986

- \*Augustana 0, Elmhurst 0 (tie)
- \*Augustana 55, North Park 7 \*Augustana 42, Carroll 7
- \*Augustana 18, Wheaton 17
- \*Augustana 44, Illinois Wesleyan 7
- \*Augustana 49, Carthage 0
- \*Augustana 12, Millikin 2
- \*Augustana 56, North Central 0 Augustana 42, Macmurray 6 %Augustana 34, Hope 10
- !Augustana 16, Mount Union 7 @Augustana 41, Concordia 7
- #Augustana 31, Salisbury State 3 - CCIW game
- % NCAA first round
- ! NCAA quarterfinal
- @ NCAA semifinal
- # A.A. Stagg Bowl

of New York 21-17 for the title. In 1984 Augustana went 12-0 once again and this time beat Central of Iowa 21-12 for the title. The record moved to 13-0 in 1985 as the Vikings beat Ithaca of New York by a score of 20-7 for the crown. In 1986 Augie smashed Salisbury State 31-3 in the championship game to cap a 12-0-1 season.

The seniors totaled 14 on the 1986 team and they had a hand in a record that can only grow in magnitude. A shocking 0-0 tie to Elmhurst to open the 1985 season was the difference between a 50 game winning streak and a 50 game unbeaten string. No school in college football history has ever sent an entire class through all four years with national championships.

Once again head coach Bob Reade used his usual combination of a punishing rushing attack mixed with a smothering defense to lead the Vikings to a sixth straight undefeated regular season. Price led the Augustana offense for the third year in a row from his halfback position. He picked up 1,218 yards on 226 carries and scored 18 touchdowns for a total of 108 points. His rushing total was his third straight year over 1,000 yards and he finished his career as the school's second leading rusher with 3,399 yards and second leading scorer with 210 points.

A young offensive line continued to jell as the season went along and by year's end the Vikings were averaging 286.3 yards per game rushing and 33.9 points per game. While it took the offense a few games to get into the groove, the defense never missed a beat. Starting a total of seven seniors, this unit allowed a total of just 73 points, which averaged out to 5.6 per game.

In four playoff games against the finest teams in the nation, Augustana allowed a total of just 27 points. Running against the Vikings was virtually impossible as opponents could gain just 331 yards on 398 attempts for an average of 0.8 yards per carry. Passing was equally dangerous as Augustana defenders intercepted 42 passes.

Tackle Lynn Thomsen anchored the defense as he had been doing for four years. Thomsen started all 50 games of his Augustana career and came away with a career record of 49-0-1 as a starter.



Brad Price ended his career with over 3.000 yards and was the Most Valuable Player in the 1986 Stagg Bowl after he rushed for 169 yards and scored three touchdowns in a 31-3 win over Salisbury State.



1986 AUGUSTANA VIKINGS - 12-0-1 overall - NCAA DIVISION III National Champions - CCIW Champions at 7-0-1 - 58 straight regular season games without a loss - 43 game conference unbeaten streak - Overall unbeaten streak of 50 games - Seniors complete career without a loss - Captains: Lynn Thomsen, Brad Price, Troy Westerman.

#### THE PLAYOFF YEARS

#### 1976

Although Joe Thompson had one of the greatest seasons in Augustana school history, rushing for a still standing school record of 1,290 yards on 274 attempts, it was a 39 yard field goal by a kicker who was not even used on extra points which may have provided the margin for this first ever playoff appearance for the Vikings. Ben Newcomb was in his eighth year as the Augustana head coach and his team went 7-2 in the regular season and placed second in the CCIW after winning the title a year earlier.



Quarterback Butch Necastro (#17) and runningback Joe Thompson (#26) led the Augustana offense in the Vikings run to the 1976 playoffs.

Although the season ended with a crushing 46-7 defeat to eventual champion St. John's in the first round of the NCAA Division III playoffs, it was still a historic first for the Blue & Gold. Sophomore place-kicker Dave Johnson scored his only three points of the entire season when he connected on a 39-yard field goal against Illinois Wesleyan in the season finale in Bloomington. The Vikings beat the Titans 16-13 and it was Johnson's field goal, which came with 10:25 left in the third quarter, which gave his team its first lead of the game at 10-7. Thompson scored with 5:44 left to make it 16-7 and then Wesleyan tallied with 1:06 left in the game to make it 16-13.

That victory was enough to allow Newcomb's team to make the playoffs for the first time in school history but offensively this year belonged to Thompson. Thompson scored 16 touchdowns and led the team in kickoff returns and was second in pass receiving as well. He was selected as the CCIW's Most Outstanding Offensive Player and was chosen to the NCAA Division III All-America team as well.

#### 1976 RESULTS

Overall Record 7-3; CCIW Record 6-2

Augustana 35, Luther 7

- \*Augustana 43, Carthage 35
- \*Millikin 19, Augustana 7
- \*Augustana 39, Millikin 35
- \*Augustana 49, Elmhurst 6 \*Augustana 27, North Park 7
- \*Carroll 27, Augustana 14
- \*Augustana 26, Wheaton 7
- \*Augustana 16, Illinois Wesleyan 13
- #St. John's 46, Augustana 7
- \* CCIW game
- \* NCAA Division III playoff

#### 1981

An undefeated regular season ended with a 19-7 loss to defending NCAA Division III national champion Dayton on a frozen astro-turf at the Flyers Welcome Stadium but the stage was set for Augustana greatness.

This was Bob Reade's third year at the Viking helm and his team just got better and better as the season progressed. The Blue & Gold turned in only the second undefeated regular season in school history - Shorty Almquist's 1934 team was the first - and won the first

of what would be a string of eight straight CCIW titles.

Reade alternated backfields constantly during the year with seven different rushers totaling over 210 yards on the season. While Craig Allison led all rushers with 648 yards, it was quarterback Lance Hofer who led the team in scoring with 48 points. Because of a NCAA transfer rule, Hofer was ineligible to participate in the playoffs but



Wingback Don Eli (#45) and defensive end Chris Ford (#81) celebrate a touchdown during the undefeated regular season of 1981.

sophomore Jay Penney was no slouch. He had started four games the year before and he would lead the Vikings to the NCAA Division III title as a senior in 1983.

Defense was the key to this team as middle guard Tom Losby, linebackers Jon Kuperus and Pete Kasap and defensive backs Pete Vernon and Doug McCoy helped limit opponents to a mere 55.5 yards per game rushing.

#### 1981 RESULTS

Overall Record 9-1; CCIW Record 8-0

- \*Augustana 17, Wheaton 7
- \*Augustana 25, Illinois Wesleyan 3
- \*Augustana 35, Carthage 7
- \*Augustana 31, Millikin 0
- \*Augustana 27, North Central 7
- Augustana 49, Illinois Benedictine 21
- \*Augustana 35, Elmhurst 8
- \*Augustana 38, North Park 6 \*Augustana 35, Carroll 2
- #Dayton 19, Augustana 7
- \* CCIW game
- # NCAA Division III playoff

#### 1987

The longest unbeaten streak in NCAA Division III history ended in a pulsating 38-36 loss to Dayton at Welcome Stadium and with it went Augustana's hopes



Tight end Tom Kula was part of a Viking offense that averaged over 40 points per game in 1987.

of capturing a fifth straight national title. Despite the heroics of the passing combination of quarterback Greg Wallace and wide receiver Eric Welgat, the Vikings fell to the Flyers. The loss ended what had been a perfect 10-0 season up until that point and it also snapped the Vikings unbeaten streak at 60 games - dating back to a loss to West Georgia in the 1982 Stagg Bowl.

This was the year of the offense as Wallace spearheaded the charge for an offensive team that averaged 346.5 yards per game rushing

and 42.5 points per game. Wingback Dennis Fraikes led the team in rushing with 1,134 yards - averaging an unheard of 8.3 yards per carry while Bob Reade's son - freshman Barry Reade - led the team in scoring with 79 points. Wallace threw for 835 yards, mostly to Welgat (25 catches for 605 yards and 11 touchdowns) and tight end Tom Kula (12 receptions for 164 yards). The defense got All-American seasons from defensive end Carleton Beasley and linebacker Mike Ricketts.

#### 1987 RESULTS

Overall Record: 10-1; CCIW Record: 8-0

- \*Augustana 38, Elmhurst 3
- \*Augustana 69, North Park 0
- \*Augustana 27, Carroll 13
- \*Augustana 28, Wheaton 6 \*Augustana 52, Illinois Wesleyan 3
- \*Augustana 40, Carthage 6
- \*Augustana 48, Millikin 14
- \*Augustana 28, North Central 7
- \*Augustana 48, MacMurray 21
- #Augustana 53, Hiram 0
- #Dayton 38, Augustana 36
- \* CCIW Game
- # NCAA Division III playoffs

#### 1988

The Vikings came within a whisker of playing in a sixth Amos Alonzo Stagg Bowl, falling to Central of Iowa by a score of 23-17 in a game played in Pella, Iowa in the NCAA division III semifinals. Instead of going to back to Phenix City, Alabama, Bob Reade's Vikings made the trip home to Rock Island but this was a very good season. This team came back from adversity, becoming the first Augustana team to suffer defeat in the regular season since 1980 when Carroll picked up a 24-21 victory in Waukesha, Wisconsin in the fourth week of the season.

That loss snapped a 70 game unbeaten regular season streak, which started on October 18, 1980. From that point on the Vikings were playing for their playoff lives but they came through every week. Senior fullback Erik Burgwald (1,275 yards on 250 attempts) and sophomore wingback Rick Papke (1,087 yards on 148 attempts) formed a 1,000 yard duo and senior center John Bothe was named the CCIW's Most Valuable Offensive Player. The defense, which was tested early in the year, allowed just 24 total points over the final four regular season games.

#### 1988 RESULTS

Overall Record: 10-2: CCIW Record: 7-1

Augustana 45, Lake Forest 6

- \*Augustana 21, Elmhurst 7
- \*Augustana 27, North Park 0
- \*Carroll 24, Augustana 21
- \*Augustana 30, Wheaton 13
- \*Augustana 28, Illinois Wesleyan 6
- \*Augustana 35, Carthage 0
- \*Augustana 14, Millikin 12
- \*Augustana 41, North Central 6 #Augustana 25, Adrian 7
- #Augustana 28, Wittenberg 14

#Central of Iowa 23, Augustana 17 (2 OT)

- \* CCIW game
- # NCAA Division III playoffs



In 1988 a double overtime loss at Central of Iowa in the NCAA Division III semifinals prevented the Vikings from going to the Amos Alonzo Stagg Bowl for a record sixth time.

26 - AUGUSTANA VIKINGS FOOTBALL



Diminutive wingback Rick Papke led Augustana in rushing during both the 1989 and 1990 seasons.

#### 1989

Only one team was able to defeat the Vikings in this year but it was the same one - twice. Millikin bounced Augustana 33-8 at home on November 4, which snapped a 52 game home winning streak spanning nine years. That came in the eighth week of the season and left the Vikings streak of eight straight NCAA Division III Playoff appearances in jeopardy. In the ninth week

of the season, however, Augustana beat North Central 17-6 while two teams ranked ahead of the Vikings in the North Region were losing. That series of events gave Bob Reade's crew the fourth and final spot in the playoffs.

The playoff opponent was Millikin and although the game was much closer, the Big Blue prevailed 21-12 in a game played in Decatur, Illinois.

Junior wingback Rick Papke, although he did not approach his 1,000 yard season of 1988, still managed to lead the Vikings in rushing with 763 yards on 147 attempts while scoring three touchdowns. Barry Reade, Bob's son who handled the quarterbacking and placekicking chores, led the team in scoring with 64 points.

#### 1989 RESULTS

Overall Record: 8-2; CCIW Record: 7-1

Augustana 34, Lake Forest 0

\*Augustana 37, Elmhurst 0

\*Augustana 48, North Park 7

\*Augustana 24, Carroll 7 \*Augustana 24, Wheaton 20

\*Augustana 10, Illinois Wesleyan 7

\*Augustana 48, Carthage 6

\*Millikin 33, Augustana 8

\*Augustana 17, North Central 6

#Millikin 21, Augustana 12 CCIW game

# - NCAA Division III playoffs

#### 1990

Battling uphill odds all year long, the Augustana Vikings ended up surprising all the "experts" during the 1990 season. Coming off a year in which they failed to win the College Conference of Illinois and Wisconsin for the first time since 1980, and overcoming a potentially crushing mid-season defeat at the hands of Carroll College, veteran head coach Bob Reade's team seemed to thrive on confounding the experts.

In 1989 Augustana ended up 8-2 with both defeats coming to Millikin. The Vikings had been second in the league in 1989 but still managed to make the NCAA Division III playoffs for a record ninth straight year.

In 1990 the NCAA playoff streak climbed to 10 straight years but this time Augustana did it from its familiar perch atop the CCIW. Reade's Vikings finished with an overall record of 8-2 and a 7-1 mark in the CCIW, good enough for the team's ninth league title in the past 10 years and 13th conference title since the CCIW was formed in 1946. The season, which began with a 37-12 win over North Central, ended with a 24-14 defeat at Dayton in the first round of the NCAA playoffs.

#### 1990 RESULTS

Overall Record: 8-2; CCIW Record: 7-1

\*Augustana 37, North Central 12

Augustana 21, Minnesota-Morris 16


\*Augustana 41, Elmhurst 0

\*Augustana 43, North Park 0

- \*Carroll 14, Augustana 10
- \*Augustana 24, Wheaton 7
- \*Augustana 21, Illinois Wesleyan 0
- \*Augustana 48, Carthage 0 \*Augustana 17, Millikin 12
- #Dayton 24, Augustana 14
- \* CCIW Game
- # NCAA Division III playoffs

#### 1994

The most important week of the 1994 football season



Barry Reade earned All-America honors as a place kicker and handled the quarterbacking duties on the 1990 team that lost to Dayton in the first round of the NCAA Division III playoffs.

for veteran head coach Bob Reade and his Vikings may well have been the first one. After opening each of the last two seasons with losses in the first two games, Reade was concerned about making sure his team got off to a quick start.

That put a premium on the first game - a home contest

with

Wisconsin-Platteville.

Obviously

the Vikings

sons of the

past two

years as

they de-

Pioneers

34-24, coming

from 10

down in

quarter.

That set

off a fine

one which

resulted in

Augustana

winning

the CCIW

16th time

in school

history - a

title for the

season,

the second

points

feated the

learned their les-



Scott Tumilty was selected as the CCIW "Offensive Player of the Year" in 1994. He would eventually end his career as the Vikings all-time leading rusher.

league record - and saw the Vikings advance to the NCAA Division III playoffs for the 12th time.

Juniors Scott Tumilty at runningback and Rusty Van-Wetzinga at linebacker were named CCIW's MVPs on offense and defense respectively for a team which lost in the first round of the NCAA Division III playoffs to eventual national champion Albion by a score of 28-21.

1994 RESULTS

Overall Record: 8-2; CCIW Record: 6-1 Augustana 34, Wisconsin-Platteville 24

Augustana 19, Adrian 7

- \*Augustana 9, Illinois Wesleyan 7
- \*Augustana 48, North Central 0
- \*Augustana 48, North Park 6 \*Augustana 34, Elmhurst 6
- \*Millikin 21, Augustana 12
- \*Augustana 26, Wheaton 21
- \*Augustana 41, Carthage 6
- #Albion 28, Augustana 21 - CCIW Game
- # NCAA Division III playoffs

#### 1999

In one of the most emotional seasons in Augustana history, the Vikings finished 9-2 and won the College Conference of Illinois & Wisconsin for the 18th time. For the first time ever, the NCAA awarded automatic playoff berths to league champions and the Blue & Gold snatched that up as well. It was the 13th playoff appearance since 1976.

Through it all, the Vikings had to cope with the fact that head coach Tom Schmulbach was sidelined with throat cancer. Longtime defensive coordinator Larry Johnsen took over while Schmulbach was recovering from his mid-August surgery.

It was vintage Augustana football as the rushing attack, led by quarterback Joe Schmulbach - Tom's son and fullback Ben Nelson, finished second in NCAA Division III with an average of 337.7 yards per game. All-American guard Mack Hay and tackle J.D. Sheldon helped pave the way with two freshmen in the offensive line.

Defensively, cornerback Jason Fosdick earned All-American honors and finished second in the nation in



Quarterback Joe Schmulbach was the CCIW's "Offensive MVP" during the 1999 season when he led Augustana to the CCIW title. The Vikings advanced to the second round of the NCAA Division III playoffs where they nearly knocked off defending national champion Mount Union.

interceptions with 10. Linebacker Jeremy Drish and tackle Josh Johnson also were named to All-American

The Vikings recovered from a home loss to Millikin at the start of the CCIW season to rip off six straight wins. The regular season culminated with a 31-19 win at Wheaton to clinch the conference title and playoff

In the playoffs, Augustana beat St. Norberts 39-32 in the first round before falling at three time defending NCAA champion Mount Union in the semifinals by a score of 42-33.

1999 RESULTS

Overall Record: 9-2; CCIW Record: 6-1 Augustana 34, Hope 33 (2 OT) Augustana 31, Wisconsin-Platteville 6 \*Millikin 20, Augustana 7

\*Augustana 41, Illinois Wesleyan 0

\*Augustana 40, Elmhurst 6

\*Augustana 40, North Central 14

\*Augustana 30, North Park 13

\*Augustana 31, Carthage 9

\*Augustana 31, Wheaton 19

#Augustana 39, St. Norbert 32

#Mount Union 42, Augustana 33

\* - CCIW game

# - NCAA Division III playoffs

#### 2001

It was business as usual for Augustana as the 2001 squad won the CCIW title for the 19th time and earned the school's 14th trip to the NCAA Playoffs. The Vikings finished the season 10-2 overall and 6-1 in the conference and set eight new school records along the

The Vikings led the nation in rushing with an average of 370.4 yards per game, the highest average in school history. All-Americans J.D. Sheldon and Bob Paulin anchored a powerful offensive line which paved the way for another All-American, Dave Chorney. Chorney set Augustana records with 1,486 rushing yards and 20 touchdowns and was named CCIW Offensive Player of the Year.

Defensively, the Vikings pitched three shutouts and held opponents to only 12.9 points per game. They were led by end Tim Williams, who earned All-American honors and finished the season with 15.5 sacks and 22.5 tackles for loss.



In 2001 the Augustana offense was in good shape with All-American David Chorney (42) running behind the blocking of All-American J.D. Sheldon (78).

The biggest win of the season came in week seven as the eighth ranked Vikings took on ninth ranked Millikin. With Big Blue leading 17-14 and less than three minutes remaining, safety Matt Furlong recovered a huge fumble to set up the winning drive. After four straight running plays, quarterback Brad Wendell threw a 19 yard strike to All-American tight-end Jim Triveri in the back of end zone to give Augustana the lead with just 1:08 remaining. The defense then held Millikin to give the Vikings a 21-17 win.

Augustana stumbled a bit to close out the season with a heart stopping 34-32 loss at Wheaton, but the Vikings bounced back with a resounding 54-14 win over Defiance in the first round of the playoffs before falling to eventual national champion Mount Union 32-7 in the second round.

2001 RESULTS

Overall Record: 10-2, CCIW Record: 6-1

Augustana 50, Eureka 7

Augustana 23, Wisconsin-Platteville 0 Augustana 69, Wisconsin-Lutheran 19

\*Augustana 62, Elmhurst 0

\*Augustana 14, Illinois Wesleyan

\*Augustana 23, North Park 0

\*Augustana 21, Millikin 17

\*Augustana 23, North Central 7

\*Augustana 41, Carthage 18

\*Wheaton 34, Augustana 32 #Augustana 54, Defiance 14

#Mount Union 32, Augustana 7

\* - CCIW Game

# - NCAA Division III Playoffs

#### 2005

Heading into the 2005 season the Vikings of head coach Jim Barnes garnered little respect. Questions abounded about the defense and the lack of any kind of passing game. For the first time since 1982 Augustana was not included in any preseason top 20 poll and the Vikings were picked for fourth in the CCIW coaches poll.

Confounding the experts, the Blue & Gold shook off a season opening 25-24 overtime loss to Central of Iowa and roared through the CCIW undefeated. With an offense that pounded out 346.3 yards per game rushing, the concerns about the lack of a passing game proved moot. In fact, the Vikings set an NCAA Division III national record for fewest pass attempts in a single season with 33. The 2.75 attempts per game shattered the old mark of 4.00 per game set by Wisconsin-River Falls in 1988.

Fullback Mike Guzman led the team in rushing with 1,089 yards, halfback Aaron Kuzniar chipped in with 932 and quarterback Matt Roe worked his option wizardry to the tune of 692 yards and a team leading 12 touchdowns. All-American tackle Mike Zeifert helped pave the way up front.

A defense that was much maligned in the preseason came of age quickly and after allowing 51 points in the first two games, surrendered just 35 over the next five. Included in that stretch were road shutouts over Carthage (7-0 on October 8) and Millikin (23-0 on October 22). Cornerback Tom Anthony led the nation in interceptions with 13. Anthony was the "Defensive Player of the Year in the CCIW and was a first team NCAA Division III All-America selection. Safety Travis Shea, who had seven interceptions, was also named tot he All-America team.

Josh Patterson kicked a field goal with no time on the clock to defeat North Central 20-17 on November 5. That win clinched the 20 conference title in Augustana history and propelled the Vikings into the NCAA Division III playoffs for the 15th time.

After defeating Lakeland 49-22 in the first round, the season ended with a 44-7 loss at eventual national champion Mount Union in the round of 16.

Barnes was named the CCIW "Coach of the Year" after guiding his team to a 10-2 overall record and a 7-0 mark in the conference. It was also the 27th consecutive winning season for Augustana.

2005 RESULTS

Overall Record: 10-2; CCIW Record: 7-0 Central of Iowa 25, Augustana 24 (OT) Augustana 52, Catholic 26

Augustana 45, Wisconsin-Platteville 14

+Augustana 50, North Park 6 +Augustana 7, Carthage 0

+Augustana 41, Illinois Wesleyan 15

+Augustana 23, Millikin 0

+Augustana 64, Elmhurst 42 +Augustana 20, North Central 17

+Augustana 28, Wheaton 7 #Augustana 49, Lakeland 22

#Mount Union 44, Augustana 7

- CCIW Game

# - NCAA Division III Playoffs



Tom Anthony was named CCIW "Defensive Player of the Year" in 2005 when he led the nation in interceptions with 13.

#### AUGUSTANA ALL-AMERICAN SELECTIONS

| YEAR | NAME           | POS | AFFILIATION         |
|------|----------------|-----|---------------------|
| 1938 | George Lenc    | Е   | Colliers            |
| 1969 | Ken Änderson   | QB  | Associated Press    |
| 1970 | Ken Anderson   | QВ  | Associated Press    |
| 1971 | Dennis Koster  | ĎΕ  | All-Lutheran; NAIA  |
|      | Leroy Marsh    | OT  | All-Lutheran        |
|      | Willie Van     | DT  | All-Lutheran; NAIA  |
| 1972 | Willie Van     | DT  | Kodak, All-Lutheran |
|      | Dennis Koster  | DE  | All-Lutheran        |
| 1973 | Bob Martin     | DT  | Kodak               |
| 1974 | Joe Thompson   | RB  | All-Lutheran        |
| 1975 | Joe Thompson   | RB  | All-Lutheran        |
| 1976 | Joe Thompson   | RB  | All-Lutheran        |
|      | John Boettcher | OT  | All-Lutheran        |
|      |                |     |                     |



BOB MARTIN - Earned Kodak All-America honors in 1973.

| HOHOL        | 5 111 1973.  |                      |  |
|--------------|--|----------------------|--|
| 1977<br>1982 | John Boettcher<br>Chris Ford<br>Jon Kuperus<br>Lance Hofer   | OT<br>DE<br>LB       | All-Lutheran<br>Pizza Hut<br>Pizza Hut<br>Pizza Hut                                    |
| 1983         | Kurt Kapischke<br>Pete Kasap<br>Doug McCoy                   | QB<br>OT<br>LB<br>CB | Kodak; Pizza Hut<br>Pizza Hut<br>Pizza Hut   |
| 1984         | Craig Allison<br>Greg King                                   | RB<br>OC             | Pizza Hut<br>Associated Press;<br>Kodak; Pizza Hut;<br>Football News                   |
|              | Joe Wheeler  | LB                   | Pizza Hut; Football<br>News  |
| 1985         | Norm Singbush<br>Mark Long                                   | TE<br>SS             | Pizza Hut<br>Kodak, Football<br>News; Associated<br>Press; Pizza Hut                   |
| 1986         | Jeff Widdop<br>Tim Holmstrom<br>Lynn Thomsen<br>Lynn Thomsen | OT<br>OG<br>DT<br>DT | Football News<br>Football News<br>Pizza Hut<br>Kodak; Pizza Hut;                       |
|              | Brad Price   | RB                   | Associated Press;<br>Football News<br>Pizza Hut; Football<br>News; Associated<br>Press |
| 1987         | Troy Westerman<br>Mike Gray<br>Brian King<br>Carlton Beasley | CB<br>FS<br>MG<br>DE | Pizza Hut<br>Associated Press<br>Pizza Hut<br>Kodak; Pizza Hut;                        |
|              | John Bothe   | OC                   | Football News<br>Pizza Hut; Football<br>News   |
| 1000         | Mike Ricketts<br>Randy Weidner<br>Tom Kula                   | LB<br>OG<br>TE       | Pizza Hut<br>Pizza Hut<br>Pizza Hut  |
| 1988         | John Bothe   | OC                   | Kodak; Pizza Hut;<br>Football Gazette  |
|              | Erik Burgwald  | FB                   | Pizza Hut; Football<br>Gazette   |
| 1990         | Barry Reade<br>Mike Hesler                                   | K<br>CB              | Kodak<br>Champion; Football  |
|              | Barry Westemeye  | er OG                | Gazette<br>Champion  |
| 1991         | Mike Hesler  | СВ                   | Kodak; Champion;<br>Football Gazette   |
|              |  |                      | 1 Ootball Gazette  |

Jordan Nixon

Champion; Football

|              | Van Wetzinga<br>Scott Tumilty                                 | LB<br>RB             | Football Gazette<br>Football Gazette  |
|--------------|---|----------------------|---|
| 1994         | Rusty<br>Van Wetzinga   |                      | Football Gazette  |
| 1995         | Rusty   | LB                   |   |
| 1997<br>1998 | Van Wetzinga<br>Scott Tumilty<br>Chris Meskan<br>Chris Meskan | LB<br>RB<br>OG<br>OG | Football Gazette<br>Football Gazette<br>Hewlett Packard<br>Hewlett Packard;   |
| 1999         | Mackenzie Hay   | OG                   | Football Gazette<br>All-Lutheran;<br>Hewlett Packard; D3  |
|              | Jason Fosdick   | СВ                   | News; USA Football;<br>Columbus<br>Multimedia<br>All-Lutheran;<br>Football Gazette;<br>Hewlett Packard;<br>USA Football |
|              | Ben Nelson<br>Josh Johnson                                    | FB<br>DT             | Football Gazette<br>All-Lutheran;<br>Hewlett Packard  |
| 2000         | Jeremy Drish<br>Mackenzie Hay                                 | LB<br>OG             | All-Lutheran;<br>Hewlett Packard;<br>d3Football.com;<br>Football Gazette;   |
|              | Chris Sally   | TE                   | AFCA; USA Football<br>Football Gazette;<br>Hewlett Packard;   |
|              | J.D. Sheldon  | ОТ                   | All-Lutheran<br>All-Lutheran;   |
| 2001         | J.D. Sheldon  | ОТ                   | Football Gazette AP Little, AFCA Hewlett Packard; Football Gazette;   |
|              | Dave Chorney  | RB                   | D3Football.com;<br>Hewlett Packard;<br>Football Gazette;<br>D3Football.com  |
|              | Tim Williams  | DE                   | Hewlett Packard;<br>Football Gazette;<br>D3Football.com   |
| 2002         | Bob Paulin<br>Jim Triveri<br>J.D. Sheldon                     | OL<br>TE<br>OT       | Football Gazette<br>D3Football.com<br>AP Little; AFCA;<br>Hewlett Packard;<br>Football Gazette;                         |
|              | Bob Paulin  | OC                   | D3Football.com<br>Hewlett Packard;  |
| 2003         | Mike Hansen   | DE                   | Football Gazette<br>AFCA; Football<br>Gazette;<br>D3Football.com;   |
|              | Mike Clark  | K                    | Sports Info Directors Football Gazette; Sports Info Directors   |
| 2004         | Mike Clark  | K                    | D3Football.com;<br>ESPN "The Magazine";<br>AFCA   |
| 2005         | Mike Zeifert<br>Tom Anthony<br>Mike Zeifert                   | OL<br>DB<br>OL       | D3Football.com<br>D3Football.com<br>D3Football.com<br>AFCA  |

Gazette

ΙB

DT

Mike Wagner

Greg Weber

George Annang

1992

1993

Football Gazette Kodak; Football

Football Gazette

Gazette; Champion

# AUGUSTANA ACADEMIC ALL-AMERICA SELECTIONS

OG

Travis Shea

Jon Verhelst

Blaine Westemever OT


2006

D3Football.com

D3Football.com

| MLL-F | MALLY ON SEFER | 'I TOIA |
|-------|----------------|---------|
| YEAR  | ATHLETE        | POSITIO |
| 1975  | George Wesbey  | OT      |
| 1978  | Mike Sturek    | MG      |
| 1979  | Wes Williams   | FS      |
| 1981  | Greg Bednar    | OG      |
| 1983  | Ben Pothast    | FS      |
|       | Steve Sanders  | TE      |
| 1984  | Tony Johnston  | OG      |
|       | Steve Sanders  | OT      |
| 1985  | Steve Sanders  | OT      |
| 1986  | John Bothe     | OC      |
| 1990  | Kevin Werner   | OT      |
| 1993  | Craig Kruse    | OG      |
| 1995  | Ryan Carpenter | OG      |
| 1996  | Ryan Carpenter | OG      |
| 1997  | Chris Meskan   | OG      |
| 1998  | Chris Meskan   | OG      |





LYNN THOMSEN - Holds NCAA record that may never be broken as he started in 50 straight games and never suffered a defeat. The Vikings went 49-0-1 and won four straight national titles during Thomsen's career. He was inducted into the College Football Hall of Fame in 1997.

# AUGUSTANA APPEARANCES ON NETWORK TELEVISION

October 10, 1981 ABC "Regional Game of the Week" Augustana 31, Millikin 0 Chevrolet Scholarship MVP - Lance Hofer

December 4, 1982 CBS "NCAA Amos Alonzo Stagg Bowl" West Georgia 14, Augustana 0 Chevrolet Scholarship MVP - Pete Kasap

December 3, 1983 ABC "NCAA Amos Alonzo Stagg Bowl" Augustana 21, Union 17 Chevrolet Scholarship MVP - Norm Singbush

December 8, 1984 SPN "NCAA Amos Alonzo Stagg Bowl" Augustana 21, Central of Iowa 12 Chevrolet Scholarship MVP - Ron Nelson

December 14, 1985 SPN "NCAA Amos Alonzo Stagg Bowl" Augustana 20, Ithaca 7 Chevrolet Scholarship MVP - Brad Price

December 13, 1986 WTBS "NCAA Amos Alonzo Stagg Bowl" Augustana 31, Salisbury State 3 Chevrolet Scholarship MVP - Brad Price

September 12, 1987 ABC "Live shots during Michigan-Notre Dame game" Augustana 38, Elmhurst 3

November 12, 1989 CBS "Sunday Morning with Charles Kuralt" 10 minute feature on the Augustana football program with sports director Bill Giest.



Dennis Koster (#81) was a four time first team all-conference performer when he was honored at defensive end from 1969-72.

# AUGUSTANA FIRST TEAM ALL-CCIW SELECTIONS

| 1948 | Bill Oaks, T                                |
|------|---|
| 1949 | Gene Schuyver, E; Bill Oaks, T              |
| 1950 | Kent Buikema, C; Lyman Lundeen, DT; Don     |
| 1550 | Gustafson, DB                               |
| 1951 | Kent Buikema, C; Don Gustafson, DB          |
|      |   |
| 1952 | Jack Whan, E; Bill Benson, RB               |
| 1955 | Marshal Carlson, C                          |
| 1956 | Clyde Lundgren, E                           |
| 1959 | Jan Jamison, FB                             |
| 1960 | Charles Gullette, MG                        |
| 1961 | Tom Tingle, LB                              |
| 1962 | Lloyd Powless, MG; Gary Goodwin, DT         |
| 1963 | John Brunsvold, E; Bill Butchart, DB; Lloyd |
|      | Powless, MG                                 |
| 1964 | Jerry Kloostra, E; Bill Johnson, DT; Ken    |
|      | Thompson, MG; Bernie Mnichowicz, LB;        |
|      | Harry Arvanis, LB                           |
| 1965 | Harry Moravec, OG; John Coy, RB; Ken        |
| 1505 | Thompson, DT; Bernie Mnichowicz, LB         |
| 1966 | Fred Johnson, OT; Acie Earl, DE; Joe To-    |
| 1900 | masiewicz, LB; John MacKenzie, LB; Chuck    |
|      |   |
| 1067 | Bashaar, DB; Harry Moravec, OG              |
| 1967 | Joe Tomasiewicz, LB; Norm Ayer, DB          |
| 1968 | Acie Earl, OT; Don Morton, OC; Ken Ander-   |
|      | son, QB; Paul Ander, FL; Jeff Maurus, DE;   |
|      | Joe Tomasiewcz, LB                          |
| 1969 | Mike Severns, OG; Ken Anderson, QB; Den-    |
|      | nis Koster, DE; Joe Tomasiewicz, LB; Paul   |
|      | Terwilliger, DE                             |
| 1970 | Ken Anderson, QB; Dennis Koster, DE         |
| 1971 | Leroy Marsh, OL; Dennis Koster, DE; Willie  |
|      | Van, DL                                     |
| 1972 | Skip Tarran, OL; Willie Van, DL; Dennis     |
| 1372 | Koster, DL                                  |
| 1973 | Jay Fredrickson, OC; Bob Martin, DL; Bill   |
| 1373 | Schnure, DB                                 |
| 1974 | Gary Marwedel, OG; Joe Thompson, RB;        |
| 1974 |   |
| 1075 | Craig Tillman, DL; Bill Schnure, DB         |
| 1975 | Larry Kellett, TE; Joe Thompson, RB; Dave   |
|      | Feiza, DE                                   |
| 1976 | Larry Kellett, TE; John Boettcher, OT; Joe  |
|      | Thompson, RB; Bill Koppari, LB; Gary        |
|      | Goforth, DB                                 |
| 1977 | John Boettcher, OT; Tom Tracey, OG; Mark    |
|      | Zoran, RB; Willie Rucker, DT; Gary Goforth, |
|      | DB  |
| 1978 | Mike Sturek, MG; Wes Williams, RS           |
| 1979 | John Stockton, WR; Wes Williams, RS & DB    |
| 1980 | Tom Losby, MG; Jim Barnes, DB               |
| 1001 | Day Eli DD: Coas Dadas OC: Kost             |

Lance Hofer, QB; Todd Miller, OG; Kurt Kapischke, OT; Chris Ford, DE; Pete Kasap, LB; Jon Kuperus, LB; Pete Vernon, DB Craig Allison, RB; Greg King, OC; Kurt Kapischke, OT; Tim Johnson, DE; Bob Clark, DT; Pete Kasap, LB; Doug McCoy, DB Ron Nelson, FB; Norm Singbush, TE; Steve Sanders, OT; Tim Holmstrom, OG; Greg King, OC; Robert Woolridge, DE; Lynn Thomsen, MG; Joe Wheeler, LB; Mark Long, DB; George Velasquez, RS Brad Price, RB; Tim Holmstrom, OG; Steve Sanders, OT; Bob Woolridge, DE; Scott Francis, DT; Lynn Thomsen, DT; Mark Long, DB; Matt Krull, PK

1982

1983

1984

1985

1986

1987

1988

1991

Brad Price, RB; John Bothe, OC; Randy Weidner, OG; Carlton Beasley, DE; Brian King, MG; Lynn Thomsen, DT; Mark Lovdahl, LB; Mike Gray, FS; Dennis Fraikes, RS Dennis Fraikes, RB; Tom Kula, TE; Randy Weidner, OG; John Bothe, OC; Carlton Beasley, DE; John Hintermeister, MG; Mike Ricketts, LB; Kevin DeBlieck, DB; Lamont Grayned, DB; Barry Reade, PK Erik Burgwald, FB; John Bothe, OC; Jeff Gorden, OG; Phil Hasz, OT; Barry Reade, PK; Rick Papke, RS; Brad Wooten, DE; Frank Bojniewicz, LB; Kevin DeBlieck, DB; Jeff Weller, FS

1989 John Homer, OG; Rick Papke, RB; Mark Wanless, TE; Barry Reade, PK; Mike Hesler, DB

1990 Rick Papke, RB; Barry Westemeyer, OT; Larry Johnsen, OG; Barry Reade, PK; George Annang, DT; Mike Hesler, DB; Jordan Nixon, RS

Mike Hesler, DB; Jordan Nixon, RS; George Annang, MG; Rick Gregurich, OG; Mike Wagner, LB

1992 George Annang, MG; Karl Youngquist, DB; Rusty VanWetzinga, LB; Jim Ryan, P; Scott Tumilty, Tim Beagle, OT; Corey Dunteman,

1993 Tommy King, QB; Scott Tumilty, RB; Greg Weber, TE; Tim Beagle, OT; Rusty VanWetzinga, LB

Bob Whiteside, OT; Scott Tumilty, RB & RS;
 Dave Williams, DE; Doug Raiser, DL; Rusty
 VanWetzinga, LB; Steve Lindmark, DB & RS
 Scott Tumilty, RB & RS; Eric Dorsey, DE;
 Doug Raiser, DT; Rusty VanWetzinga, LB;
 Jim Haynes, LB; Chris Timmons, DB

Jim Haynes, LB; Chris Timmons, DB
1996 Joe Sipich, DT; Kevin Dajka, DB
1997 Chris Meskan, OG; Joe Schmulbach, QB;
Jim Somerville, DB; Marc Strobbe, DE
1998 Chris Meskan, OG; Ben Nelson, FB; Bryan

Jenkins, WB; Mark Goodwin, DE; Josh Johnson, DT; Jeremy Drish, LB



Linebacker Pete Kasap (#48) and cornerback Doug McCoy (#30) were both three time all-conference selections and Kasap was the CCIW's "Defensive MVP" in 1983.



In 1977 John Boettcher was named the CCIW's Most Valuable Offensive Player. It was the first time an offensive lineman was honored for the award.

| 11011010     | Tor the arrarar   |
|--------------|---|
| 1999         | Joe Schmulbach, QB; Ben Nelson, FB; Mack<br>Hay, OG; J.D. Sheldon, OT; Chris Sally, TE;<br>Josh Johnson, DT; Phil Netznik, DT; Jeremy<br>Drish, LB; Jason Fosdick, DB |
| 2000         | Mack Hay, OG; J.D. Sheldon, OT; Chris<br>Sally, TE  |
| 2001         | David Chorney, RB; Jim Triveri, TE; Tony<br>Manuel, OG; J.D. Sheldon, OT;<br>Tim Williams, DE; Roy Fritz, LB; Brad<br>Haverback, DB                                   |
| 2002         | J.D. Sheldon, OT; Brian McIntire, OT; Eric<br>Hartwig, TE; Kyle Zick, RB; Tim Williams,<br>DE; Matt Furlong, DB   |
| 2003         | Mike Zeifert, OL; Justin Georgacakis, DL<br>Mike Hansen, DL; Steve Szpejnowski, LB;<br>Matt Furlong, DB   |
| 2004         | Mike Zeifert, OL; Beau Biagi, DE; Steve<br>Szpejnowski, LB; Mike Clark, PK  |
| 2005         | Mike Guzman, FB; Mike Zeifert, OL; Tom<br>McIntire, OL; Tom Anthony, DB; Tom<br>Shaults, LB; Aaron Call, DL   |
| 2006         | Mike Guzman, FB; Jon Verhelst, OG; Joe<br>Youngbauer, LB; David Winston, S; Josh<br>Patterson, K.   |
| 2007<br>2008 | Jake Parke, RB; Blaine Westemeyer, OL<br>Billy Lynch, DB; Eric Smith, DL; Jake Parke,<br>RB; Blaine Westemeyer, OL; Jim Tongue,<br>OL.                                |

# AUGUSTANA'S CCIW MOST VALUABLE PLAYERS

#### **OFFENSE**

| 1970 | Ken Anderson, QB   |
|------|--------------------|
| 1976 | Joe Thompson, RB   |
| 1977 | John Boettcher, OT |
| 1982 | Lance Hofer, QB    |
| 1984 | Greg King, OC      |
| 1986 | Brad Price, RB     |
| 1988 | John Bothe, OC     |
| 1993 | Scott Tumilty, RB  |
| 1994 | Scott Tumilty, RB  |
| 1995 | Scott Tumilty, RB  |
| 1999 | Joe Schmulbach, QB |
| 2001 | Dave Chorney, RB   |

#### **DEFENSE**

| 1981 | Jon Kuperus, LB       |
|------|-----------------------|
| 1983 | Pete Kasap, LB        |
| 1984 | Joe Wheeler, LB       |
| 1985 | Mark Long, DB         |
| 1986 | Lynn Thomsen, DT      |
| 1992 | George Annang, MG     |
| 1994 | Rusty VanWetzinga, LB |
| 1995 | Rusty VanWetzinga, LB |
| 2003 | Mike Hansen, DE       |
| 2005 | Tom Anthony DB        |

Don Eli, RB; Greg Bednar, OG; Kurt

Kapischke, OT; Chris Ford, DE; Tom Losby,

MG; Jon Kuperus, LB; Doug McCoy, DB

1981

#### **COLLEGE CONFERENCE OF ILLINOIS & WISCONSIN FOOTBALL CHAMPIONS**

| 2008 | North Central     | 7 0 0 | 1995 | Wheaton           | 7 0 0 | 1979 | Millikin          | 7 1 0 | 1962 | Carthage          | 7 0 0 |
|------|-------------------|-------|------|-------------------|-------|------|-------------------|-------|------|-------------------|-------|
| 2007 | North Central     | 6 1 0 | 1994 | AUGUSTANA         | 6 1 0 | 1978 | Elmhurst          | 7 1 0 | 1961 | Millikin          | 6 0 0 |
|      | Illinois Wesleyan | 6 1 0 |      | Illinois Wesleyan | 6 1 0 |      | Millikin          | 7 1 0 | 1960 | North Central     | 4 1 0 |
| 2006 | AUGUSTANA         | 6 1 0 | 1993 | AUGUSTANA         | 700   | 1977 | Illinois Wesleyan | 7 1 0 | 1959 | Wheaton           | 6 0 1 |
|      | Wheaon            | 6 1 0 | 1992 | Illinois Wesleyan | 700   |      | Millikin          | 7 1 0 | 1958 | Wheaton           | 7 0 0 |
|      | North Central     | 6 1 0 | 1991 | AUGUSTANA         | 7 1 0 | 1976 | Carroll           | 7 0 1 | 1957 | Wheaton           | 6 1 0 |
| 2005 | AUGUSTANA         | 700   | 1990 | AUGUSTANA         | 7 1 0 | 1975 | AUGUSTANA         | 6 2 0 |      | Lake Forest       | 6 1 0 |
| 2004 | Carthage          | 6 1 0 |      | Millikin          | 7 1 0 | 1974 | Illinois Wesleyan | 7 1 0 | 1956 | Wheaton           | 7 0 0 |
|      | Wheaton           | 6 1 0 | 1989 | Millikin          | 8 0 0 |      | Millikin          | 7 1 0 | 1955 | Wheaton           | 5 0 1 |
| 2003 | Wheaton           | 700   | 1988 | AUGUSTANA         | 7 1 0 | 1973 | Carthage          | 8 0 0 | 1954 | Wheaton           | 5 1 0 |
| 2002 | Wheaton           | 700   |      | Carroll           | 7 1 0 | 1972 | Carthage          | 7 1 0 |      | Millikin          | 5 1 0 |
| 2001 | AUGUSTANA         | 6 1 0 | 1987 | AUGUSTANA         | 8 0 0 | 1971 | Carthage          | 8 0 0 | 1953 | Wheaton           | 4 0 0 |
|      | Illinois Wesleyan | 6 1 0 | 1986 | AUGUSTANA         | 7 0 1 | 1970 | Carthage          | 7 0 1 | 1952 | Lake Forest       | 3 0 1 |
| 2000 | Millikin          | 6 1 0 | 1985 | AUGUSTANA         | 8 0 0 | 1969 | Carthage          | 700   |      | Millikin          | 3 0 1 |
|      | Illinois Wesleyan | 6 1 0 | 1984 | AUGUSTANA         | 8 0 0 | 1968 | AUGUSTANA         | 6 1 0 | 1951 | Illinois Wesleyan | 5 0 0 |
|      | Wheaton           | 6 1 0 | 1983 | AUGUSTANA         | 8 0 0 | 1967 | Carthage          | 600   | 1950 | Wheaton           | 5 0 0 |
| 1999 | AUGUSTANA         | 6 1 0 | 1982 | AUGUSTANA         | 8 0 0 | 1966 | AUGUSTANA         | 5 1 0 | 1949 | AUGUSTANA         | 5 0 0 |
| 1998 | Millikin          | 6 1 0 | 1981 | AUGUSTANA         | 8 0 0 | 1965 | Illinois Wesleyan | 600   |      | Wheaton           | 5 0 0 |
| 1997 | AUGUSTANA         | 6 1 0 | 1980 | Elmhurst          | 6 2 0 | 1964 | Illinois Wesleyan | 5 0 1 | 1948 | Illinois Wesleyan | 5 0 0 |
| 1996 | Illinois Wesleyan | 700   |      | Illinois Wesleyan | 6 2 0 | 1963 | Carthage          | 4 1 1 | 1947 | North Central     | 5 1 0 |
|      |                   |       |      |                   |       |      |                   |       | 1946 | North Central     | 7 1 0 |

#### **ALL-TIME COLLEGE CONFERENCE OF ILLINOIS & WISCONSIN STANDINGS**

|                   | YRS   | 1  | 2  | 3  | 4  | 5 | 6  | 7  | 8  | 9 | W   | L   | Т  | Pct. |
|-------------------|-------|----|----|----|----|---|----|----|----|---|-----|-----|----|------|
| Augustana         | 63    | 21 | 12 | 8  | 7  | 9 | 5  | 1  | -  | - | 302 | 131 | 6  | .692 |
| Wheaton           | 53    | 14 | 12 | 13 | 2  | 1 | 1  | 3  | 5  | 1 | 244 | 129 | 4  | .650 |
| Illinois Wesleyan | 63    | 13 | 15 | 7  | 9  | 8 | 8  | 2  | -  | - | 266 | 162 | 14 | .621 |
| Millikin          | 63    | 11 | 9  | 15 | 10 | 8 | 8  | -  | 1  | - | 261 | 172 | 8  | .597 |
| Lake Forest*      | 17    | 2  | 3  | 2  | 5  | 2 | 1  | 1  | 1  | - | 47  | 44  | 5  | .516 |
| Carroll*          | 36    | 2  | 5  | 9  | 6  | 5 | 3  | 1  | 3  | 2 | 130 | 130 | 6  | .500 |
| Carthage          | 54    | 9  | 2  | 6  | 7  | 9 | 6  | 6  | 4  | 5 | 185 | 198 | 5  | .480 |
| North Central     | 63    | 6  | 5  | 10 | 8  | 7 | 15 | 5  | 4  | 4 | 188 | 245 | 11 | .428 |
| Elmhurst          | 54    | 2  | 4  | 2  | 3  | 9 | 6  | 14 | 10 | 2 | 121 | 252 | 4  | .322 |
| Illinois College* | 7     | -  | -  | -  | -  | 2 | 2  | 2  | 1  | - | 9   | 25  | 1  | .271 |
| North Park        | 46    | -  | 1  | -  | -  | 3 | 5  | 14 | 14 | 9 | 48  | 298 | 5  | .137 |
| * – No longer a m | ember |    |    |    |    |   |    |    |    |   |     |     |    |      |

#### **ALL-TIME CCIW COACHING RECORDS**

Order by victories - conference games only

| Coach                            | Years   | Titles | Years | W   | L  | T | .Pct |
|----------------------------------|---------|--------|-------|-----|----|---|------|
| Don Larson, Illinois Wesleyan    | 1954-86 | 5      | 33    | 142 | 89 | 6 | .612 |
| Bob Reade, Augustana             | 1979-94 | 12     | 16    | 112 | 12 | 1 | .900 |
| Art Keller, Carthage             | 1961-82 | 8      | 22    | 105 | 53 | 3 | .661 |
| Norm Eash, Illinois Wesleyan     | 1987-   | 6      | 22    | 98  | 60 | 1 | .618 |
| Carl Poelker, Millikin           | 1982-95 | 2      | 14    | 77  | 30 | 1 | .718 |
| J.R. Bishop, Wheaton             | 1982-95 | 1      | 14    | 70  | 37 | 1 | .653 |
| Harve Chrouser, Wheaton          | 1946-59 | 9      | 14    | 68  | 7  | 2 | .896 |
| Mike Swider, Wheaton             | 1996-   | 5      | 13    | 71  | 19 | 0 | .788 |
| Tim Rucks, Carthage & North Park | 1989    | 1      | 19    | 51  | 81 | 4 | .380 |
| Jim Barnes, Augustana            | 2000-   | 3      | 9     | 48  | 15 | 0 | .761 |
| Ben Newcomb, Augustana           | 1969-78 | 1      | 10    | 48  | 30 | 1 | .614 |

#### **CAREER COACHING RECORDS OF ACTIVE CCIW COACHES**

|                                     | OVERA | LL RECOR | D  |   |      | CCIW RECORD |    |    |   |      |               |  |
|-------------------------------------|-------|----------|----|---|------|-------------|----|----|---|------|---------------|--|
| COACH, SCHOOL                       | YRS   | W        | L  | Т | .PCT | YRS         | W  | L  | T | .PCT | <b>TITLES</b> |  |
| Norm Eash, Illinois Wesleyan        | 22    | 132      | 77 | 1 | .630 | 21          | 98 | 60 | 1 | .618 | 6             |  |
| Mike Swider, Wheaton                | 13    | 106      | 33 | 0 | .763 | 13          | 71 | 19 | 0 | .788 | 5             |  |
| Doug Neibuhr, Millikin (Wittenberg) | 20    | 121      | 75 | 1 | .615 | 13          | 47 | 44 | 0 | .516 | 2             |  |
| Tim Rucks, Carthage (North Park)    | 19    | 83       | 96 | 4 | .458 | 19          | 51 | 81 | 4 | .380 | 1             |  |
| Jim Barnes, Augustana (Wooster)     | 14    | 84       | 39 | 0 | .682 | 9           | 48 | 15 | 0 | .761 | 3             |  |
| John Thorne, North Central          | 7     | 58       | 19 | 0 | .753 | 7           | 37 | 12 | 0 | .755 | 3             |  |
| Tim Lester, Elmhurst (St. Josephs)  | 2     | 14       | 7  | 0 | .666 | 1           | 4  | 3  | 0 | .571 | 0             |  |
| Scott Pethtel, North Park           | 3     | 3        | 27 | 0 | .100 | 3           | 0  | 21 | 0 | .000 | 0             |  |

#### **2008 COLLEGE CONFERENCE OF ILLINOIS** & WISCONSIN FOOTBALL STANDINGS

|                   | CC | IW |       | OVERALL |   |      |  |
|-------------------|----|----|-------|---------|---|------|--|
| TEAM              | W  | L  | .PCT  | W       | L | .PCT |  |
| North Central     | 7  | 0  | 1.000 | 11      | 1 | .916 |  |
| Augustana         | 5  | 2  | .714  | 7       | 3 | .700 |  |
| Wheaton           | 5  | 2  | .714  | 11      | 3 | .785 |  |
| Elmhurst          | 4  | 3  | .571  | 7       | 3 | .700 |  |
| Carthage          | 3  | 4  | .429  | 5       | 5 | .500 |  |
| Illinois Wesleyan | 3  | 4  | .429  | 6       | 4 | .600 |  |
| Millikin          | 1  | 6  | .143  | 3       | 7 | .300 |  |
| North Park        | 0  | 7  | .000  | 1       | 9 | .100 |  |

#### **CCIW STATISTICAL LEADERS**

| TEAM STATISTIC  | S                                       |  |  |  |   |   |   |   |
|---|---|--|--|--|---|---|---|---|
| SCORING OFFENSE 1. Wheaton 2. North Central 3. Augustana 4. Elmhurst 5. Carthage 6. Illinois Wesleyan 7. North Park 8. Millikin                                 | G<br>7<br>7<br>7<br>7<br>7<br>7         | TD XI<br>34 30<br>33 31<br>32 26<br>26 21<br>24 18<br>24 21<br>17 13<br>15 10          | 0 0 0 0 0 0 0 0 0 0 0 0 0 0 0 0 0 0 0  | DXP<br>0<br>0<br>0<br>0<br>0<br>0<br>0               | FG<br>8<br>6<br>3<br>5<br>3<br>0                                    | Saf<br>0<br>0<br>0<br>0<br>1<br>0<br>0        | Pts<br>258<br>247<br>231<br>190<br>181<br>174<br>119<br>110 | Avg<br>36.9<br>35.3<br>33.0<br>27.1<br>25.9<br>24.9<br>17.0<br>15.7           |
| SCORING DEFENSE 1. Augustana 2. North Central 3. Illinois Wesleyan 4. Wheaton 5. Millikin 6. Elmhurst 7. Carthage 8. North Park                                 | G<br>7<br>7<br>7<br>7<br>7<br>7         | TD XI<br>14 10<br>19 15<br>23 17<br>22 20<br>27 22<br>29 24<br>27 22<br>44 40          | 0 0<br>5 2<br>7 1<br>0 1<br>2 2<br>4 1 | DXP<br>0<br>0<br>0<br>0<br>0<br>0<br>0               | FG<br>7<br>1<br>3<br>6<br>4<br>1<br>6<br>2                          | Saf<br>0<br>0<br>0<br>0<br>0<br>0<br>0<br>1   | 136<br>166<br>172<br>200<br>203<br>204                      | Avg<br>16.4<br>19.4<br>23.7<br>24.6<br>28.6<br>29.0<br>29.1<br>44.9           |
| PASS OFFENSE 1. Carthage 2. Wheaton 3. Elmhurst 4. North Park 5. Illinois Wesleyan 6. North Central 7. Millikin 8. Augustana                                    | G<br>7<br>7<br>7<br>7<br>7<br>7         | Att Cr<br>351 20<br>211 12<br>283 15<br>309 16<br>246 14<br>174 10<br>253 12<br>153 10 | 26 8<br>56 18<br>51 15<br>13 8<br>00 5 | 59.3<br>59.7<br>55.1<br>52.1<br>58.1<br>57.5<br>50.2 | Yds<br>2303<br>1929<br>1881<br>1707<br>1636<br>1439<br>1403<br>1255 | 6.6<br>9.1<br>6.6<br>5.5<br>6.7<br>8.3<br>5.5 | TD<br>17<br>19<br>18<br>15<br>16<br>14<br>8<br>13           | Yds/G<br>329.0<br>275.6<br>268.7<br>243.9<br>233.7<br>205.6<br>200.4<br>179.3 |
| PASS DEFENSE 1. Illinois Wesleyan 2. Elmhurst 3. Carthage 4. Augustana 5. Millikin 6. North Park 7. North Central 8. Wheaton                                    | G<br>7<br>7<br>7<br>7<br>7<br>7         | Att Cmp 231 129 231 135 244 131 279 158 233 131 179 119 311 178 272 145                | 14<br>11<br>7<br>10<br>10<br>3<br>15   | 58.4<br>53.7<br>56.6<br>56.2<br>66.5<br>57.2         | Yds<br>1570<br>1617<br>1671<br>1674<br>1694<br>1707<br>1742<br>1878 | 7.0<br>6.8<br>6.0<br>7.3<br>9.5<br>5.6        |   | Yds/G<br>224.3<br>231.0<br>238.7<br>239.1<br>242.0<br>243.9<br>248.9<br>268.3 |
| Gair<br>TURNOVER MARGIN<br>1. North Central<br>2. Illinois Wesleyan<br>3. Augustana<br>4. Millikin<br>5. Wheaton<br>6. Elmhurst<br>7. Carthage<br>8. North Park | ned-<br>G<br>7<br>7<br>7<br>7<br>7<br>7 | -  Lost-<br>Fum In<br>8 15<br>7 14<br>4 10<br>3 10<br>2 10<br>7 11<br>4 7<br>5 3       | Tot 5 23 4 21 14 13 13 12              | Fum<br>3<br>5<br>3<br>6<br>8<br>5<br>7<br>3          | Int 5 8 8 5 8 18 13 15  | 16 -<br>23 -                                  | .5<br>+8<br>+3<br>+2<br>-4<br>·5                            | Per/G<br>2.14<br>1.14<br>0.43<br>0.29<br>-0.57<br>-0.71<br>-1.29<br>-1.43     |

| ,<br>7<br>7<br>7                | 252<br>212<br>231<br>170                      | 773<br>746<br>730<br>579<br>399  |   | 3.0 7<br>3.4 7<br>2.5 6  | 106.<br>104.<br>82.7  | .4<br>.6<br>.3  |  |
|---------------------------------|---|--|---|--|---|---|--|
| G<br>777777777                  | 201<br>227<br>207<br>230<br>250<br>263<br>264 |  | 561<br>650<br>654<br>657<br>936<br>943<br>991   | 2.8<br>2.9<br>3.2<br>3.3<br>3.6<br>3.8   | 3 6<br>9 8<br>2 6<br>9 10<br>7 9<br>5 8<br>3 13   | Yds/<br>80.1<br>92.9<br>93.4<br>93.9<br>133<br>134<br>141<br>230  | l<br>}<br>}<br>.7<br>.7<br>.6  |
| G<br>7<br>7<br>7<br>7<br>7<br>7 | 1086<br>579<br>1458                           | 1929<br>2303<br>1255   | Plays<br>483<br>582<br>447<br>457<br>535<br>475<br>465<br>479   | 3015<br>2882<br>2713<br>2674<br>2627<br>2409<br>2133<br>2106   | Avg/P<br>6.2<br>5.0<br>6.1<br>5.9<br>4.9<br>5.1<br>4.6<br>4.4   | TD 33 23 32 32 25 23 15 17  | Yds/G<br>430.7<br>411.7<br>387.6<br>382.0<br>375.3<br>344.1<br>304.7<br>300.9  |
| G<br>7<br>7<br>7<br>7<br>7<br>7 |   | 1742<br>1674<br>1694<br>1570<br>1878<br>1671<br>1617   | 2 512<br>486<br>463<br>494<br>499<br>494<br>495   | 230:<br>232:<br>235:<br>251:<br>252:<br>260:<br>260:   | 3 4.5<br>8 4.8<br>1 5.1<br>3 5.1<br>8 5.1<br>7 5.3<br>8 5.3   | 19<br>14<br>26<br>22<br>21<br>26<br>28  | Yds/G<br>329.0<br>332.6<br>335.9<br>359.0<br>361.1<br>372.4<br>372.6<br>474.4  |
|                                 | ファファ Gファファファファ Gファファファフ Gファファファファ             | 7 252 7 212 7 231 7 170  G Rus 7 201 7 227 7 230 7 250 7 263 7 264 7 301  G Rush 7 1086 7 579 7 1458 7 1235 7 746 7 773 7 730 7 399  G Rush 7 561 7 654 7 657 7 943 7 650 7 936 7 991 7 1614 | 7 229 773 7 252 746 7 212 730 7 231 579 7 170 399  G Rushes 7 201 7 227 7 207 7 230 7 250 7 263 7 264 7 301  G Rush Pass 7 1086 1929 7 579 2303 7 1458 1255 7 1235 1439 7 746 1881 7 773 1636 7 730 1403 7 399 1707  G Rush Pass 7 1636 7 730 1403 7 399 1707  G Rush Pass 7 657 1694 7 943 1570 7 650 1878 7 936 1671 7 991 1617 7 1614 1707 | 7 229 773 7 252 746 7 212 730 7 231 579 7 170 399  G Rushes Yards 7 201 561 7 227 650 7 207 654 7 230 657 7 250 936 7 263 943 7 264 991 7 301 1614  G Rush Pass Plays 7 1086 1929 483 7 579 2303 582 7 1458 1255 447 7 1235 1439 457 7 746 1881 535 7 773 1636 475 7 746 1881 535 7 773 1636 475 7 730 1403 465 7 399 1707 479  G Rush Pass Plays 7 561 1742 512 7 654 1674 486 7 657 1694 463 7 943 1570 494 7 650 1878 499 7 936 1671 494 7 991 1617 495 | 7 229 773 3.4 7 7 252 746 3.0 7 7 212 730 3.4 7 7 231 579 2.5 6 7 170 399 2.3 2  G Rushes Yards Av 7 201 561 2.6 7 227 650 2.5 7 207 654 3.6 7 230 657 2.9 7 250 936 3.7 7 263 943 3.6 7 263 943 3.6 7 264 991 3.6 7 264 991 3.6 7 1086 1929 483 3015 7 579 2303 582 2882 7 1458 1255 447 2713 7 1235 1439 457 2674 7 746 1881 535 2627 7 773 1636 475 2409 7 730 1403 465 2133 7 399 1707 479 2106  G Rush Pass Plays Yards 7 301 1614 2512 7 654 1674 486 2326 7 657 1694 463 235 7 943 1570 494 2512 7 650 1878 499 2526 7 936 1671 494 2600 7 991 1617 495 2606 7 1614 1707 480 332 | 7 229 773 3.4 7 110 7 252 746 3.0 7 106 7 212 730 3.4 7 104 7 231 579 2.5 6 82.7 7 170 399 2.3 2 57.0  G Rushes Yards Avg. TD 7 201 561 2.8 6 7 227 650 2.9 8 7 207 654 3.2 6 7 230 657 2.9 10 7 250 936 3.7 9 7 263 943 3.6 8 7 264 991 3.8 13 7 301 1614 5.4 20  G Rush Pass Plays Yards Avg/P 7 1086 1929 483 3015 6.2 7 579 2303 582 2882 5.0 7 1458 1255 447 2713 6.1 7 1235 1439 457 2674 5.9 7 746 1881 535 2627 4.9 7 773 1636 475 2409 5.1 7 730 1403 465 2133 4.6 7 399 1707 479 2106 4.4  G Rush Pass Plays Yards Avg 7 561 1742 512 2303 4.5 7 654 1674 486 2328 4.8 7 657 1694 463 2351 5.1 7 943 1570 494 2513 5.1 7 943 1570 494 2513 5.1 7 936 1671 494 2607 5.3 7 991 1617 495 2608 5.3 7 1614 1707 480 3321 6.9 | 7 229 773 3.4 7 110.4 7 252 746 3.0 7 106.6 7 212 730 3.4 7 104.3 7 231 579 2.5 6 82.7 7 170 399 2.3 2 57.0  G Rushes Yards Avg. TD Yds, 7 201 561 2.8 6 80.1 7 227 650 2.9 8 92.9 7 207 654 3.2 6 93.4 7 230 657 2.9 10 93.9 7 250 936 3.7 9 133 7 263 943 3.6 8 134 7 264 991 3.8 13 141 7 301 1614 5.4 20 230  G Rush Pass Plays Yards Avg/P TD 1086 1929 483 3015 6.2 33 7 1458 1255 447 2713 6.1 32 7 1235 1439 457 2674 5.9 32 7 746 1881 535 2627 4.9 25 7 773 1636 475 2409 5.1 23 7 730 1403 465 2133 4.6 15 7 399 1707 479 2106 4.4 17  G Rush Pass Plays Yards Avg TD 7 654 1674 486 2328 4.8 14 7 657 1694 463 2351 5.1 26 7 943 1570 494 2513 5.1 22 7 650 1878 499 2528 5.1 21 7 936 1671 494 2607 5.3 26 7 991 1617 495 2608 5.3 28 7 1614 1707 480 3321 6.9 44 |

#### **INDIVIDUAL STATISTICS**

| SCORING, Team                          | Cl | G  | TD | XPT  | FG  | 2X   |     | Pts/C | 3     |
|--|----|----|----|------|-----|------|-----|-------|-------|
| <ol> <li>Merchut, Nick CART</li> </ol> | JR | 7  | 11 | 0    | 0   | 2    | 68  | 9.7   |       |
| <ol><li>Gingg, Rocky, WHEA</li></ol>   | SO | 7  | 10 | 0    | 0   | 0    | 60  | 8.6   |       |
| 3. Pokorny, Alex. WHEA                 | SR | 7  | 9  | 0    | 0   | 0    | 54  | 7.7   |       |
| 4. Ellingsen, Tim. WHEA                | SR | 7  | 0  | 29   | 8   | 0    | 53  | 7.6   |       |
| <ol><li>Barciszewski, A NCC</li></ol>  | FR | 7  | 0  | 28   | 6   | 0    | 46  | 6.6   |       |
| 6. D'Angelo, Matt. ELMH                | SR | 7  | 7  | 0    | 0   | 2    | 44  | 6.3   |       |
| Cochiaro, Sam. NPU                     | FR | 7  | 7  | 0    | 0   | 2    | 44  | 6.3   |       |
| 8. Kwasigroch, Jas AUGI                | SR | 7  | 7  | 0    | 0   | 0    | 42  | 6.0   |       |
| Parke, Jake AUGI                       | JR | 7  | 7  | 0    | 0   | 0    | 42  | 6.0   |       |
| Sulo, Dominic NCC                      | JR | 6  | 6  | 0    | 0   | 0    | 36  | 6.0   |       |
| SCORING (KICK), Team                   |    | Cl | G  | PATs | ;   | FGs  | Pts | Pts/0 | 3     |
| 1. Ellingsen, Tim. WHEA                |    | SR | 7  | 29-3 | 3   | 8-10 | 53  | 7.6   |       |
| 2. Barciszewski, A NCC                 |    | FR | 7  | 28-3 | 0   | 6-8  | 46  | 6.6   |       |
| 3. Prosia, Phil AUGI                   |    | FR | 7  | 25-2 | 9   | 2-5  | 31  | 4.4   |       |
| 4. Duffy, Joe IWU                      |    | SR | 7  | 21-2 | 3   | 3-5  | 30  | 4.3   |       |
| 5. Lomnicki, Tyler ELMH                |    | JR | 7  | 19-2 | 4   | 3-6  | 28  | 4.0   |       |
| Merchut, Tim CART                      |    | SR | 7  | 13-1 | 5   | 5-6  | 28  | 4.0   |       |
| 7. Hunt, Chris MILL                    |    | SO | 6  | 8-10 |     | 2-4  | 14  | 2.3   |       |
| 8. Wery, Andrew NPU                    |    | SO | 7  | 13-1 | 3   | 0-1  | 13  | 1.9   |       |
| RUSHING Team                           |    | Cl | G  | Att  | Yds | Ava  | TD  | Lng   | Yds/G |
| 1. Sulo, Dominic NCC                   |    | JR | 6  | 119  | 618 | 5.2  | 6   | 41    | 103.0 |
| 2. Gingg, Rocky WHEA                   |    | SO | 7  | 152  | 620 | 4.1  | 10  | 22    | 88.6  |
| 3. Mueller, Jacob NPU                  |    | SR | 7  | 126  |     | 3.3  | 2   | 36    | 59.7  |
| 4. Podulka, Tim AUGI                   |    | SR | 7  | 85   | 392 |      | 6   | 33    | 56.0  |
|  |    |    |    |      |     |      |     |       |       |

| PASSING AVG/GAME Team 1. Kudyba, Chris ELMH 2. Jones, Evan CART 3. Norris, Sean WHEA 4. Wood, Shelby NPU 5. Ladd, Kraig IWU 6. Dicken, Andy MILL 7. Podulka, Tim AUGI SR | G<br>7<br>7<br>7<br>7<br>7 | 276<br>194<br>274<br>204<br>224 | Cmp Int<br>155 18<br>168 10<br>118 8<br>147 13<br>120 5<br>113 4<br>97 6 | 60.9<br>60.8<br>53.6<br>58.8<br>50.4 | Yds TD 1875 18 1832 15 1801 17 1532 14 1377 12 1202 7 1193 12 | 257.3<br>218.9<br>196.7<br>171.7 | & V<br>ART KELL<br>Central                                | DON LARSON DEFENSIVE PLAYER OF THE YEAR – Matt Wenger – North |   |                        |                   |                   |  |  |
|--|----------------------------|---------------------------------|--|--------------------------------------|---|----------------------------------|---|---|---|------------------------|-------------------|-------------------|--|--|
| TOTAL OFFENSE Team Cl 1. Norris, Sean WHEA JR  | G<br>7                     |                                 | n Pass<br>1801   |                                      | Total<br>1918   | Yds/G<br>274.0                   | BOB READE COACH OF THE YEAR – John Thorne – North Central |   |   |                        |                   |                   |  |  |
| 2. Kudyba, Chris ELMH SR   | 7                          | -22                             | 1875   | 335                                  | 1853  | 264.7                            | NO.<br>DEFENSE  | POS   | PLAYER (SCHOOL)   | HT                     | WT                | YR                |  |  |
| 3. Jones, Evan CART SO<br>4. Podulka, Tim AUGI SR  |                            |                                 | 1832<br>1193   |                                      | 1822<br>1585  | 260.3<br>226.4                   | FIRST TE  | DB  | Billy Lynch (Augustana)   | 5-8                    | 170               | Sr.               |  |  |
| <ul><li>5. Wood, Shelby NPU JR</li><li>6. Dicken, Andy MILL JR</li></ul>   | 7<br>7                     |                                 | 1532<br>1202   |                                      | 1471<br>1367  | 210.1<br>195.3                   | 24<br>5<br>12   | DB<br>DB  | Robert Beauchamp (IWU)<br>Derek Sulo (North Central)            | 6-0<br>5-10            | 208<br>190        | Sr.<br>Jr.        |  |  |
| 7. Ladd, Kraig ÍWU JR  | 7                          | -41                             | 1377   | 237                                  | 1336  | 190.9                            | 6   | DB*<br>LB   | Pete Ittersagen (Wheaton)<br>Randy Wright (Elmhurst)            | 5-10<br>6-1            | 190<br>215        | Sr.<br>So.        |  |  |
| 8. Sulo, Dominic NCC JR<br>9. Gingg, Rocky WHEA SO   | 6<br>7                     | 618<br>620                      |  |                                      | 618<br>620  | 103.0<br>88.6                    | 53<br>40  | LB<br>LB  | Sam Jordan (Millikin)<br>Matt Wenger (North Central)            | 6-0<br>5-11            | 220<br>220        | Sr.<br>Jr.        |  |  |
| 10.Mueller, Jacob NPU SR   | 7                          | 418                             |  | 126                                  | 418   | 59.7                             | 44<br><b>38</b>   | LB<br><b>DL</b>   | Stephen Pagh (Wheaton)  Eric Smith (Augustana)                  | 6-2<br><b>6-2</b>      | 233<br><b>240</b> | Sr.<br><b>Sr.</b> |  |  |
| RECEIVE YDS/GAME CI  | G                          | Rec                             | Yds TD   | Long                                 | Avg/C   | Yds/G                            | 8<br>97   | DL<br>DL  | Alex Annes (Carthage)<br>Tim Janecek (North Central)            | 6-2<br>6-2             | 220<br>230        | Jr.<br>Jr.        |  |  |
| 1. Pokorny, Alex WHEA SR   | 7                          | 43                              | 770 9  | 56                                   | 17.9  | 110.0                            | 91  | DL  | Ben Kuenzle (Wheaton)6-3250                                     | )Sr.                   |                   |                   |  |  |
| <ol> <li>D'Angelo, Matt ELMH SR</li> <li>Koenenman, J CART JR</li> </ol>   | 7<br>7                     | 44<br>54                        | 731 7<br>630 1   | 47<br>49                             | 16.6<br>11.7  | 104.4<br>90.0                    | OFFENSE<br>FIRST TE                                       | ΔM  |   |                        |                   |                   |  |  |
| 4. Merchut, Nick CART JR   | 7                          | 43                              | 596 11   | 79                                   | 13.9  | 85.1                             | 9<br><b>1</b>   | QB<br><b>RB</b>   | Aaron Fanthorpe (North Centra<br>Jake Parke (Augustana)         | al) 5-11<br><b>6-0</b> | 185<br><b>205</b> | Jr.<br><b>Jr.</b> |  |  |
| <ol> <li>Cochiaro, Sam NPU FR</li> <li>Ceisel, Martin IWU SR</li> </ol>  | 7<br>7                     | 30<br>40                        | 561 7<br>521 3   | 95<br>57                             | 18.7<br>13.0  | 80.1<br>74.4                     | 27<br>34  | RB<br>RB  | Dominic Sulo (North Central)<br>Rocky Gingg (Wheaton)           | 5-10<br>5-10           | 200<br>205        | Jr.<br>So.        |  |  |
| 7. Kwasigroch, Jas AUGI SR   | 7                          | 26                              | 507 7  | 69                                   | 19.5  | 72.4                             | 89<br>81  | TE<br>WR  | Rick Podkowa (Illinois Wesleya<br>Jeff Koeneman (Carthage)      |                        | 255<br>203        | Sr.<br>Jr.        |  |  |
| 8. Kormelink, Matt MILL SR<br>9. Hlavac, Steve NCC SO  | 7<br>7                     | 37<br>35                        | 501 3<br>452 2   | 55<br>41                             | 13.5<br>12.9  | 71.6<br>64.6                     | 81<br>81  | WR  | Matt D'Angelo (Èlmhurst)  | 5-10                   | 170<br>205        | Sr.               |  |  |
| 10.Holmer, Mitch ELMH JR   | 7                          | 34                              | 431 4  | 39                                   | 12.7  | 61.6                             | 9   | WR<br>WR  | Martin Ceisel (Illinois Wesleyar<br>Alex Pokorny (Wheaton)      | 6-2                    | 185               | Sr.<br>Sr.        |  |  |
| ALL PURPOSE Team   | Cl                         | G                               | Rush Rc  | v PR                                 | KR Yds  | Ava/G                            | 79<br>63  | OL<br>OL  | Blaine Westemeyer (Aug)<br>Jim Tongue (Augustana)               | 6-5<br>6-5             | 280<br>265        | Jr.<br>Sr.        |  |  |
| 1. D'Angelo, Matt ELMH   | SR                         | 7                               | 53 731   | . 73                                 | 467 132   | 4189.1                           | 77<br>72  | OL<br>OL  | Travis Boothe (Illinois Wesleya<br>Josh Delancy (North Central) | 5-10                   | 270<br>280        | Jr.<br>Jr.        |  |  |
| <ol> <li>Parke, Jake AUGI</li> <li>Pokorny, Alex WHEA</li> </ol>   | JR<br>SR                   | 7<br>7                          | 273 307<br>0 770   |                                      | 233 870<br>67 837   | 124.3<br>119.6                   | 75  | OL  | Jesse Scott (Wheaton)   | 6-3                    | 300               | Sr.               |  |  |
| 4. Sulo, Dominic NCC   | JR                         | 6                               | 618 20   | 0                                    | 0 638   | 106.3                            | 12  | STS FIRST<br>RS   | *Pete Ittersagen (Wheaton)                                      | 5-10                   | 190               | Sr.               |  |  |
| <ol> <li>Mueller, Jacob NPU</li> <li>Hampton, Chris MILL</li> </ol>  | SR<br>SO                   | 7<br>6                          | 418 163<br>-1 202  | 36                                   | 46 704<br>364 601   | 100.6<br>100.2                   | 49<br>5   | P<br>K  | Adam Pucylowski (North Centr<br>Tim Ellingsen (Wheaton)         | al)6-2<br>6-3          | 215<br>215        | Sr.<br>Sr.        |  |  |
| 7. Gingg, Rocky WHEA   | SO                         | 7                               | 620 67   | 0                                    | 0 687   | 98.1                             | DEFENSE   |   |   |                        |                   |                   |  |  |
| 8. Koenenman, Jeff CART<br>9. Smith, Kody MILL   | JR<br>SO                   | 7<br>6                          | 50 630<br>21 160   | ) U<br>) 92                          | 0 680<br>238 511  | 97.1<br>85.2                     | SECOND <sup>2</sup>                                       | TEAM<br>DB  | Danny O'Donnell (Carthage)                                      | 5-7                    | 165               | Sr.               |  |  |
| 10.Merchut, Nick CART  | JR                         | 7                               | 0 596  | 0                                    | 0 596   | 85.1                             | 1<br>21   | DB<br>DB  | Jon Janus (Elmhurst)<br>Stefen Edwards (Millikin)               | 5-9<br>5-10            | 180<br>175        | Fr.<br>Sr.        |  |  |
| INTERCEPTIONS Team   | Cl                         | G                               | Int Yds  | TD                                   | Long  | Int/G                            | 19<br><b>9</b>  | DB<br><b>DB</b>   | Shane Woodward (Wheaton)  Brad Monier (Augustana)               | 6-0<br><b>6-1</b>      | 210<br><b>210</b> | Sr.<br><b>Sr.</b> |  |  |
| 1. Wenger, Matt NCC  | JR                         | 7                               | 5 116  |                                      | 51  | 0.71                             | 3<br><b>55</b>  | DB<br><b>LB</b>   | Roman Hunter (Illinois Wesley<br>Eric Meyer (Augustana)         | an)6-0<br><b>5-11</b>  | 190<br><b>215</b> | Jr.<br><b>Jr.</b> |  |  |
| <ol> <li>Paul, Dane ELMH</li> <li>Crouch, Adam IWU</li> </ol>  | SO<br>JR                   | 7<br>6                          | 4 9<br>3 90  | 0<br>1                               | 9<br>90   | 0.57<br>0.50                     | 12<br>44  | LB<br>LB  | Nate Hughes (Carthage)<br>Nick Nikolich (Illinois Wesleyar      | 5-10                   | 224<br>210        | Sr.<br>Jr.        |  |  |
| 4. Edwards, Stefen MILL  | SR                         | 7                               | 3 80   | 0                                    | 32  | 0.43                             | 43<br>47  | LB<br>LB  | David Treglown (North Central<br>Dan Souder (Illinois Wesleyan  | 5-11                   | 220<br>205        | Sr.<br>Sr.        |  |  |
| Langs, Tyler WHEA<br>Lynch, Billy AUGI   | JR<br>SR                   | 7<br>7                          | 3 71<br>3 63   | 0<br>0                               | 50<br>29  | 0.43<br>0.43                     | <b>94</b><br>90   | DL<br>DL  | Jake Snider (Augustana) Max Brooks (Illinois Wesleyan)          | 6-0                    | <b>280</b> 245    | <b>Sr.</b><br>So. |  |  |
| Woodward, Shane WHEA   | SR                         | 7                               | 3 46   | 1                                    | 32  | 0.43                             | 91<br>99  | DL<br>DL  | Chase Gruening (Millikin) Nick Theobald (Wheaton)               | 5-9<br>6-4             | 235<br>280        | So.<br>Jr.        |  |  |
| Venier, Tyler NCC<br>Hunter, Roman IWU   | SR<br>JR                   | 7<br>7                          | 3 2<br>3 0   | 0<br>0                               | 2<br>0  | 0.43<br>0.43                     | 46<br>53  | DL<br>DL  | Joe Stumpfoll (Elmhurst)  | 6-1<br>6-1             | 255<br>230        | Jr.<br>Jr.        |  |  |
| 10.Hoette, Tim MILL  | JR                         | 6                               | 2 25   | 0                                    | 18  | 0.33                             |   | DL  | Hector Galvan (Millikin)  | 0-1                    | 230               | JI.               |  |  |
| PASS EFFICIENCY Team CI  | G                          | Att                             | Cmp Int  |                                      | Yds TD  | Eff.                             | OFFENSE<br>SECOND   |   | Tim Bodulka (Augustana)   | 5-7                    | 150               | e-                |  |  |
| <ol> <li>Schulz, Chris CART SO</li> <li>Norris, Sean WHEA JR</li> </ol>  | 7<br>7                     | 9<br>194                        | 5 1<br>118 8   |                                      | 101 2<br>1801 17  | 200.9<br>159.5                   | 11<br>3   | <b>QB</b><br>QB   | Tim Podulka (Augustana)<br>Sean Norris (Wheaton)                | 6-0                    | 200               | Sr.<br>Jr.        |  |  |
| 3. Podulka, Tim AUGI SR<br>4. Ladd, Kraig IWU JR   | 7<br>7                     | 142<br>204                      | 97 6<br>120 5  |                                      | 1193 12<br>1377 12  | 158.3<br>130.0                   | <b>24</b><br>34   | RB<br>RB  | Josh Galliart (Augustana)<br>Jacob Mueller (North Park          | <b>6-0</b><br>5-9      | <b>200</b><br>190 | <b>Sr.</b><br>Şr. |  |  |
| 5. Jones, Evan CART SO   | 7                          | 276                             | 168 10   | 60.9                                 | 1832 15   | 127.3                            | 88<br><b>86</b>   | TE<br><b>WR</b>   | Mike Berttucci (Wheaton)  Jason Kwasigroch (Aug)                | 6-2<br><b>6-3</b>      | 240<br><b>210</b> | Jr.<br><b>Sr.</b> |  |  |
| 6. Kudyba, Chris ELMH SR<br>7. Wood, Shelby NPU JR   | 7<br>7                     | 274                             | 147 13   | 53.6                                 | 1875 18<br>1532 14  | 119.1<br>108.0                   | 15<br>84  | WR<br>WR  | Matt Kormelink (Millikin)<br>Nick Merchut (Carthage)            | 6-2<br>6-5             | 230<br>202        | Sr.<br>Jr.        |  |  |
| 8. Dicken, Andy MILL JR  | 7                          | 224                             | 113 4  | 50.4                                 | 1202 7  | 102.3                            | 14<br>63  | WR<br>OL  | Steve Hlavac (North Central)<br>Terrance Clark (Carthage)       | 5-9<br>6-3             | 192<br>245        | So.<br>So.        |  |  |
| PUNTING Team   | Cl                         | G                               | Punts  | Yds                                  |   | g Avg                            | 79<br>60  | OL<br>OL  | Kyle Foster (Elmhurst)<br>Keely Flood (Illinois Wesleyan)       |                        | 255<br>265        | Sr.<br>Jr.        |  |  |
| <ol> <li>Pucylowski, Ada NCC</li> <li>Lomnicki, Tyler ELMH</li> </ol>  | SR<br>JR                   | 7<br>7                          | 29<br>27   | 1152<br>1028                         |   | 39.7<br>38.1                     | 78<br>73  | OL<br>OL  | Brian Blomquist (Millikin)<br>Kyle Antos (North Central)        | 6-3<br>6-2             | 325<br>235        | So.<br>So.        |  |  |
| 3. Zic, Dennis IWU   | SO<br>SD                   | 7                               | 24   | 889                                  | 60  | 37.0                             | 72  | OL  | Mike Orr (Wheaton)  | 6-1                    | 245               | Sr.               |  |  |
| <ol> <li>Galliart, Josh AUGI</li> <li>McNeiece, James CART</li> </ol>  | SR<br>SO                   | 7<br>7                          | 15<br>19   | 541<br>671                           | 58<br>52  | 36.1<br>35.3                     |   |   |   |                        |                   |                   |  |  |
| 6. Hart, Kevin NPU<br>7. Thompson, Danny MILL  | FR                         | 7<br>6                          | 33<br>38   | 1164<br>1309                         |   | 35.3<br>34.4                     |   |   |   |                        |                   |                   |  |  |
| 7. THOMPSON, Daning MILL   | 11                         | U                               | 50   | 100                                  | , ,,  | J-1.T                            |   |   |   |                        |                   |                   |  |  |

### Vikings roll up 7-3 record and second place finish in CCIW; New offense is a hit as Augustana extends streak of non-losing seasons to 30 straight

The legacy left by the 2008 Augustana football team will be one of a team that answered an awful lot of questions. Heading into the year the Vikings were coming off a 5-5 season in 2007 and uncharacteristic 3-4 mark in the College Conference of Illinois & Wisconsin. There was also the matter of the implementation of a new offensive scheme and the adjustment of dealing with a new defensive coordinator. Throw in the fact that of the 10 games on the schedule, five would be at night and Augustana had not won a night game since the 2005 season, when the current crop of seniors were freshmen.

When the 2008 season ended on November 15 with a solid 34-13 victory When the 2008 season ended on November 15 with a solid 34-13 victory over Millikin, everyone associated with the storied and tradition-laden program could nod with satisfaction. The questions, as plentiful as they were, had all been answered. Veteran head coach Jim Barnes led his team to a 7-3 overall record, including a 5-2 mark in the CCIW that was good enough for second place. The spread offense jelled nicely and Barnes even mixed in some of the "old Augie" attack so that the Vikings once again led the league in rushing while still managing to have three receivers with over 28 catches. New defensive coordinator Rob Cushman fit in nicely and his undersized, yet scrappy unit led the CCIW in fewest points allowed and finished seventh in NCAA Division III in that category.

The night game situation? Not a problem as Augustana went 4-1 under the lights including key road wins at Illinois Wesleyan and Carthage - two places where the Vikings suffered defeats at night just a year earlier.

For a team with questions and considering the transitional phase of the offense and defense, questions were all answered in a positive way.

The biggest change, of course, was the offensive style as senior quarter-back Tim Podulka (Elk Grove HS, Elk Grove Village, Ill.) was the trigger man of the spread attack. The Vikings experimented with it last year but 2008 saw a complete commitment to the new style and Podulka proved to be the right guy to spearhead the change. Not big by anybody's standard, Podulka was a gritty and gutty field general who led the team in both rushing and passing. He gained 529 yards on 113 rushing attempts with six touchdowns and he passed for 1,570 yards by completing 140 of 204 passes with 12 touchdowns. The 1,570 yards passing is the second highest single season mark in school bictory. est single season mark in school history.

While the spread offense was different, the Vikings still stayed with the long-held philosophy around Ericson Field of controlling the game on the ground. They averaged 204.6 yards per game rushing, numbers that paled in comparison to the wing-T days of averaging 300-plus yards per game but healthy numbers nonetheless. Senior Josh Galliart (Orion HS, Orion, III.) was the second leading rusher with 460 yards on 121 carries and three touchdowns while junior Jake Parke (St. Joseph-Ogden HS, St. Joseph, III.) added 345 rushing yards on 62 attempts with a team leading 10 touchdowns. Midway through the season sophomore Robert Wood (Rockford Boylan HS, Rockford, III.) caught his stride and he finished with 281 yards on 28 carries, an average of a whopping 10.0 yards-per-attempt. yards on 28 carries, an average of a whopping 10.0 yards-per-attempt.

It helped that the offensive line grew and matured with each game. In the season opening 21-6 win over Coe the Vikings struggled, gaining just 192 yards of total offense with the rushing attack able to generate just 152 on 48 tries. With senior center Jim Tongue (Conant HS, Hoffman Estates, Ill.) and junior tackle Blaine Westemeyer (Blue Valley Northwest HS, Overland Park, Kansas) providing the leadership, the rest of the group made constant progress. Junior David Brickner (Rock Island Alleman HS, Rock Island, Ill.) and sophomores Drew Hansen (Downers Grove South HS, Downers Grove Ill.), Adam Bohland (Orion HS, Orion, Ill.) and Mark Constantine (Waubonsie Valley HS, Naperville, Ill.) meshed nicely. In a 41-28 loss at North Central on November 8 with the conference title on 41-28 loss at North Central on November 8 with the conference title on the line, the offensive line enjoyed perhaps its finest hour as the Vikings rushed for 304 yards on a Cardinal unit that had allowed just 200 yards in total rushing in five previous league games.

One of the reasons for going to the spread offense, however, was to get more players involved and that certainly happened. Parke led the team in receptions with 46 for 413 yards and two touchdowns and he nearly established a new Augustana school record for catches in a single season. Parke finished just four catches behind the current record of 50, which was set by Paul Ander way back in 1968. Parke wasn't the only threat was capital happen was capital happen was in the prefined to have a capital happen was in the prefined to the prefin was set by Paul Ander Way back in 1968. Parke wasn't the only threat out on the perimeter, however, as senior Jason Kwasigroch (Carmel HS, Wauconda, Ill.) chipped in with 33 catches for 561 yards and seven touchdowns and junior Matt Downing (Morton HS, Morton, Ill.) added 28 receptions for 330 yards. Junior Henry Deters (Tolono-Unity HS, Tolono, Ill.) showed his versatility by catching 19 passes for 147 yards and two touchdowns and rushing for 201 yards on 33 attempts with three touchdowns.

While the change in offense drew most of the attention, the defense quietly did its job, keeping the Vikings in games, especially early in the season with team concept of getting everyone involved. Cushman's unit was tough to run against and even tougher to score on. In seven of the 10 games the Vikings held opponents under 81 yards rushing and only two teams (Wheaton and North Central) were able to score more than 20 points.

Junior linebacker Eric Meyer (Harlem HS, Machesney Park, Ill.) was the tackle leader with 79 total tackles (54 solos and 25 assists) while senior cornerback Billy Lynch (Loyola Academy, Chicago, III.) pitched in with 70 (51 solos and 19 assists). Lynch also led the team in interceptions with four. Meyer led a very active linebacker corps that also included senior Wyatt Brieser (Geneseo HS, Atkinson, III.) and John Mago (Cary Grove HS, Cary, III.) among the team's tackle leaders. Brieser totaled 54 (29 & 25) while Mago racked up 45 (36 & 9).

The Vikings gave up an average of 13.4 points and 370.3 yards of total offense per game. They allowed just 92.9 yards rushing per game and only 3.1 yards per carry.

Westemeyer was honored at the end of the season by being named to the ESPN — The Magazine Academic All-America team by the College Sports Information Directors of America (CoSIDA). He is the 126th athlete in Augustana history to earn Academic All-America honors as the Vikings rank sixth in the nation in number of Academic All-Americans produced. Westemeyer and defensive end Eric Smith (Flanagan HS, Flanagan, Ill.) were both first team Academic All-District. Parke, punter Andy Klink (McHenry East HS, McHenry, Ill.) and Meyer were second team Academic All-District.

Westemeyer and Parke were first team all-conference picks for the second year in a row. Joining them on the first team were Tongue, Lynch and Smith. Senior safety Brad Monier (Bureau Valley HS, Walnut, Ill.), senior defensive tackle Jake Snider (Troy Triad HS, Troy, Ill.), Meyer, Podulka, Galliart and Kwasigroch were all second team all-conference selections.

#### 2008 AUGUSTANA FOOTBALL SUPERLATIVES

#### NDIVIDUAL AWARD WINNERS

NCAA DIVISION III ALL-NORTH REGION (D3football.com) – Blaine Westemeyer, OT CCIW ALL-CONFERENCE SELECTIONS – First team: Jake Parke, RB, Blaine Westemeyer, OT, Jim Tongue, OC, Billy Lynch, CB, Eric Smith, DE...Second team: Brad Monier, S, Jake Snider, DL, Eric Meyer, LB, Tim Podulka, QB, Josh Galliart, RB, Jason Kwasigroch, WR. CCIW PLAYERS OF THE WEEK – 11/17/08 – Jake Parke, RB vs. Millikin...10/06/08 – Tim

CoSIDA ACADEMIC ALL-AMERICA – Blaine Westemeyer, OT, first team
CoSIDA ACADEMIC ALL-DISTRICT – Blaine Westemeyer, OT, first team & Eric Smith, DE, first team...Andy Klink, P, second team, Jake Parke, RB, second team & Eric Meyer, LB, second team.

CCIW JACK SWARTZ AWARD – Blaine Westemeyer
CCIW ACADEMIC ALL-CONFERENCE – Brock Alekna, Corbett Ball, Mark Constantine, Chris
Green, Danny Hilby, Brandon Holl, Kyle Hundman, Andrew Klink, Adam Krejci, John Mago,
Brandan McAtee, Mitch McGilliard, Eric Meyer, Jake Parke, Matt Pautz, Peter Rasmussen,
Andrew Rosset, David Sally, Eric Smith, David Venegoni, Jason Wagner, Blaine Westemeyer, Cody Wickenhauser, Robert Woods.

#### **ADDITIONS TO AUGUSTANA'S TOP TEN LISTS**

CAREER PASSING YARDS – 1,962 (Tim Podulka moves into sixth place)
CAREER PASS RECEPTIONS – 80 (Jason Kwasigroch moves into fifth place) SINGLE SEASON PASSING YARDS – 1,570 (Tim Podulka moves into second place) SINGLE SEASON PASS RECEPTIONS – 46 (Jake Parke moves into second place)
SINGLE SEASON PASS RECEPTIONS – 33 (Jason Kwasigroch moves into tie for seventh

#### **TEAM AWARDS**

MOST VALUABLE OFFENSIVE PLAYER - Tim Podulka MOST VALUABLE DEFENSIVE PLAYER - Billy Lynch MOST VALUABLE DEFENSIVE PLAYER – BIIJY LYNCH
MOST VALUABLE SPECIAL TEAMS PLAYER – Andrew Rosset
JERRY FRECK AWARD – Matt Mencarini
MOST VALUABLE FIRST YEAR DEFENSIVE PLAYER – Ben Hall
MOST VALUABLE FIRST YEAR OFFENSIVE PLAYER – Kyle Hundman
SCOUT TEAM OFFENSIVE MVP – Tyler Trimberger
SCOUT TEAM DEFENSIVE MVP – Ryan Lee

# AUGUSTANA 21, COE 6 on September 6 in Rock Island, Illinois

Junior Jake Parke (St. Joseph-Ogden HS, St. Joseph, III.) didn't gain a lot of yards but he found the end three times and the defense forced four turnovers as Augustana defeated Coe 21-6 in the 2008 season opener for both teams on Saturday, September 6 under the lights at Ericson Field.

Parke only gained 15 yards on nine rushing attempts but he scored on runs of five, one and one and senior Ryan Gibbons (**Peoria Richwoods HS, Peoria, III.**) booted three extra points as the Vikings defeated a Ko-Hawk team that was 7-3 a year ago and is one of the pre-season favorites in the Iowa Intercollegiate Athletic Conference.

The defense, which is under the direction of first year coordinator Rob Cushman, allowed just 64 yards rushing on 26 attempts and sacked Coe quarterback CJ Feller three times for 22 yards. The KoHawks did throw for 201 yards but only scored once in the game and that came after an Augustana turnover put the ball on the six yard line.

Parke's first touchdown came with 5:07 left in the first quarter and it capped a seven play, 61 yard drive. The Viking defense had turned Coe away on a fourth and one play at the Augustana 38 when Feller was thrown for a one yard loss by linebackers Eric Meyer (Harlem HS, Machesney Park, III.) and Danny Hilby (Chatham Glenwood HS, Chatham, III.). Henry Deter's (Tolono Unity HS, Tolono, III.) 36 yard dash to the five set up Parke's score.

Coe tied the ball with :40 left in the first quarter. Tom Breitbach intercepted Viking quarterback Tim Podulka (Elk Grove HS, Elk Grove Village, III.) at the 18 and returned it 12 yards to the six. On the next play Sam Hammes ran it in for a six yard touchdown. The extra point attempt failed and Augustana held a 7-6 lead. Midway through the second quarter Park returned Cody Kriegel's punt 44 yards to the six and three plays later he scored from the one yard line to make it 14-6.

With the score 14-6 heading into the second half, Augustana was fighting a losing battle in the field position department, starting back-to-back drives its own two yard line. The defense held Coe at bay however and sophomore John Mago (Cary Grove HS, Cary, III.) came up with a big play early in the fourth quarter. The Kohawks had drive to the Viking 24 and had first and 10. After an illegal procedure penalty placed the ball back on the 29, Mago stepped in front of Feller's pass at the 23 to end the drive.

That gave Augustana the ball on its own 23 with 13:01 left and clinging precariously to a 14-6 lead. The Vikings drove to midfield before the drive stalled and Andy Klink (McHenry East HS, McHenry, III.) was called on to punt. His put was fumbled at the Coe 16 and Deters eventually recovered the loose ball at the 20 with 7:11 remaining. It took six plays to travel the 20 yards but Parke scored for the third time on the evening, this time from a yard out, to make it 21-6. There was just 3:26 left on the clock when Parke hit paydirt.

On the ensuing drive, any Coe hopes ended when Jake Snider (**Troy Triad HS, Troy, Ill.**) came up with one sack of Feller and Hilby and Preston Jones (**Bureau Valley HS, Sheffield, Ill.**) combined on another.

The Vikings were outgained in total offense by a count of 265 to 192 but did manage to dust off the running game to the tune of 152 yards, with Deters leading the way with 54 yards on just eight carries. Josh Galliart (**Orion HS, Orion, Ill.**) had 46 yards on 18 attempts. Hammes led the Coe rushing game with 79 yards on 17 tries.

Senior cornerback Billy Lynch (**Loyola Academy, Chicago, Ill.**) and Meyer combined for the team lead in tackles with 10 each and the Augustana offense did manage to control the clock for 34:50 compared to 25:10 for Coe.

 Score by Quarters
 1
 2
 3
 4
 Score

 Coe
 6
 0
 0
 0
 6

 Augustana
 7
 7
 0
 7
 21

#### Scoring Summary:

1st 05:07 AUGIE - Jake Parke 5 yd run (Ryan Gibbons kick)
00:40 COE - Sam Hammes 6 yd run (Nick Ratchford rush failed)
2nd 07:02 AUGIE - Jake Parke 1 yd run (Ryan Gibbons kick)
4th 03:26 AUGIE - Jake Parke 1 yd run (Ryan Gibbons kick)

|                            | COE     | AUGIE   |
|----------------------------|---------|---------|
| FIRST DOWNS                | 15      | 8       |
| RUSHES-YARDS (NET          | 26-64   | 48-152  |
| PASSING YDS (NET)          | 201     | 40      |
| Passes Att-Comp-Int        | 32-22-2 | 13-6-1  |
| TOTAL OFFENSE PLAYS-YARDS  | 58-265  | 61-192  |
| Fumble Returns-Yards       | 0-0     | 0-0     |
| Punt Returns-Yards         | 6-40    | 1-44    |
| Kickoff Returns-Yards      | 4-55    | 2-42    |
| Interception Returns-Yards | 1-12    | 2-8     |
| Punts (Number-Avg)         | 4-35.5  | 7-44.7  |
| Fumbles-Lost               | 3-2     | 1-1     |
| Penalties-Yards            | 7-46    | 2-20    |
| Possession Time            | 25:10   | 34:50   |
| Third-Down Conversions     | 2 of 11 | 7 of 17 |
| Fourth-Down Conversions    | 0 of 2  | 2 of 2  |
| Red-Zone Scores-Chances    | 1-2     | 3-4     |
| Sacks By: Number-Yards     | 0-0     | 3-22    |

**RUSHING:** Coe-Sam Hammes 17-79; Michael Rozum 2-5; Tom Breitbach 1-2; Justin Bakke 1-0; CJ Feller 5-minus 22. Augustana-Henry Deters 8-54; Josh Galliart 18-46; Tim Podulka 9-20; Andy Klink 4-17; Jake Parke 9-15.

PASSING: Coe-CJ Feller 22-32-2-201. Augustana-Tim Podulka 6-13-1-40.

**RECEIVING:** Coe-Nick Ratchford 5-53; Sam Hammes 4-16; Tom Breitbach 3-32; Robert Welborn 3-30; Kelvin Lee 3-29; Michael Rozum 2-21; Ryan Jones 1-15; Herve Cantrell 1-5. Augustana-Matt Downing 2-19; Jake Parke 2-11; Jason Kwasigroch 2-10.

**INTERCEPTIONS:** Coe-Tom Breitbach 1-12. Augustana-Andrew Schweitzer 1-8; John Mago 1-0.

**FUMBLES:** Coe-Nick Ratchford 1-0; Seth Paysen 1-1; Kelvin Lee 1-1. Augustana-Josh Galliart 1-1.

**SACKS (UA-A):** Coe-None. Augustana-Wyatt Brieser 1-0; Eric Smith 1-0; Jake Snider 1-0.

**TACKLES (UA-A):** Coe-Tate Harrison 8-7; Calvin Thomas 6-3; Aaron Hadenfeldt 5-3; Ross Yeast 3-4; Jordan Wilkens 3-1; Matt Danner 2-2; Kyle Brockmeyer 2-2; Kyle Polich 1-3; Taylor Stroud 1-2; Jordan Pinckney 2-0; Daniel Wagner 2-0; Tom Breitbach 1-1; Connor Worthington 1-0; Jay Miller 1-0; Nick Ratchford 1-0. Augustana-Billy Lynch 6-4; Eric Meyer 5-5; Aaron Setchell 6-1; Preston Jones 4-2; Jake Snider 3-1; Eric Smith 1-3; Wyatt Brieser 2-1; Danny Hilby 1-2; Brad Monier 1-2; Brandon Holl 1-1; Jimmy Hallene 1-1; Hudson Wikoff 1-1; Adam Krejci 0-2; Andrew Rosset 1-0; Ben Hall 1-0; Adam Devine 1-0; Henry Deters 1-0; Tim Podulka 1-0; Andrew Schweitzer 1-0; Josh Galliart 1-0.

## AUGUSTANA 30 , GREENVILLE 0 on September 13 in Rock Island, Illinois

ROCK ISLAND, Ill. – An extremely efficient offensive performance in the second half led the way as Augustana defeated, Greenville 30-0 in non-conference football action on Saturday, September 13 under the lights at Ericson Field. Clinging to a 6-0 halftime lead, the Vikings scored on their first four possessions of the second half with three touchdowns and one field goal. The fifth, and final, drive of the second half ended when the clock ran out with the ball on Panther 12.

Senior quarterback Tim Podulka (Elk Grove HS, Elk Grove Village, Ill.) was extremely effective at the controls of the offense, especially in the second half. He ended the game with 135 yards passing on 15 of 18 with one interception and he led the team in rushing with 90 yards on 10 attempts. As a team Augustana piled up 449 yards of total offense (289 rushing and 160 passing) with 289 of those total offense yards coming in the second half.

The Vikings sputtered on their first two drives of the game before getting the ball on their own 22 with 10:03 left in the second quarter. A 25 yard pass from Podulka to Jake Parke (St. Joseph-Ogden HS, St. Joseph, III.) on the second play of the drive got things started and eventually Andy Klink (McHenry East HS, McHenry, III.) hit pay dirt with a five yard touchdown run with 5:00 left before halftime. Ryan Gibbons (Peoria Richwoods HS, Peoria, III.) missed the extra point and the score was 6-0

Greenville drove down the field and went 58 yards on 14 plays before senior cornerback Billy Lynch (Loyola Academy, Chicago, III.) intercepted Greenville quarterback Dominic Kegel's pass in the end zone with just 18 seconds left before intermission.

The second half belonged to Augustana as the Viking defense limited the visitors to just 54 yards and only 13 offensive plays in the final 30 minutes. On the flip side, the Augustana defense kicked things into high gear, starting with the opening kickoff. Klink scored his second touchdown of the night, this time on a one yard run to cap a 61 yard, 10 play drive. Gibbons drilled the extra point and the Vikings led 13-0 with 9:51 left in the third quarter.

Parke scored on an eight yard run with 2:38 left in the third to make it 20-0 and put the finishing touches on an eight play, 70 yard drive. Sophomore quarterback Stephen McGough (Moline HS, Moline, III.) tallied on a one yard quarterback sneak early in the fourth quarter (9:20 left) and that made it 27-0 after Gibbons' extra point. On the ensuing kickoff by the Vikings Phil Prosia (Mountain Vista HS, Littleton, Colorado) the ball landed at the Greenville 24 and was recovered by Augustana. The Vikings drove to the three and on fourth and one Gibbons kicked a 20 yard field qoal to account for the final score of 30-0.

Augustana held the ball for 23:29 of the second half compared to just 6:31 for Greenville. The Vikings forced three fumbles and intercepted two passes and allowed the Panthers just 195 yards of total offense (130 rushing and 65 passing). Eric Meyer (Harlem HS, Machesney Park, Ill.) led the team in tackles for the second consecutive week with 10 (eight solo and two assists) while senior cornerback Lynch had seven tackles (six solos and one assist) with a forced fumble, a fumble recovery and an interception.

While Podulka led the ground game with 90 yards, senior Josh Galliart (**Orion HS, Orion, Ill.**) pitched in with 70 yards on 15 carries and Parke added 42 on five. A total of eight different Augustana players caught passes with Parke leading the way with five receptions for 47 yards and Matt Downing (**Morton HS, Morton, Ill.**) had four for 44.

Kagel led the Greenville offense with 53 yards rushing and 65 yards passing on eight of 18 with two interceptions.

Augustana is now 2-0 on the season while Greenville falls to 0-2. The Vikings will now have a week off before heading to Platteville, Wisconsin on Saturday, September 27 to take on the UW-Platteville Pioneers in a 6:00 p.m. contest.

| Score by Quarters | 1 | 2 | 3  | 4  | Score | 9 |
|-------------------|---|---|----|----|-------|---|
| Greenville        | 0 | 0 | 0  | 0  | 0     |   |
| Augustana         | 0 | 6 | 14 | 10 | 30    |   |

#### **Scoring Summary:**

| 2nd | 05:00 AUGIE - Andy Klink 5 yd run (Ryan Gibbons kick failed) |
|-----|--|
| 3rd | 09:51 AUGIE - Andy Klink 1 yd run (Ryan Gibbons kick)        |
|     | 02:38 AUGIE - Jake Parke 8 yd run (Ryan Gibbons kick)        |
| 4th | 09:20 AUGIE - Stephen McGough 1 yd run (Ryan Gibbons kick),  |
|     | 05:26 AUGIE - Ryan Gibbons 20 yd field goal                  |

|                            | GCFB    | AUGIE   |
|----------------------------|---------|---------|
| FIRST DOWNS                | 13      | 28      |
| RUSHES-YARDS (NET)         | 31-130  | 46-289  |
| PASSING YDS (NET)          | 65      | 160     |
| Passes Att-Comp-Int        | 18-8-2  | 22-19-1 |
| TOTAL OFFENSE PLAYS-YARDS  | 49-195  | 68-449  |
| Fumble Returns-Yards       | 0-0     | 0-0     |
| Punt Returns-Yards         | 0-0     | 0-0     |
| Kickoff Returns-Yards      | 5-59    | 1-20    |
| Interception Returns-Yards | 1-21    | 2-0     |
| Punts (Number-Avg)         | 3-31.0  | 0.0-0   |
| Fumbles-Lost               | 4-3     | 0-0     |
| Penalties-Yards            | 5-30    | 8-60    |
| Possession Time            | 22:53   | 37:07   |
| Third-Down Conversions     | 4 of 10 | 6 of 8  |
| Fourth-Down Conversions    | 1 of 2  | 0 of 1  |
| Red-Zone Scores-Chances    | 0-1     | 5-6     |
| Sacks By: Number-Yards     | 0-0     | 1-5     |

**RUSHING:** Greenville-Kegel, Dominic 10-53; Kennedy, Antoine 7-33; Camarillo, Estaban 10-26; Blanks, Ketrone 3-15; Brown, Adonis 1-3. Augustana-Tim Podulka 10-90; Josh Galliart 15-70; Jake Parke 5-42; Stephen McGough 5-39; Andy Klink 9-36; Mike Kilroy 1-13; TEAM 1-minus 1.

**PASSING:** Greenville-Kegel, Dominic 8-18-2-65. Augustana-Tim Podulka 15-18-1-135; Stephen McGough 4-4-0-25.

**RECEIVING:** Greenville-Friedrich, Zach 4-45; Cunningham, Daniel 3-17; Camarillo, Estaban 1-3. Augustana-Jake Parke 5-47; Matt Downing 4-44; Jason Kwasigroch 3-28; David Sally 2-14; Josh Galliart 2-4; Corbett Ball 1-9; Zachary McCullough 1-8; Henry Deters 1-6.

**INTERCEPTIONS:** Greenville-Medina, Kyle 1-21. Augustana-John Mago 1-0; Billy Lynch 1-0.

**FUMBLES:** Greenville-Kegel, Dominic 2-2; TEAM 1-1; Camarillo, Estaban 1-0. Augustana-None.

SACKS (UA-A): Greenville-None. Augustana-Adam Krejci 1-0.

**TACKLES (UA-A):** Greenville-Schneider, Scott 6-2; Jarzynka, Grant 5-3; Klousia, Kenyon 6-1; Holmes, Alex 4-2; Willis, J.J. 3-2; Townsend, Edgar 4-0; Young, Garrett 3-1; Deayon, Joel 2-2; Del Buono, Micah 3-0; Binder, James 2-1; Lozano, Andy 2-0; Stevens, Bryce 2-0; Jones, Bobby 1-1; Vance, Peter 1-0; Holmes, Benjamin 1-0; Beach, Xavier 1-0; Loeschner, Peter 1-0; Metzger, Nate 0-1; Andrews, Joseph 0-1; Wright, Darrius 0-1. Augustana-Eric Meyer 8-2; Billy Lynch6-1; Cody Wickenhauser 3-2; Andrew Schweitzer 4-0; Danny Hilby 3-0; Preston Jones 2-1; John Mago 2-0; Jake Snider 2-0; Hudson Wikoff 2-0; Adam Krejci 2-0; Eric Smith 1-0; Pete Schimeck 1-0; Andrew Rosset 1-0; Tim Podulka 1-0; Aaron Setchell 1-0; Brad Monier 1-0.

## **UW-PLATTEVILLE 13, AUGUSTANA 9** on September 27 in Rock Island, Illinois

PLATTEVILLE, Wisconsin – In a defensive struggle, the Augustana Vikings fell from the ranks of the undefeated by a score of 13-9 at Wisconsin-Platteville in the final non-conference game of the 2008 season. After allowing scores (two field goals and a touchdown) on the Pioneers first three possessions of the contest, Augustana's defense caught it rhythm Over the final seven possessions of the game the Viking defenders gave up a total of 71 yards of offense on 34 plays.

It didn't look so bright at the beginning as Platteville scored on its first possession when Tony Smidl kicked a 39 yard field goal to give the Pioneers a 3-0 lead midway through the first quarter (6:30). The drive was set up when Augustana punter Andy Klink (McHenry East HS, McHenry, III.) was intercepted at the Platteville 42 by Eric Jensen on the Vikings' first possession of the game. Jensen returned the ball five yards to the 47 and the Pioneers drove to the 22 before they were forced to kick a field goal.

Augustana came right back and put together a 12 play, 72 yard drive that ended when Jake Parke (St. Joseph-Ogden HS, St. Joseph, III.) scored on a one yard run. The big play in the drive was a 26 yard completion by quarterback Tim Podulka (Elk Grove HS, Elk Grove Village, III.) to Parke on a third and 12 situation. Phil Prosia (Mountain Vista HS, Littleton, Col.) kicked the extra point to give the Vikings a 7-3 lead just two seconds into the second quarter.

Platteville answered with its only long drive of the game, going 68 yards in 12 plays with quarterback Mitch Shadley hitting Nick Grosso from 12 yards away for the touchdown. Smidl's extra point made it 10-7 with 5:41 left before halftime.

When Augustana got the ball back the offense couldn't gain a first down and a short punt went out of bounds at the Viking 46. Platteville moved to the 14 before the defense stiffened again and Smidl kicked a 31 yard field goal to make it 13-7 with 4:07 left before intermission.

In the second half the Vikings drove inside the host's 26 yard line three times but came up empty on each occasion. The first time the drive ended at the 26 on downs and the second one resulted in a missed 32 yard field goal by Prosia. The third time that Augustana threatened was late in the game when the Vikings got to the 13 with less than two minutes to go only to have a fumble thwart the threat.

Wisconsin-Platteville took a safety with :14 left to account for the final score.

Augustana moved the ball on offense, gaining a total of 349 yards (202 passing and 147 rushing) but was unable to translate that into points. Podulka connected on 22 of 31 passing for 202 yards with Henry Deters (Tolono-Unity HS, Tolono, III.) catching five of those balls for 65 yards. Parke had five catches for 48 yards and Josh Galliart (Orion HS, Orion, III.) also had five receptions for 26 yards. The Vikings also picked up 147 yards on the ground with Galliart leading the way with 77 yards on 17 attempts.

The Augustana defense gave up just 218 yards of total offense (81 rushing and 137 passing) with 147 of those yards coming in the Pioneers' first three possessions. The Vikings held Platteville to just three of 14 on third down conversions. Senior safety Brad Monier (Bureau Valley HS, Walnut, III.) led the team in tackles with eight while Jake Snider (Triad HS, Troy, III.) and Preston Jones (Bureau Valley HS, Sheffield, III.) each had seven. Augustana sacked Shadley twice and had six tackles for loss in the game.

With the loss the Vikings fall to 2-1 on the season while Platteville moves to 2-1. It also denied Augustana head coach his 100th collegiate coaching victory.

| Score by Quarters | 1 | 2  | 3 | 4 | Sco | re |
|-------------------|---|----|---|---|-----|----|
| Augustana         | 0 | 7  | 0 | 2 | 9   |    |
| UW-Platteville    | 3 | 10 | 0 | 0 | 13  |    |

### Scoring Summary:

1st 06:30 UWP - Tony Smidl 39 yd field goal

2nd 14:58 AUGIE - Jake Parke 1 yd run (Phil Prosia kick), 09:17 UWP - Nick Grosso 12 yd pass from Mitch Shadley

(Tony Smidl kick)

04:07 UWP - Tony Smidl 31 yd field goal,

4th 00:08 AUGIE - Jack Madden safety

|                            |       | AUGIE   | UWP         |
|----------------------------|-------|---------|-------------|
| FIRST DOWNS                | 18    | 14      |             |
| RUSHES-YARDS (NET)         |       | 34-147  | 38-81       |
| PASSING YDS (NET)          |       | 202     | 137         |
| Passes Att-Comp-Int        |       | 32-2    | 2-1 23-15-0 |
| TOTAL OFFENSE PLAYS-YA     | RDS   | 66-349  | 61-218      |
| Fumble Returns-Yards       |       | 0-0     | 0-0         |
| Punt Returns-Yards         |       | 0-0     | 1-13        |
| Kickoff Returns-Yards      |       | 5-50    | 2-55        |
| Interception Returns-Yards |       | 0-0     | 1-5         |
| Punts (Number-Avg)         |       | 3-34.0  | 6-37.3      |
| Fumbles-Lost               |       | 2-2     | 1-0         |
| Penalties-Yards            |       | 6-54    | 11-88       |
| Possession Time            | 31:06 | 28:54   |             |
| Third-Down Conversions     |       | 8 of 15 | 3 of 14     |
| Fourth-Down Conversions    |       | 1 of 3  | 2 of 3      |
| Red-Zone Scores-Chances    |       | 1-3     | 3-3         |
| Sacks By: Number-Yards     |       | 2-17    | 2-5         |

**RUSHING:** Augustana-Josh Galliart 17-77; Robert Wood 3-29; Tim Podulka 9-27; Jake Parke 4-15; TEAM 1-minus 1. UW-Platteville-Mike Genslinger 23-63; Mitch Shadley 15-18.

**PASSING:** Augustana-Tim Podulka 22-31-0-202; Andy Klink 0-1-1-0. UW-Platteville-Mitch Shadley 15-22-0-137; Mike Genslinger 0-1-0-0.

**RECEIVING:** Augustana-Henry Deters 5-65; Jake Parke 5-48; Josh Galliart 5-26; Matt Downing 4-37; Jason Kwasigroch 2-16; Matt Feece 1-10. UW-Platteville-Aunton Terry 5-56; Nick Grosso 5-51; Jake Wiederholt 4-24; Paul Pridemore 1-6.

INTERCEPTIONS: Augustana-None. UW-Platteville-Eric Jensen 1-5.

FUMBLES: Augustana-Josh Galliart 2-2. UW-Platteville-Mitch Shadley 1-0.

**SACKS (UA-A):** Augustana-Eric Smith 1-0; Wyatt Brieser 1-0. UW-Platteville-Tim Stephenson 1-0; David Akey 1-0.

**TACKLES (UA-A):** Augustana-Brad Monier 6-2; Jake Snider 5-2; Preston Jones 4-3; Eric Smith 4-2; Eric Meyer 5-0; Billy Lynch 3-2; John Mago 3-1; Aaron Setchell 2-2; Adam Krejci 3-0; Wyatt Brieser 2-1; Curt Perschnick 2-0; Andrew Schweitzer 1-1; Cody Wickenhauser 1-1; Jack Madden 1-0; Jimmy Hallene 1-0; Henry Deters 1-0; Kevin Day 0-1; Hudson Wikoff 0-1; Pat Young 0-1; Zach Anderson 0-1; Jason Wagner 0-1. UW-Platteville-Joe Tinucci 10-6; David Akey 4-4; Quincy Hudson 3-3; Brian Snyder 3-2; Rob Crowley 3-1; Matt Janus 3-1; C. Alexander 2-2; John Sullivan 2-1; Dustin Moor 1-2; Tim Stephenson 2-0; Cody Weber 2-0; Tom Bruins 2-0; George Katze 1-0; Jon Martin 1-0; Ben Lusted 1-0; J. Lindemulder 1-0; Thomas Kral 1-0.

## AUGUSTANA 42, ELMHURST 6 on October 4 in Elmhurst, Illinois

ELMHURST, III. – Using a combination of precision on offense and a stifling presence on defense, the Augustana Vikings opened the College Conference of Illinois & Wisconsin season with an impressive 42-6 victory over Elmhurst on Saturday, October 4 at Langhorst Field in Elmhurst, Illinois. The win gave Augustana head coach Jim Barnes his 100th collegiate coaching victory and it continued the Vikings longstanding mastery of the Bluejays.

Barnes, who is currently in his ninth season at Augustana, now has an overall college coaching record of 100-37. He is 63-24 at his alma mater and before that he was 37-13 in five seasons (1995-99) at the College of Wooster.

The Vikings now hold a 50-3-1 series lead over Elmhurst and the Bluejays have not won between the two teams since 1979, 29 games ago. The 1986 game ended in a 0-0 tie so between 1979 and the present, Augustana is 28-0-1 against Elmhurst. This is the third straight year that these two teams have opened the league season and in all three games the Bluejays came in with a 3-0 record.

This was just the kind of start that Barnes was hoping for as his team entered CCIW play. It was a total combination of offense and defense as both units played big roles in the victory.

On offense, quarterback Tim Podulka (Elk Grove HS, Elk Grove Village, Ill.) led the way as he had 254 of the Vikings' 405 yards of total offense. He rushed for 60 yards on 16 attempts and completed 15 of 18 passes for 194 yards with one touchdown and one interception.

The defense held Elmhurst to just 26 rushing yards on 25 attempts and only 285 yards of total offense for the afternoon. The big story however was the fact that Augustana force four turnovers. Of the Bluejays final six possessions, four of them ended on turnovers (three interceptions and one fumble).

Late in the first quarter Augustana began a drive on its own eight yard line in a scoreless game. After a false start that pushed them back to the four, the Vikings went 92 yards (actually 96 with the penalty factored in) on seven plays before Podulka scored on a 10 yard run on a third and three situation. The big play was on the second play of the drive when Podulka hit Jason Kwasigroch (Carmel HS, Wauconda, III.) for 69 yards that put the ball on the Elmhurst 27. Phil Prosia (Mountain Vista HS, Littleton, Colo.) connected on the first of six straight extra points and Augustana led 7-0 with just :38 left in the first stanza.

Podulka connected on a seven yard scoring toss, his first of the season, to Henry Deters **(Tolono-Unity HS, Tolono, Ill.)** with just 1:17 left before half-time and Prosia made it 14-0. That is the way the score stood at intermission.

In the third quarter Josh Galliart (**Orion HS, Orion, Ill.**) banged over from two yards out to cap a 10 play, 80 yard drive that pushed the lead to 21-0.

Elmhurst answered that score with a 58 yard, 10 play drive that ended when quarterback Chris Kudyba scored on a 14 yard run. The extra point attempt failed, however, and with 4:37 left in the third, the margin was 21-6. The Bluejays forced a three and out on the Augustana offense and started a drive into Viking territory. Kudyba was intercepted by safety Brad Monier (Bureau Valley HS, Walnut, III.) at the five and Monier returned it 11 yards to the 16 to end the threat.

At the start of the fourth quarter the Augustana defense came up with another big play as Jake Snider (**Troy-Triad HS, Troy, Ill.**) sacked Kudyba at the Elmhurst 33, forced and recovered the fumble himself. With the short field it only took the Vikings four plays to travel 33 yards with Jake Parke (**St. Joseph-Ogden HS, St. Joseph, Ill.**) scoring from eight yards out. Parke accounted for all 33 yards in the drive, 21 by rushing and 12 by receiving.

The defense continued to turn up the volume. Cornerback Billy Lynch (**Loyola Academy, Chicago, Ill.**) intercepted Kudyba at the Bluejay 34 and returned it 29 yards to the five with 7:19 left in the game. Deters scored his second touchdown of the game, this one on a five yard run, to make it 35-6 with 6:33 left.

Ben Hall (University HS, Normal, III.) picked off Kudyba at the Augie 42 and returned it five yards to the 47 with 4:11 left to play. Reserve quarterback Stephen McGough (Moline HS, Moline, III.) rushed 41 yards on the first play to put the ball on the 12 and Robert Wood (Rockford Boylan HS, Rockford,

**III.)** scored on a 12 yard run with 3:29 left to play to account for the final score.

Kudyba completed 25 of 44 passes but not only did the Vikings intercept him three times, but they also sacked him eight times for 47 yards of losses. Andrew Schweitzer (Wheaton North HS, Wheaton, III.) led the team in tackles with seven and Eric Smith (Flanagan HS, Flanagan, III.) had three quarterback sacks and Snider had two.

With the win Augustana moved to 3-1 overall and 1-0 in the CCIW while Elmhurst fell to 3-1 and 0-1.

| Score by Quarter | 's 1 | 2 | 3 | 4  | Score |
|------------------|------|---|---|----|-------|
| Augustana        | 7    | 7 | 7 | 21 | 42    |
| Elmhurst         | 0    | 0 | 6 | 0  | 6     |

#### **Scoring Summary:**

| 1st | 00:38 AUGIE - Tim Podulka 10 yd run (Phil Prosia kick)             |
|-----|--|
| 2nd | 01:17 AUGIE - Henry Deters 7 yd pass from Tim Podulka (Phil Prosia |
|     | kick)  |
| 3rd | 08:06 AUGIE - Josh Galliart 2 yd run (Phil Prosia kick), 10-80     |
|     | 04:37 ELMHURST - Kudyba, Chris 14 yd run (kick blockd)             |
| 4th | 07:46 AUGIE - Jake Parke 8 yd run (Phil Prosia kick)               |
|     | 06:33 AUGIE - Henry Deters 5 yd run (Phil Prosia kick)             |
|     | 03:29 AUGIE - Robert Wood 12 yd run (Phil Prosia kick)             |
|     |  |

|                            | AUGIE   | ELMHURST |
|----------------------------|---------|----------|
| FIRST DOWNS                | 21      | 19       |
| RUSHES-YARDS (NET)         | 47-211  | 25-26    |
| PASSING YDS (NET)          | 194     | 259      |
| Passes Att-Comp-Int.       | 18-15-1 | 44-25-3  |
| TOTAL OFFENSE PLAYS-YARDS  | 65-405  | 69-285   |
| Fumble Returns-Yards       | 0-0     | 0-0      |
| Punt Returns-Yards         | 2-31    | 2-25     |
| Kickoff Returns-Yards      | 2-56    | 7-127    |
| Interception Returns-Yards | 3-45    | 1-9      |
| Punts (Number-Avg)         | 4-45.0  | 6-38.8   |
| Fumbles-Lost               | 1-1     | 1-1      |
| Penalties-Yards            | 5-39    | 11-91    |
| Possession Time            | 30:46   | 29:14    |
| Third-Down Conversions     | 5 of 11 | 5 of 14  |
| Fourth-Down Conversions.   | 1 of 1  | 0 of 2   |
| Red-Zone Scores-Chances    | 6-7     | 1-1      |
| Sacks By: Number-Yards     | 8-47    | 0-0      |

**RUSHING**: Augustana-Tim Podulka 16-60; Josh Galliart 12-49; Stephen McGough 1-41; Henry Deters 5-34; Jake Parke 6-17; Robert Wood 3-17; TEAM 4-minus 7.Elmhurst-Jarrell, Graeme 3-7; Kudyba, Chris 14-6; Pedi, Phil 1-6; Gibson, Griffin 5-5; Sherrod, Jarred 2-2.

**PASSING**: Augustana-Tim Podulka 15-18-1-194. Elmhurst-Kudyba, Chris 25-44-3-259.

**RECEIVING:** Augustana-Jason Kwasigroch 6-130; Jake Parke 5-46; Chris Green 1-9; Henry Deters 1-7; Josh Galliart 1-1; Matt Downing 1-1. Elmhurst-Holmer, Mitch 7-78; Gierke, Ryan 5-73; D'Angelo, Matt 4-41; Rattay, Shaun 4-33; Jarrell, Graeme 2-20; Seroka, Sean 1-6; Herrera, Nick 1-5; Sherrod, Jarred 1-3.

**INTERCEPTIONS:** Augustana-Billy Lynch 1-29; Brad Monier 1-11; Andrew Schweitzer1-5. Elmhurst-Paul, Dane 1-9.

**FUMBLES:** Augustana-Tim Podulka 1-1. Elmhurst-Kudyba, Chris 1-1.

**SACKS (UA-A):** Augustana-Eric Smith 3-0; Jake Snider 2-0; Adam Krejci 1-0; Aaron Setchell 1-0; Alfonso Herrera 1-0. Elmhurst-None.

**TACKLES (UA-A):** Augustana-Andrew Schweitzer 6-1; Billy Lynch 5-1; Wyatt Brieser 1-5; Preston Jones 1-4; Eric Smith 3-1; John Mago 1-3; Aaron Setchell 1-3; Ben Hall 3-0; Jake Snider 2-1; Eric Meyer 1-2; Hudson Wikoff 1-2; Brandon Holl 0-3; Andrew Rosset 2-0; Adam Krejci 1-1; Kevin Day 1-1; Danny Hilby 0-2; Jeff Daisy 0-2; Phil Prosia 1-0; Jason Kwasigroch 1-0; Alfonso Herrera 1-0; Cody Wickenhauser 1-0; Pete Schimeck 0-1; TEAM 0-1; Curt Perschnick 0-1; Henry Deters0-1. Elmhurst-Wright, Randy 5-13; Janus, Jon 5-8; Paul, Dane 4-7; Jones, Brandon 2-6; Olsen, Tyler 2-4; Puzon, Eric 3-2; Beach, Jerry 3-0; LaFleur, Mike 1-2; Keeton, Ryan 1-1; Hetzner, Dan 0-2; Nitschke, Kurt 0-2; Robins, Matt 1-0; Holmer, Mitch 1-0; O'Brien, Nick 1-0; Lomnicki, Tyler 1-0; TEAM 1-0; Blumstein, Mark 0-1; Streit, Matt 0-1; Stumpfoll, Joe 0-1.

## WHEATON 26, AUGUSTANA 14 on October 11 in Rock Island, Illinois

ROCK ISLAND, Ill. – Augustana had the sixth ranked Wheaton reeling at halftime, but a strong second half performance by the Thunder resulted in the visitors claiming a 26-14 College Conference of Illinois & Wisconsin victory on Saturday afternoon at Ericson Field. The result spoiled a beautiful homecoming afternoon for the Vikings, who dropped to 3-2 overall and 1-1 in the CCIW. Wheaton moved to 5-0 overall and 2-0 in league play.

In the first half Augustana rolled ups 215 yards of total offense and took a 14-13 advantage into the locker-room at intermission. That all changed in the second half when Wheaton scored on three of its first four possessions and limited the Vikings to just 41 yards of total offense.

After receiving the opening kickoff, Augustana marched 80 yards on 14 plays with senior quarterback Tim Podulka (Elk Grove HS, Elk Grove Village, Ill.) scoring on a 20 yard run. Phil Prosia (Mountain Vista HS, Littleton, Col.) nailed the extra point and with 6:54 left in the first quarter the Vikings had a 7-0 lead. Wheaton came back and cut the lead to 7-3 on a 47 yard field goal by Tim Ellingsen with just 1:59 left in the first quarter. It would be the first of four field goals on the day by Ellingsen.

The Thunder took the lead midway through the second quarter when quarterback Sean Norris hit Alex Pokorny with a 49 yard scoring toss to make it 10-7.

Late in the second quarter senior cornerback Billy Lynch (**Loyola Academy, Chicago, Ill.**) came up with a big play when he intercepted Norris at the 43 and returned it 15 yards to the Wheaton 43. Three plays later Podulka scampered into the end zone from 33 yards out and with just :33 left before halftime the Vikings led 14-10.

Wheaton marched right down the field, however, and Ellingsen kicked a 21 yard field goal as the clock expired to trim the advantage to 14-13 at halftime.

In the second half the Thunder grabbed the lead on their first possession when Norris ran in from 14 yards out. That made it 20-14. After an exchange of punts, Wheaton got the ball back late in the third quarter and runningback Rocky Gingg started to heat up. He had been held to just 25 yards on eight attempts in the first half but on this drive he carried it five times for 31 yards and eventually Ellingsen kicked another 21 yard field goal to make it 23-14. With 3:50 left in the contest Ellingsen booted his fourth field goal of the game, this one from 40 yards out, to account for the final tally.

Gingg ended up with 142 yards on 35 carries and Norris threw for 240 yards as he completed 16 of 25 yards.

Augustana got 179 yards passing out of Podulka, who completed 19 of 29 yards but could only manage 77 yards rushing as a team.

Eric Meyer (Harlem HS, Machesney Park, Ill.) led the Vikings in tackles with 16 (12 solo and four assists.)

| Score by Quarters | 1 | 2  | 3 | 4 | Score |
|-------------------|---|----|---|---|-------|
| Wheaton           | 3 | 10 | 7 | 6 | 26    |
| Augustana         | 7 | 7  | 0 | 0 | 14    |

### Scoring Summary:

| Scoring | Julilliary.   |
|---------|---|
| 1st     | 06:54 AUGIE - Tim Podulka 20 yd run (Phil Prosia kick),   |
|         | 01:59 WHE - Ellingsen, Tim 47 yd field goal               |
| 2nd     | 07:59 WHE - Pokorny, Alex 49 yd pass from Norris, Sean    |
|         | (Ellingsen, Tim kick)                                     |
|         | 00:33 AUGIE - Tim Podulka 33 yd run (Phil Prosia kick)    |
|         | 0:00 WHE - Ellingsen, Tim 21 yd field goal                |
| 3rd     | 10:14 WHE - Norris, Sean 14 yd run (Ellingsen, Tim kiick) |
| 4th     | 12:26 WHE - Ellingsen, Tim 21 yd field goal               |
|         | 03:50 WHE - Ellingsen, Tim 40 yd field goal               |
|         |   |

|                            | WHEATON  | AUGIE   |
|----------------------------|----------|---------|
| FIRST DOWNS                | 25       | 16      |
| RUSHES-YARDS (NET)         | 46-201   | 25-77   |
| PASSING YDS (NET)          | 240      | 179     |
| Passes Att-Comp-Int        | 25-16-1  | 29-19-1 |
| TOTAL OFFENSE PLAYS-YARDS  | 71-441   | 54-256  |
| Fumble Returns-Yards       | 0-0      | 0-0     |
| Punt Returns-Yards         | 1-17     | 0-0     |
| Kickoff Returns-Yards      | 2-28     | 3-45    |
| Interception Returns-Yards | 1-0      | 1-15    |
| Punts (Number-Avg)         | 1-26.0   | 3-37.3  |
| Fumbles-Lost               | 0-0      | 0-0     |
| Penalties-Yards            | 3-35     | 4-20    |
| Possession Time            | 33:22    | 26:38   |
| Third-Down Conversions     | 12 of 17 | 5 of 12 |
| Fourth-Down Conversions    | 1 of 1   | 2 of 3  |
| Red-Zone Scores-Chances    | 3-4      | 1-2     |
| Sacks By: Number-Yards     | 3-21     | 0-0     |

**RUSHING:** Wheaton-Gingg, Rocky 35-136; Norris, Sean 9-66; Newman, Dan 1-0; TEAM 1-minus 1. Augustana-Tim Podulka 9-33; Josh Galliart 12-32; Jake Parke 3-8; Robert Wood 1-4.

**PASSING:** Wheaton-Norris, Sean 16-25-1-240. Augustana-Tim Podulka 19-29-1-179.

**RECEIVING:** Wheaton-Pokorny, Alex 5-109; Ellis, Freddy 3-38; Hindman, Danny 3-32; Berttucci, Mike 2-24; Antal, Charlie 1-13; McClain, Andy 1-13; Gingg, Rocky 1-11. Augustana-Jake Parke 7-51; Jason Kwasigroch 4-35; Matt Downing 3-40; Henry Deters 3-22; Kyle Hundman 2-31.

**INTERCEPTIONS:** Wheaton-Woodward, Shane 1-0. Augustana-Billy Lynch 1-15.

FUMBLES: Wheaton-None. Augustana-None.

# **AUGUSTANA 21, ILLINOIS WESLEYAN 13** on October 18 in Bloomington, Illinois

BLOOMINGTON, Ill. – An inspired Augustana defense came up big in the second half and Josh Galliart (**Orion HS, Orion, Ill.**) scored a clinching touchdown in the fourth quarter as the Vikings defeated Illinois Wesleyan 21-13 on Saturday night, October 18 in Bloomington, Illinois.

After trailing 10-7 at halftime, Augustana's defense kept a potent Illinois Wesleyan offense at bay for most of the second half, allowing just one field goal on a 15 play, 60 yard drive. Besides that scoring drive, the Titans had the ball for just 17 plays and could generate just 18 yards of total offense in the third and fourth quarters.

The Viking offense did its part, coming up with one touchdown each in the third and fourth quarters. Down 10-7, Augustana began its second drive of the third quarter on its own 34. Pay dirt was reached when senior quarterback Tim Podulka (Elk Grove HS, Elk Grove Village, Ill.) connected with senior tight end Matt Feece (Naperville North HS, Naperville, Ill.) on a 23 yard scoring toss midway through the third quarter. That made it 14-10 after the second of three successful extra points on the night by Phil Prosia (Mountain Vista HS, Littleton, Colo.) and capped a nine play, 66 yard drive.

After that score Illinois Wesleyan came back and got its only second half points when Joe Duffy connected on a 25 yard field goal to make it 14-13 with just :19 left in the third quarter. Heading into the fourth quarter the game began to parallel the 2007 contest when the Titans came from behind in the fourth quarter thanks to lengthy, time consuming drive. Augustana got the ball back after Duffy's field goal and generated one first down and was forced to punt from the Titan 45 yard line. Punter Andy Klink (McHenry East HS, McHenry, III.) did his job, dropping the punt on the Wesleyan five yard line.

With 12:04 in the game the Titans were looking at situation that was eerily similar to 2007 when they drive 99 yards to take the lead late in the fourth quarter. This time, however, the Augustana defense made it simple. First, Eric Meyer (Harlem HS, Machesney Park, III.) smothered Wesleyan running back Bo Lanter for no gain on first down and then Billy Lynch (Loyola Academy, Chicago, III.) cut down Lanter after a five yard gain to set up a third and five from Titan 10. The Vikings forced an incompletion and a short IWU punt on fourth down set Augustana up in good shape just 40 yards from the end zone.

Thanks to the field position gift from the defense, the Viking offense did not squander the opportunity. A penalty forced a critical third and eight situation and Podulka completed a 20 yard pass to Jason Kwasigroch (Carmel HS, Wauconda, Ill.) down to the 18. From there it took five plays and with 5:17 left to play in the game Galliart banged in from four yards out to make it 21-13.

Now it was up to the defense to preserve the victory. After Galliart's touchdown run to make it 21-13, Illinois Wesleyan took 11 more offensive snaps for the remainder of the game. Of those 11 plays, 10 resulted in two yards or less. The only significant yardage gained was on a fourth and eight situation when quarterback Kraig Ladd hit Martin Ceisel with a 15 yard pass to keep a last-ditch drive alive. That play put the ball on the Augustana 30 but four straight incompletions and the ball was back in the hands of the Viking offense.

Illinois Wesleyan took a 7-0 lead when Ladd hit Tom Almanzo with a six yard scoring toss on the opening drive of the game. That capped a seven play, 65 yard drive. Augustana answered in a hurry with Podulka finding Kwasigroch from 21 yards out with 8:06 left in the first quarter. Prosia's kick made it 7-7 after the seven play, 60 yard drive.

Podulka was once again his efficient self, completing 15 of 23 passes for 155 yards with two touchdowns. Kwasigroch had five catches for 60 yards and Jake Parke (St. Joseph-Ogden HS, St. Joseph, III.) had five receptions for 25 yards. Matt Downing (Morton HS, Morton, III.) hauled in four for 47. Galliart led the rushing attack with 63 yards on 14 attempts while Podulka chipped in with 53 yards on nine carries.

The Vikings generated 328 yards of total offense (173 rushing and 155 passing) and in the crucial fourth quarter had a mammoth 10:22 to 4:38 advantage in time of possession. Illinois Wesleyan had 293 yards of total offense but 237 of that came through the air as a pair of Titan quarterbacks combined to complete 23 of 42 passes. The Augustana defense allowed just 56 yards rushing on 28 attempts.

Billy Lynch (Loyola Academy, Chicago, III.) had eight tackles to lead the way while John Mago (Cary Grove HS, Cary, III.), Meyer and Andrew Schweitzer (Wheaton North HS, Wheaton, III.) all had six.

The Vikings are now 4-2 overall and 2-1 in the CCIW while Illinois Wesleyan falls to 4-2 and 1-2. This was the seventh victory over the Titans in the last eight years.

| Score by Quarters | 1 | 2 | 3 | 4 | Score |
|-------------------|---|---|---|---|-------|
| Augustana         | 7 | 0 | 7 | 7 | 21    |
| Illinois Wesleyan | 7 | 3 | 3 | 0 | 13    |

Scoring Summary:

| 0009 00 |               |  |
|---------|---------------|--|
| 1st     | 11:36 IWU -   | Almanzo, Tom 6 yd pass from Ladd, Kraig (Duffy, Joe kick)          |
|         | 08:06 AUGIE - | Jason Kwasigroch 21 yd pass from Tim Podulka<br>(Phil Prosia kick) |
| 2nd     | 09:06 IWU -   | Duffy, Joe 37 yd field goal  |
| 3rd     | 06:47 AUGIE - | Matt Feece 23 yd pass from Tim Podulka (Phil Prosia kick)          |
|         | 00:19 IWU -   | Duffy, Joe 25 yd field goal  |
| 4th     | 05:17 AUGIE - | Josh Galliart 4 yd run (Phil Prosia kick)                          |
|         |               |  |

ALICIE

T\A/I I

|                            | AUGIE   | IVVU    |
|----------------------------|---------|---------|
| FIRST DOWNS                | 20      | 15      |
| RUSHES-YARDS (NET)         | 41-173  | 28-56   |
| PASSING YDS (NET)          | 155     | 237     |
| Passes Att-Comp-Int        | 23-15-2 | 42-23-0 |
| TOTAL OFFENSE PLAYS-YARDS  | 64-328  | 70-293  |
| Fumble Returns-Yards       | 0-0     | 0-0     |
| Punt Returns-Yards         | 4-21    | 1-15    |
| Kickoff Returns-Yards      | 4-80    | 4-67    |
| Interception Returns-Yards | 0-0     | 2-0     |
| Punts (Number-Avg)         | 3-41.0  | 5-36.6  |
| Fumbles-Lost               | 2-1     | 1-1     |
| Penalties-Yards            | 5-37    | 5-50    |
| Possession Time            | 30:53   | 29:07   |
| Third-Down Conversions     | 4 of 10 | 7 of 18 |
| Fourth-Down Conversions    | 1 of 1  | 2 of 4  |
| Red-Zone Scores-Chances    | 1-1     | 3-3     |
| Sacks By: Number-Yards     | 0-0     | 0-0     |
|                            |         |         |

**RUSHING:** Augustana-Josh Galliart 14-63; Tim Podulka 9-53; Jake Parke 9-50; Robert Wood 4-30; Andy Klink 1-1; TEAM 4-minus 24. Illinois Wesleyan-Lanter, Bo 24-57; Brubaker, T. 1-0; Ladd, Kraig 1-0; Rooney, Brien 2-minus 1.

**PASSING:** Augustana-Tim Podulka 15-23-2-155. Illinois Wesleyan-Ladd, Kraig 19-36-0-201; Rooney, Brien 4-6-0-36.

**RECEIVING:** Augustana-Jason Kwasigroch 5-60; Jake Parke 5-25; Matt Downing 4-47; Matt Feece 1-23. Illinois Wesleyan-Podkowa, Rick 7-83; Almanzo, Tom 5-35; Scalcucci, Jack 3-49; Ceisel, Martin 3-40; Lanter, Bo 2-11; Williams, Eli 2-9; Loftus, Neal 1-10.

**INTERCEPTIONS:** Augustana-None. Illinois Wesleyan-Nikolich, Nick 1-0; Hunter, Roman 1-0.

**FUMBLES:** Augustana-Josh Galliart 1-1; Jake Parke 1-0. Illinois Wesleyan-Williams, Eli 1-1.

SACKS (UA-A): Augustana-None. Illinois Wesleyan-None.

**TACKLES (UA-A):** Augustana-Billy Lynch 7-1; John Mago 6-0; Eric Meyer 5-1; Andrew Schweitzer 4-2; Ben Hall 4-1; Brad Monier 3-2; Mack Gray 3-0; Jake Snider 3-0; Danny Hilby 3-0; Wyatt Brieser 2-1; Eric Smith 1-0; Andrew Rosset 1-0; Adam Devine 1-0; Adam Krejci 1-0; Danny Hess 1-0; Aaron Setchell 0-1. Illinois Wesleyan-Crouch, Adam 7-2; Rogers, Dan 5-3; Souder, Dan 5-1; Beauchamp, R. 4-2; Brooks, Max 4-1; Loftus, Neal 4-1; Nikolich, Nick 2-3; Kotz, Mike 3-1; Ammirati, Mike 2-1; Jenkins, Ryan 2-1; Boyd, Andrew 2-0; Monk, Josh 2-0; Messina, Chris 2-0; Gresko, Ryan 1-1; Holmberg, Alex 1-0; McCain, Todd 1-0; Konovodoff, J. 0-1.

# AUGUSTANA 40, CARTHAGE 16 on October 25 in Kenosha, Wisconsin

KENOSHA, Wis. — A series-long dominance of Carthage continued on Saturday night in Kenosha, Wisconsin as Augustana scored a convincing 40-16 victory over the Red Men. Thanks to a balanced offense and a defense that completely shut down the run, the Vikings beat Carthage for the 33rd time in the last 35 years. It was the 11th victory in the last 12 seasons and it allowed Augustana to move to 5-2 overall and 3-1 in the College Conference of Illinois & Wisconsin.

The win also avenged a rare Carthage win in this series, which Augustana currently leads by a wide margin of 59-14. Last year the Vikings turned the ball over five times in a 33-28 loss. This time around Augustana played turnover free football and used a 36:31 to 23:29 advantage in time of possession to secure the win.

Senior cornerback Billy Lynch (Loyola Academy, Chicago, III.) set the tone on the very first play from scrimmage when he intercepted Red Men quarterback Evan Jones at the Carthage 45 and returned the ball 19 yards to the 26. Four plays later Henry Deters (Tolono-Unity HS, Tolono, III.) bounced into the end zone from four yards out and Phil Prosia (Mountain Vista HS, Littleton, Colo.) nailed the extra point to make it 7-0. The game was just over three minutes old and Deters had accounted for every one of the 26 yards on the drive.

Tim Merchut kicked a 27 yard field goal on Carthage's next possession to trim the lead to 7-3 but three plays later the Vikings were on the board again. Quarterback Tim Podulka (Elk Grove HS, Elk Grove Village, III.) hit Jason Kwasigroch (Carmel HS, Wauconda, III.) with a 58 yard scoring toss to cap a three play, 66 yard drive. Prosia's extra point made it 14-3 with 6:56 left in the first quarter.

After Carthage drove to the Augustana 30, the Viking defense stiffened and held one running play for no yardage and forced Jones to misfire on three straight passes. Augustana took over on its own 30 and marched 70 yards on seven plays with Jake Parke (St. Joseph-Ogden HS, St. Joseph, III.) romping over from 20 yards out to make it 20-6 and the game was still in the first quarter. Prosia's extra point attempt was blocked.

With just 14 seconds left before halftime the Red Men cut the margin to 20-10 when Jones completed a four yard scoring toss to Jake Smith on fourth and one. That wrapped up a 61 yard, 13 play drive.

Augustana got the ball to start the third quarter and went 42 yards on 10 plays before settling for a 31 yard field goal from Prosia, his first of the season. That made the score 23-10. He would connect again in the third quarter, this time from 28 yards out with 2:13 remaining to bump the margin to 26-10. Carthage sliced the advantage to 26-16 when Jones hit Jeff Koenenman with a 49 yard touchdown pass with 1:22 left in the third.

Heading into the fourth quarter the Viking offense made a statement with a 60 yard drive that took nine plays and ate 4:12 off the clock. Podulka and Kwasigroch connected for their second touchdown of the night, this one from 12 yards out. Prosia's extra point made it 33-16 with 12:04 left in the contest.

Andrew Rosset (Maine West HS, Des Plaines, III.) blocked James McNeiece's punt on the next Carthage possession and Augustana was in business at the Red Men's 35. It took two rushing attempts by Podulka, the last one going 29 yards, for the Vikings to reach the end zone. Prosia was again good on the extra point and Augustana led 40-16 with 10:39 left on the clock.

The Vikings, who have now won back-to-back road night games, rolled up 424 yards in total offense (234 rushing and 190 passing). Podulka was right in the middle of it, rushing for 72 yards on 12 attempts and a touchdown and passing for 190 yards on 13 of 18 with two touchdowns. Parke gained 59 yards on nine attempts and Kwasigroch compiled 106 yards of receiving on three catches.

Defensively, Augustana completely shut down any attempt by Carthage to run the football. The Vikings allowed just 65 rushing yards on 19 attempts and three Red Men quarterbacks (Jones, DeBouef and Trevor Beazley) put the ball in the air 59 times. They completed 33 of those for 337 yards but Augustana had key interceptions from Lynch and Wyatt Brieser (**Geneseo HS, Geneseo, III.**). Carthage wide receiver Jeff Koenenman had a big game, catching 14 passes for 169 yards and one touchdown.

John Mago (Cary Grove HS, Cary, III.) led the Viking defense with 10 tackles while Brieser chipped in with eight.

Augustana scored on its first three possessions of the game and three of its first four in the second half.

| Score by Quarters | 1  | 2 | 3 | 4  | Score |
|-------------------|----|---|---|----|-------|
| Augustana         | 20 | 0 | 6 | 14 | 40    |
| Carthage          | 3  | 7 | 6 | 0  | 16    |

#### Scoring Summary: 1st 12:56 AUGIE -

10:39 AUGIE -

| 130 | 12.30 /10012     | riemy beters i ya ran (i im i rosia kick)          |
|-----|------------------|--|
|     | 08:31 CARTHAGE - | Merchut, Tim 27 yd field goal                      |
|     | 06:56 AUGIE -    | Jason Kwasigroch 58 yd pass from Tim Podulka       |
|     |                  | (Phil Prosia kick)                                 |
|     | 00:39 AUGIE -    | Jake Parke 20 yd run (Phil Prosia kick blockd)     |
| 2nd | 00:14 CART -     | Smith, Jake 4 yd pass from Jones, Evan (Merchut,   |
|     |                  | Tim kick)  |
| 3rd | 09:37 AUGIE -    | Phil Prosia 31 yd field goal                       |
|     | 02:13 AUGIE -    | Phil Prosia 28 yd field goal                       |
|     | 01:22 CARTHAGE - | Koenenman, Jeff 49 yd pass from Jones, Evan        |
|     |                  | (Jones, Evan pass failed)                          |
| 4th | 12:04 AUGIE -    | Jason Kwasigroch 12 yd pass from Tim Podulka (Phil |
|     |                  | B : 1:1)   |

Henry Deters 4 vd run (Phil Prosia kick)

Tim Podulka 29 yd run (Phil Prosia kick)

|                            | AUGIE   | CARTHAGE |
|----------------------------|---------|----------|
| FIRST DOWNS.               | 20      | 23       |
| RUSHES-YARDS (NET)         | 47-234  | 19-65    |
| PASSING YDS (NET)          | 190     | 337      |
| Passes Att-Comp-Int        | 18-13-0 | 59-33-2  |
| TOTAL OFFENSE PLAYS-YARDS  | 65-424  | 78-402   |
| Fumble Returns-Yards       | 0-0     | 0-0      |
| Punt Returns-Yards         | 1-0     | 1-0      |
| Kickoff Returns-Yards      | 3-71    | 6-124    |
| Interception Returns-Yards | 2-19    | 0-0      |
| Punts (Number-Avg)         | 6-28.2  | 4-34.0   |
| Fumbles-Lost               | 3-0     | 0-0      |
| Penalties-Yards            | 4-45    | 2-25     |
| Possession Time            | 36:31   | 23:29    |
| Third-Down Conversions     | 5 of 13 | 5 of 15  |
| Fourth-Down Conversions    | 0 of 0  | 1 of 5   |
| Red-Zone Scores-Chances    | 5-5     | 2-2      |
| Sacks By: Number-Yards     | 0-0     | 0-0      |

Prosia kick)

**RUSHING:** Augustana-Tim Podulka 12-72; Jake Parke 9-59; Henry Deters 8-38; Robert Wood 3-30; Josh Galliart 10-27; Stephen McGough 4-8; TEAM 1-0. Carthage-Smith, Jake 5-22; Oratowski, Mike 6-17; Jones, Evan 3-10; Koenenman, Jeff 3-9; Schulz, Chris 2-7.

**PASSING:** Augustana-Tim Podulka 13-18-0-190. Carthage-Jones, Evan 20-37-2-204; DeBoeuf, Dan 8-11-0-65; Beazley, Trevor 5-11-0-68.

**RECEIVING:** Augustana-Henry Deters 4-6; Jason Kwasigroch 3-103; Matt Downing 3-44; Jake Parke 3-37. Carthage-Koenenman, Jeff 14-169; Walton, Chas 5-52; Smith, Jake 4-13; Loisi, Rick 3-51; Oratowski, Mike 2-24; Merchut, Nick 2-14; Schulz, Chris 1-9; Gray, Kyle 1-3; Koeneman, Mike 1-2.

**INTERCEPTIONS:** Augustana-Billy Lynch 1-19; Wyatt Brieser 1-0. Carthage-None.

**FUMBLES:** Augustana-Josh Galliart 2-0; Stephen McGough 1-0. Carthage-None

SACKS (UA-A): Augustana-None. Carthage-None.

**TACKLES (UA-A):** Augustana-John Mago 10-0; Wyatt Brieser 8-0; Eric Meyer 6-0; Aaron Setchell 6-0; Andrew Schweitzer 5-0; Billy Lynch 4-0; Brad Monier 3-0; Preston Jones 3-0; Curt Perschnick 2-0; Danny Hilby 2-0; Ben Hall 2-0; Jake Snider 2-0; Mack Gray 1-0; Eric Smith 1-0; Brandan McAtee 1-0. Carthage-Brennan, Josh 7-0; Bures, Andy 6-0; O'Donnell, D 6-0; Hipchen, Brian 5-0; Busse, Joe 5-0; Hernandez, Dan 5-0; Kempton, Chris 4-0; Annes, Alex 3-0; Graves, Sean 3-0; Bunch, Scott 2-0; Hogen, Brett 2-0; Harvey, Anthony 2-0; Merchut, Nick 1-0; Sandberg, Alex 1-0; Walton, Chas 1-0; Hughes, Nate 1-0.

## **AUGUSTANA 52, NORTH PARK 0** on November 1 in Rock Island, Illinois

ROCK ISLAND, III. – Scoring on each of six possessions in the first half helped propel Augustana to an easy 52-0 College Conference of Illinois & Wisconsin victory over North Park on Saturday, November 1 at Ericson Field. The Vikings built a 42-0 halftime lead and were never headed as they moved to 6-2 overall and 4-2 in the CCIW. Augustana was clicking early and finished the game with 513 yards of total offense, 288 rushing and 225 passing.

Senior quarterback Tim Podulka (Elk Grove HS, Elk Grove Village, Ill.) was extremely efficient as he completed seven of seven for 171 yards and three touchdowns, two to Jason Kwasigroch (Carmel HS, Wauconda, Ill.). The Vikings used a total of 12 different ball carries to gain 288 yards on 45 attempts.

The tone for this one was set early when Augustana took the opening kickoff and marched 60 yards on six plays with Henry Deters (**Tolono-Unity HS, Tolono, III.**) dashing over from four yards out. Phil Prosia (**Mountain Vista HS, Littleton, Colo.**) nailed the extra point to make it 7-0 with less than four minutes (11:41) gone in the game. On North Park's first possession Aaron Setchell (**Amboy HS, Amboy, III.**) picked off a pass by quarterback Shelby Wood at the Augustana 42. Podulka went deep on the first play and found Kwasigroch wide open and the result was a 58 yard scoring toss. Prosia made the second of his six extra points and the score went to 14-0 with 7:41 left in the first quarter.

Podulka and Kwasigroch connected again for the Vikings third score, this one for 31 yards to make it 21-0 and it was still in the first quarter. Podulka scored on a 13 yard run with just :34 left in the first quarter to bump the advantage to 28-0. In the second quarter the Augustana onslaught continued. Podulka connected with Jake Park (St. Joseph-Ogden HS, St. Joseph, Ill.) on a 22 yard touchdown pass with 11:33 left before halftime and that made it 35-0.

North Park then drove to the Viking 19 before Wood misfired on four straight passes to turn the ball back over to Augustana. With backup quarterback Stephen McGough (Moline HS, Moline, III.) now at the controls, the Vikings went 81 yards on nine plays with Parke dashing over from seven yards out to make it 42-0. Linebacker Eric Meyer (Harlem HS, Machesney Park, III.) intercepted Wood's pass on the final play of the first half and the score at intermission was 42-0.

The third quarter was scoreless and Augustana scored early in the fourth on a 24 yard pass play from McGough to Jason Wagner (Burlington HS, Elgin, III.) but this time Kory Blair (Waubonsie Valley HS, Naperville, III.) kicked the extra point to make it 49-0. Blair booted a 22 yard field goal midway through the fourth (7:39) to account for the final score.

Kwasigroch grabbed three passes for 97 yards and two touchdowns while Parke had three catches for 52 yards and added 33 yards rushing on three attempts. Robert Wood (Rockford Boylan HS, Rockford, III.) led the team in rushing with 61 yards on eight attempts and Podulka added 50 on four tries. Senior Mike Kilroy (Lisle Township HS, Lisle, III.) picked up 39 yards on five carries and senior Josh Galliart (Orion HS, Orion, III.) added 39 yards on six attempts. As a team the Vikings averaged 6.4 yards per attempt.

McGough was three of five passing for 38 yards and a touchdown and David Lee **(Springfield HS, Springfield, III.)** was three of three for 16 yards. Collectively the Vikings completed 13 of 15 passes for 225 yards and four touchdowns.

The Augustana defense pitched its second shutout of the campaign and limited North Park to just 31 yards rushing on 20 attempts. North Park did pick up 199 yards passing but had to attempt 49 passes, completing 24, to get that number. Augustana defenders intercepted Wood four times. Setchell, Meyer, John Mago (Cary Grove HS, Cary, III.) and Jeremy Smith (Sherrard HS, Sherrard, III.) got the interceptions. Billy Lynch (Loyola Academy, Chicago, III.) and Meyer led Augustana in tackles with six apiece.

With the victory, Augustana extended its streak of non-losing seasons to 30 consecutive years. The last time the Vikings had a losing season was in 1978. It was also the third straight victory of the 2008 season for head coach Jim Barnes' team.

| Score by Quarters | 1  | 2  | 3 | 4  | Score |
|-------------------|----|----|---|----|-------|
| North Park        | 0  | 0  | 0 | 0  | 0     |
| Augustana         | 28 | 14 | 0 | 10 | 52    |

#### Scoring Summary:

| Scoring Summary.  |
|---|
| 1st 11:41 AUGIE - Henry Deters 4 yd run (Phil Prosia kick)                        |
| 07:41 AUGIE - Jason Kwasigroch 58 yd pass from Tim Podulka<br>(Phil Prosia kick)  |
| 04:40 AUGIE - Jason Kwasigroch 31 yd pass from Tim Podulka<br>(Phil Prosia kick)  |
| 00:34 AUGIE - Tim Podulka 13 yd run (Phil Prosia kick)                            |
| 2nd 11:33 AUGIE - Jake Parke 22 yd pass from Tim Podulka (Phil<br>Prosia kick)    |
| 02:44 AUGIE - Jake Parke 7 yd run (Phil Prosia kick),                             |
| 4th 14:51 AUGIE - Jason Wagner 24 yd pass from Stephen Gough<br>(Kory Blair kick) |
| 07:39 AUGIE - Kory Blair 22 yd field goal   |

NDH

ALIGTE

|                            | INIO    | AUGIL   |
|----------------------------|---------|---------|
| FIRST DOWNS                | 17      | 24      |
| RUSHES-YARDS (NET)         | 20-31   | 45-288  |
| PASSING YDS (NET)          | 199     | 225     |
| Passes Att-Comp-Int        | 49-24-4 | 15-13-1 |
| TOTAL OFFENSE PLAYS-YARDS  | 69-230  | 60-513  |
| Fumble Returns-Yards       | 0-0     | 0-0     |
| Punt Returns-Yards         | 1-0     | 2-5     |
| Kickoff Returns-Yards      | 9-125   | 0-0     |
| Interception Returns-Yards | 1-8     | 4-40    |
| Punts (Number-Avg)         | 4-39.2  | 2-41.0  |
| Fumbles-Lost               | 1-0     | 0-0     |
| Penalties-Yards            | 0-0     | 4-30    |
| Possession Time            | 26:32   | 33:28   |
| Third-Down Conversions     | 2 of 14 | 5 of 9  |
| Fourth-Down Conversions    | 2 of 6  | 1 of 1  |
| Red-Zone Scores-Chances    | 0-1     | 4-5     |
| Sacks By: Number-Yards     | 0-0     | 3-12    |
|                            |         |         |

**RUSHING:** North Park-Chvatal, Jake 2-24; Mueller, Jacob 11-23; Dybdahl, Jeremy 1-0; Wood, Shelby 1-0; Rhoads, Evan 1-minus 1; Ziemba, Bill 1-minus 4 Ratajczyk, Ran 2-minus 5; Roberson, Chris 1-minus 6. Augustana-Robert Wood 8-61; Tim Podulka 4-50; Josh Galliart 6-39; Mike Kilroy 5-39; Jake Parke 3-33; Stephen McGough 6-31; David Lee 4-10; Tyler Trimberger 1-8; Henry Deters 2-7; Taylor Joehl 2-6; Alvin Johnson 2-2; David Venegoni 2-2.

**PASSING:** North Park-Wood, Shelby 23-43-4-198; Ratajczyk, Ran 0-3-0-0; Rhoads, Evan 1-2-0-1; Roberson, Chris 0-1-0-0. Augustana-Tim Podulka 7-7-0-171; Stephen McGough 3-5-1-38; David Lee 3-3-0-16.

**RECEIVING:** North Park-Dybdahl, Jeremy 5-37; Lialios, Sam 5-36; Cochiaro, Sam 4-44; Mueller, Jacob 4-32; Specjcher, Glen 2-18; Goggin, Andy 2-18; Ziemba, Bill 1-13; Chvatal, Jake 1-1. Augustana-Jason Kwasigroch 3-97; Jake Parke 3-52; Matt Downing 2-31; Jason Wagner 2-29; Corbett Ball 2-9; Kyle Hundman 1-7.

**INTERCEPTIONS:** North Park-McKiernan, Stev 1-8. Augustana-Jeremy Smith 1-17; John Mago 1-12; Eric Meyer 1-11; Aaron Setchell 1-0.

FUMBLES: North Park-Mueller, Jacob 1-0. Augustana-None.

**SACKS (UA-A):** North Park-None. Augustana-Casey Russell 1-0; Tommy Harvey 1-0; Pete Schimeck 1-0.

**TACKLES (UA-A):** North Park-Cullotta, Joe 7-0; McKiernan, Stev 7-0; Pantaleo, Nick 5-1; 54 5-0; Ojong, Rod 4-1; DeJong, Lucas 4-0; Nygaard, Anders 3-0; Jacobson, Jon 2-0; Van Kirk, Tyler 2-0; Brusky, Steve 2-0; Paul, Eric 2-0; Lundgren, Nils 2-0; Shafer, Austin 1-0; Boyd, Pierre 1-0; Chvatal, Jake 1-0; Flihan, Fred 1-0; Proszowski, Joe 1-0; TM 1-0; Dybdahl, Jeremy 1-0; Mueller, Jacob 1-0. Augustana-Billy Lynch 4-2; Eric Meyer 4-2; Ben Hall 4-1; Wyatt Brieser 3-2; Jeremy Smith 3-1; John Mago 3-0; Andrew Rosset 1-2; Tommy Harvey 2-0; Jake Snider 2-0; Kevin Day 2-0; Preston Jones 2-0; Andy Klink 1-0; Eric Smith 1-0; Mack Gray 1-0; Danny Hess 1-0; Cody Wickenhauser 1-0; Curt Perschnick 1-0; Adam Krejci 1-0; Matt Franzen 1-0; Adam Devine 1-0; Ryan Gibbons 1-0; Matt Mencarini 1-0; Jason Wagner 1-0; Aaron Setchell 1-0; Pete Schimeck 1-0; Casey Russell 1-0; Danny Hilby 0-1; Brandan McAtee 0-1.

# NORTH CENTRAL 41, AUGUSTANA 28 on November 8 in Naperville, Illinois

NAPERVILLE, III. – Augustana gave second ranked North Central quite a battle on Saturday, November 8 in Naperville, Illinois but the Vikings came up short 41-28. North Central, which is now 9-0 on the year clinched the College Conference of Illinois & Wisconsin championship with the victory and Augustana fell to 6-3 overall and 4-2 in league play.

Jake Parke (St. Joseph-Ogden HS, St. Joseph, Ill.) put Augustana on the board first with an eight yard run midway through the first quarter (6:50). The touchdown, Parke's 10th of the season, capped a 10 play, 76 yard drive and Phil Prosia's (Mountain Vista HS, Littleton, Col.) extra point made it 7-0. North Central came right back to tie things up, however, with a 60 yard, 12 play drive that ended when Dominic Sulo scored from six yards out with 2:46 left in the first quarter.

The Cardinals' defense stopped Augustana on a fourth and one situation from the Vikings 33 on the ensuing possession. Working with the short field North Central got to the four before a fumble stopped the drive. An interception put the Cardinals back in business at the 35 and quarterback Aaron Fanthorpe scored on a one yard drive and with 8:42 left in the second quarter it was 14-7.

Both teams missed field goals on their next possessions and at halftime North Central led 14-7. The Vikings got within a point on their first drive of the third quarter when Josh Galliart (**Orion HS, Orion, Ill.**) scored from one yard out to cap a 78 yard, nine play drive. The extra point was no good and with 11:16 left in the third quarter the Cardinals led 14-13.

North Central then scored three touchdowns in a span of 6:17 to build a 35-13 lead. Kyle Fiedorowicz caught a two yard pass from Fanthorpe to put the finishing touches on a five play, 52 yard drive to make it 21-13 with 8:39 left. Fanthorpe scored on an 11 yard run to cap a short 13 yard, two play drive that was set up by a blocked punt to push the advantage to 28-13 with 6:08 left in the third. Steve Hlavac tallied on a nine yard pass from Fanthorpe to end a 48 yard, seven play drive to make it 35-13 with 2:22 left in the third.

The Vikings were far from done, however, as they opened the fourth quarter (14:02) with a 42 yard scoring toss from quarterback Tim Podulka (Elk Grove HS, Elk Grove Village, Ill.) to Jason Kwasigroch (Carmel HS, Wauconda, Ill.) to make it 35-19. Podulka ran for the two point conversation and that made it 35-21.

An Augustana defensive stop gave the Vikings the ball back and Podulka ended a 75 yard, eight play drive with a three yard run to trim the advantage to 35-28 with 7:38 left in the game. North Central answered with a five play, 67 yard drive with Hank Johnson scoring on a five yard pass from Fanthorpe with 5:20 left in the contest.

The Vikings rolled up 428 yards of total offense, with 304 of those coming on the ground and 124 through the air. Podulka gained 85 yards on 20 rushing attempts and Robert Wood (Rockford Boylan HS, Rockford, III.) had 85 yards on just five carries. Podulka completed 15 of 27 passes for 124 yards with one touchdown but he was intercepted twice. Parke caught six passes for 29 yards and Kwasigroch had three receptions for 52 yards.

North Central gained 403 yards of total offense (203 rushing and 200 passing). Dominic Sulo gained 115 yards on 24 attempts and Fanthorpe added 83 on 17 tries. Fanthorpe connected on 18 of 24 passes for 200 yards with three scores. Steve Hlavic caught 10 passes for 98 yards.

John Mago (Cary Grove HS, Cary, III.) and Billy Lynch (Loyola Academy, Chicago, III.) led Augustana in tackles with 10 each and Wyatt Brieser (Geneseo HS, Atkinson, III.) had eight.

 Score by Quarters
 1
 2
 3
 4
 Score

 Augustana
 7
 0
 6
 15
 28

 North Central (III.)
 7
 7
 21
 6
 41

#### **Scoring Summary:**

| 1st |               | Jake Parke 8 yd run (Phil Prosia kick)           |
|-----|---------------|--|
|     | 02:46 NCC -   | Dominic Sulo 6 yd run (Baciszewski kick)         |
| 2nd | 08:42 NCC -   | Fanthorpe 1 yd run (Barciszewski kick)           |
| 3rd | 11:16 AUGIE - | Josh Galliart 1 yd run (Phil Prosia kick failed) |
|     | 08:39 NCC -   | Fiedorowicz 2 yd pass from Fanthorpe             |
|     |               | (Barciszewski kick)                              |
|     | 06:08 NCC -   | Fanthorpe 11 yd run (Barciszewski kick)          |
|     | 02:22 NCC -   | Hlavac 9 yd pass from Fanthorpe                  |
|     |               | (Barciszewski kick)                              |
| 4th | 14:02 AUGIE - | Jason Kwasigroch 42 yd pass from Tim             |
|     |               | Podulka (Tim Podulka rush)                       |
|     | 07:38 AUGIE - | Tim Podulka 3 yd run (Phil Prosia kick)          |
|     | 05:20 NCC -   | H. Johnston 5 yd pass from Fanthorpe             |
|     |               | (Barciszewski kick failed)                       |

| AUGIE   | NCC  |
|---------|--|
| 18      | 21   |
| 45-304  | 42-203   |
| 124     | 200  |
| 27-15-2 | 24-18-0  |
| 72-428  | 66-403   |
| 0-0     | 0-0  |
| 0-0     | 1-18   |
| 6-70    | 4-130  |
| 0-0     | 2-0  |
| 1-0.0   | 2-37.5   |
| 0-0     | 2-1  |
| 4-30    | 3-29   |
| 31:55   | 28:05  |
| 8 of 16 | 5 of 10  |
| 3 of 5  | 2 of 3   |
| 3-4     | 6-8  |
| 0-0     | 2-8  |
|         | 18<br>45-304<br>124<br>27-15-2<br>72-428<br>0-0<br>0-0<br>6-70<br>0-0<br>1-0.0<br>0-0<br>4-30<br>31:55<br>8 of 16<br>3 of 5<br>3-4 |

**RUSHING:** Augustana-Tim Podulka 20-85; Robert Wood 5-85; Jake Parke 8-61; Henry Deters 5-54; Josh Galliart 7-19. North Central (III.)-Dominic Sulo 24-115; Fanthorpe 17-83; Mucha 1-5.

**PASSING:** Augustana-Tim Podulka 15-27-2-124. North Central (Ill.)-Fanthorpe 18-24-0-200.

**RECEIVING:** Augustana-Jake Parke 6-29; Jason Kwasigroch 3-52; Henry Deters 3-23; Josh Galliart 2-12; Robert Wood 1-8. North Central (III.)-Hlavac 10-98; MacIntosh 3-34; H. Johnston 2-49; Sosinski 1-10; Dominic Sulo 1-7; Fiedorowicz 1-2.

**INTERCEPTIONS:** Augustana-None. North Central (Ill.)-Venier 1-0; Stanish 1-0.

**FUMBLES:** Augustana-None. North Central (III.)-Fanthorpe 1-0; Dominic Sulo 1-1.

**SACKS (UA-A):** Augustana-None. North Central (III.)-Champion 1-0; Treglown 1-0.

**TACKLES (UA-A):** Augustana-John Mago 8-2; Billy Lynch 6-4; Wyatt Brieser 3-5; Eric Meyer 4-3; Ben Hall 3-3; Eric Smith 2-4; Jake Snider 4-0; Danny Hilby 3-1; Brad Monier 3-1; Adam Krejci 1-3; Aaron Setchell 0-4; Curt Perschnick 2-0; Andrew Schweitzer 1-0; Tyler Trimberger 0-1; Danny Hess 0-1. North Central (III.)-Wenger 9-5; Treglown 6-4; Swanson 5-1; Kuhn 2-3; Overman 0-5; Stanish 3-1; Hyland 3-1; Derek Sulo 2-2; Skuteris 1-3; Champion 2-1; Dieppa 2-1; Schneiderbauer 1-2; Janecek 0-3; Venier 2-0; Antonacci 1-1; Thompson 1-1; Garza 1-1; Ghilain 1-1; Coleman 1-0; Mattioda 0-1; Hayes 0-1.

## AUGUSTANA 34, MILLIKIN 13 on November 15 in Rock Island, Illinois

ROCK ISLAND, Ill. – Quarterback Tim Podulka (Elk Grove HS, Elk Grove Village, Ill.) threw for three touchdowns to help lead Augustana to a 34-13 College Conference of Illinois & Wisconsin victory over Millikin on Saturday, November 15 at Ericson Field. It was the season finale for both teams and the Vikings finished with a 7-3 overall mark and a 5-2 ledger in the CCIW, good for second place in the league standings. Millikin fell to 3-7 and 1-6.

Podulka completed 13 of 20 passes for 180 yards and he connected on scoring strikes to Jake Parke (St. Joseph-Ogden HS, St. Joseph, Ill.), Jason Kwasigroch (Carmel HS, Wauconda, Ill.) and Henry Deters (Tolono-Unity HS, Tolono, Ill.). He hit Parke with a 25 yard touchdown on the second play of the second quarter and that finished off a seven play, 59 yard drive. Phil Prosia (Mountain Vista HS, Littleton, Colo.) kicked the extra point to make it 7-0.

The Vikings got the ball with 6:05 left in the second quarter on the Millikin 48 after Robert Wood (Rockford Boylan HS, Rockford, III.) returned a punt 12 yards. In just six plays Augustana was in the end zone again when Parke scored from a yard out. The extra point was no good and with 3:37 left before intermission the score was 13-0. On the ensuing kickoff Andrew Rosset (Maine West HS, Des Plaines, III.) jarred the ball loose from Millikin returner Kody Smith and Rosset fell on the fumble at the Big Blue 17. On the next play Podulka hit a wide open Kwasigroch for a 17 yard score. Josh Galliart (Orion HS, Orion, III.) ran for the two point conversion to make it 21-0.

In the second half the Vikings built the lead to 28-0 when Podulka connected with Deters on a 16 yard scoring toss with 3:49 left in the third quarter.

Millikin got on the board when quarterback Andy Dicken scored on a one yard run early in the fourth quarter. Augustana answered, however, when backup quarterback Stephen McGough (Moline HS, Moline, III.) scored on a three yard run.

The scoring closed when Millikin's Drew Fendrich hit Chad Wolpert with a 30 yard touchdown pass with 2:31 left in the game.

Augustana gained 359 yards of total offense (171 rushing and 188 passing) while holding Millikin to 274 yards (72 rushing and 202 passing). Linebacker Wyatt Brieser (Geneseo HS, Geneseo, Ill.) led Augustana in tackles with 15 (six solo and nine assists) while Eric Meyer (Harlem HS, Machesney Park, Ill.) added 10 (four solo and six assists).

| Score by Quarters | 1 | 2  | 3 | 4  | Score |
|-------------------|---|----|---|----|-------|
| Millikin          | 0 | 0  | 0 | 13 | 13    |
| Augustana         | 0 | 21 | 7 | 6  | 34    |

### **Scoring Summary:**

| 14:47 AUGIE - Jake Parke 25 yd pass from Tim Podulka (Phil  |
|---|
| Prosia kick)  |
| 03:37 AUGIE - Jake Parke 1 yd run (Phil Prosia kick failed) |
| 03:22 AUGIE - Jason Kwasigroch 17 yd pass from Tim Podulka  |
| (Josh Galliart rush),                                       |
| 03:49 AUGIE - Henry Deters 16 yd pass from Tim Podulka      |
| (Phil Prosia kick)  |
| 13:48 MILL - Dicken, Andy 1 yd run (Hunt, Chris kick block) |
| 06:52 AUGIE - Stephen McGough 3 yd run (Phil Prosia kick    |
| failed), 13-89  |
| 02:31 MILL - Wolpert, Chad 30 yd pass from Fendrich,        |
| Drew (Hunt, Chris kick)                                     |
|   |

| FIRST DOWNS RUSHES-YARDS (NET) PASSING YDS (NET) Passes Att-Comp-Int TOTAL OFFENSE PLAYS-YARDS Fumble Returns-Yards Punt Returns-Yards Kickoff Returns-Yards | MILLIKIN<br>13<br>27-72<br>202<br>36-19-0<br>63-274<br>0-0<br>1-9<br>5-92 | AUGIE<br>18<br>44-171<br>188<br>23-15-1<br>67-359<br>0-0<br>3-35<br>3-19 |
|--|---|--|
| Kickoff Returns-Yards Interception Returns-Yards   | 5-92<br>1-0   | 3-19<br>0-0  |
|  |   |  |
| Punts (Number-Avg)   | 7-30.1  | 5-38.4   |
| Fumbles-Lost   | 1-1   | 1-1  |
| Penalties-Yards  | 5-55  | 7-60   |
| Possession Time  | 28:47   | 31:13  |
| Third-Down Conversions   | 7 of 17   | 5 of 14  |
| Fourth-Down Conversions  | 1 of 1  | 1 of 3   |

**RUSHING:** Millikin-Wilson, Dion 14-71; Dicken, Andy 8-3; Smith, Brent 2-2; Stephen, Jeremy 1-2; Kormelink, Matt 1-0; Fendrich, Drew 1-minus 6. Augustana-Jake Parke 6-45; Tim Podulka 15-39; Josh Galliart 10-38; Robert Wood 1-25; Henry Deters 5-14; Stephen McGough 3-6; Corbett Ball 1-2; Jon Hooper 1-2; Mike Kilroy 2-0.

**PASSING:** Millikin-Dicken, Andy 15-28-0-108; Fendrich, Drew 4-8-0-94. Augustana-Tim Podulka 13-20-0-180; Stephen McGough 2-2-0-8; Jake Parke 0-1-1-0.

**RECEIVING:** Millikin-Kormelink, Matt 7-92; Roth, Will 4-34; Smith, Kody 4-20; Wilson, Dion 2-11; Wolpert, Chad 1-30; Fendrich, Drew 1-15. Augustana-Jake Parke 5-67; Matt Downing 5-67; Jason Kwasigroch 2-30; Henry Deters 2-18; Jason Wagner 1-6.

INTERCEPTIONS: Millikin-Israelson, Kevin 1-0. Augustana-None.

**FUMBLES:** Millikin-Smith, Kody 1-1. Augustana-Tim Podulka 1-1.

**SACKS (UA-A):** Millikin-Gruening, Chase 1-0; Jordan, Sam 1-0; Earlywine, Will 1-0. Augustana-Eric Smith 1-1; Adam Krejci 1-1.

**TACKLES (UA-A):** Millikin-Jordan, Sam 6-2; Galvan, Hector 6-1; Edwards, Stefen 3-4; Galichio, Bobby 5-1; Davis, Brandon 3-2; Greer, Devi 3-2; Earlywine, Will 3-1; McNeely, Ben 1-3; Bowman, Jordan 3-0; Noe, Steve 2-1; Polich, Jake 2-1; Israelson, Kevin 2-0; Ingold, Josh 1-1; Boyd, Kieron 1-1; Berry, Jason 0-2; TEAM 1-0; Harrington, Jack 1-0; Goodner, Obie 1-0; Gruening, Chase 1-0. Augustana-Wyatt Brieser 6-9; Eric Meyer 4-6; Eric Smith 1-5; Andrew Schweitzer3-2; Billy Lynch 2-3; John Mago 2-3; Brad Monier 1-4; Aaron Setchell 3-1; Adam Krejci 2-1; Danny Hess 2-0; Andrew Rosset 1-1; Ben Hall 0-2; Jason Wagner 1-0; Alfonso Herrera 1-0; Danny Hilby 0-1.

### **AUGUSTANA FOOTBALL RECORDS**

## **INDIVIDUAL**

MOST POINTS

36, Kyle Zick vs. Elmhurst 11/02/02 Game

126, David Chorney 2001 Season Career 330, Scott Tumilty 1992-95

MOST TOUCHDOWNS

6, Kyle Zick vs. Elmhurst 11/02/02 Game

21, David Chorney 2001 Season Career 55, Scott Tumilty 1992-95

MOST EXTRA POINTS

9, Charlie Thompson vs. Elmhurst 10/11/75; Barry Reade vs. Game

North Park 9/19/87

Season 52, Barry Reade 1987 155, Barry Reade 1987-90 Career Consecutive 36, Barry Reade 1987-88

MOST FIELD GOALS

4, Barry Reade vs. Wheaton 10/03/87 Game

10, Mike Clark 2001 Season Career 31, Mike Clark, 2001-04

MOST POINTS KICKING

14, Barry Reade vs. Wheaton 10/03/87

75, Mike Clark 2001 Season Career 233, Barry Reade 1987-90

MOST YARDS RUSHING

Game 342, Matt Roe vs. Wheaton 11/13/04

1486, David Chorney 2001 Season 3794, Scott Tumilty 1992-95 Career

MOST RUSHING ATTEMPTS

44, Matt Roe vs. Wheaton 11/13/04 Game 274, Joe Thompson 1976

Season 730, Joe Thompson 1973-76 Career

MOST YARDS PASSING

410, Ken Anderson vs. North Park 11/02/68 Game

2,117, Ken Anderson 1968 Season 6,131, Ken Anderson 1967-70 Career

MOST PASSES ATTEMPTED

Game 58, Ken Anderson vs. Carroll 10/10/70

239, Ken Anderson 1968 Season 827. Ken Anderson 1967-70 Career

MOST PASSES COMPLETED

Game 25, Ken Anderson vs. Carroll 10/10/70

136, Ken Anderson 1968 Season 424. Ken Anderson 1967-70 Career

MOST TOUCHDOWN PASSES

5, Ken Anderson vs. North Park 11/02/68; Butch Necastro Game

vs. Elmhurst 10/11/75 20. Ken Anderson 1968 Season 48, Ken Anderson 1967-70 Career

MOST TOTAL OFFENSE

459, Ken Anderson (49 R, 410 P) vs. North Park 11/02/68 Game

2,328, Ken Anderson (211 R; 2117 P) 1968 Season 6,679, Ken Anderson (548 R, 6131 P) 1967-70 Career

MOST RECEPTIONS

12, Paul Ander vs. Luther 09/14/68

50, Paul Ander 1968 Season 113, Gary Fairchild 1970-73 Career

MOST YARDS RECEIVING

253, Eric Welgat vs. Dayton 11/28/87

880, Paul Ander 1968 Season Career 2071, Paul Ander 1965-68 MOST TOUCHDOWN PASSES CAUGHT

4, Chris Sally vs. Wheaton 11/11/00 Game 11, Paul Ander 1968; Eric Welgat 1987 Season

24, Paul Ander 1965-68

MOST PUNT RETURNS

8, Wes Williams vs. Carroll 11/03/79 Game

38, Wes Williams 1979 Season 74, Tim Podulka 2005-active Career

MOST PUNT RETURN YARDS

169, Jordan Nixon vs. Elmhurst 09/28/91 473, Jordan Nixon 1991 Game

Season 817, Norm Aver 1964-67 Career

MOST KICKOFF RETURNS

6, Joe Thompson vs. Millikin 09/21/74; Chuck Degand vs. Game

Carthage 10/30/71 24, Joe Thompson 1974 Season 51, Tim Podulka 2005-active Career

MOST KICKOFF RETURN YARDS

Game 179, Joe Thompson vs. North Central 10/02/76

518, Tim Podulka 2007 Season

1,119, Tim Podulka 2005-active Career

MOST PASS INTERCEPTIONS

3, Dave VanderMolen vs. Elmhurst 10/31/59; Paul Terwilleger Game vs. Millikin 11/07/70; Gary Goforth vs. North Central 09/27/75 & Carthage 09/18/76; Troy Westerman vs. Elmhurst 11/10/84 & Union 11/24/84; Mike Gray vs. Union 11/24/84 & Salisbury State 12/13/86; Mike Hesler vs. Millikin 11/10/90; Tom Anthony

vs. North Park 10/01/05 & Wheaton 11/12/05

Season 15, Mike Gray 1986 26, Mike Gray 1984-86 Career

LONGEST PLAYS

Rush 97 yards, Dennis Fraikes vs. Millikin 10/24/87 and

Mike Guzman vs. Illinois Wesleyan 10/15/05

95 yards, Pat Fitzgerald to Jim King vs. North Central 10/26/96 **Pass** 

100 yards, Don Allison vs. Lake Forest 1939 Int. Ret

100 yards, Joe Thompson vs. North Central 10/02/76 KO Ret P. Ret 81 yards, Jordan Nixon vs. Carthage 11/03/90 54 yards, Mike Clark vs. Wisconsin-Platteville 09/27/03 FG

Punt 76 yards, Jim Ogan 1967

**TEAM** 

MOST POINTS

72 vs. Hedding (OH) 1920 Game

467 in 1987

By Two Teams - 106 Augustana (64), Elmhurst (42) in 2005 Losing Cause - 48 vs. Drake (54) in 1993

MOST YARDS RUSHING

Game 570 vs. North Park 10/19/96

4445 - 2001 Season

MOST YARDS PASSING

410 vs. North Park 1968 Game

Season 2,239 - 1968

MOST TOTAL OFFENSE

652 vs. Elmhurst (478 R; 174 P) 2002 Game

5284 (4445 R; 839 P) 2001 Season

MOST TOUCHDOWN PASSES

Game 5, vs. Carthage 1967; North Park 1968; Elmhurst 1975

21 1968 Season

MOST PASS INTERCEPTIONS 7, vs. Union 11/24/84 Game

42 in 1986 Season

FEWEST POINTS ALLOWED

Season 20 in 1928

BEST RECORD

Season 13-0 in 1985

## **AUGUSTANA SCHOOL RECORDS IN** NCAA PLAYOFFS

### RUSHING (Offense)

Most Attempts

Individual: 32, Ron Nelson vs. Central 1984 & Brad Price vs. Salisbury St. 1986

Team: 83, vs. Mount Union, 1999

Most Net Yards

Individual: 261, Brad Price vs. Hope, 1986

Team: 422, vs. Hope, 1986

Most TD's

Individual: 4, Brad Price vs. Hope, 1986

Team: 6 vs. Lakeland, 2005

#### RUSHING (Defense)

**Fewest Opponent Attempts** 

Team: 23, vs. Adrian, 1988 & Mount Union, 1999

Least Opponent Yards Team: 8, vs. Concordia, 1986

## PASSING (Offense)

Most Attempts

Individual: 29, Greg Wallace vs. Dayton, 1987

Team: 32, vs. St. John's, 1976

Most Completions

Individual: 13, Butch Necastro vs. St. John's, 1976 & Greg Wallace vs. Dayton, 1987

Team: 15, vs. St. John's, 1976

Most Yards Gained

Individual: 287, Greg Wallace vs. Dayton, 1987

Team: 287, vs. Dayton, 1987

Most TD Passes

Individual: 3, Jay Penney vs. Union, 1983 & Greg Wallace vs. Dayton, 1987

Team: 3, vs. Union, 1983 & Dayton, 1987

### PASSING (Defense)

Fewest Opponent Attempts Team: 8, vs. Dayton, 1981 **Fewest Opponent Completions** Team: 1, vs. Millikin, 1989 Fewest Yards Gained Team: 15, vs. Millikin, 1989

### TOTAL OFFENSE

Most Plays

Individual: 41, Lance Hofer vs. W. Georgia, 1982

Team: 91, vs. Mount Union, 1999

Most Total Yards

Individual: 282, Greg Wallace vs. Dayton, 1987

Team: 593 (408 rushing & 185 passing) vs. Defiance, 2001

## TOTAL DEFENSE

Fewest Plays Allowed

Team: 33, vs. Mount Union, 1999 Fewest Yards Allowed Team: 111, vs. Central, 1984

#### PASS RECEIVING

Most Receptions

Individual: 10, Eric Welgat vs. Dayton, 1987

Team: 15, vs. St. John's, 1976

Most Yards Gained

Individual: 253, Eric Welgat vs. Dayton, 1987

Team: 287, vs. Dayton, 1987

Most TD Receptions

Individual: 3, Eric Welgat vs. Dayton, 1987 Team: 3, vs. Union, 1983 & Dayton, 1987

#### **SCORING**

Most TD's

Individual: 4, Brad Price vs. Hope, 1986

Team: 7, vs. Hiram, 1987; vs. Defiance, 2001; vs. Lakeland, 2005

Most PAT's Attempted

Individual: 7, Barry Reade vs. Hiram, 1987 and Josh Patterson vs. Lakeland, 2005

Team: 7, vs. Hiram, 1987; vs. Defiance, 2001; vs. Lakeland, 2005

Most PAT's Made

Individual: 7, Josh Patterson vs. Lakeland, 2005

Team: 7, vs. Lakeland, 2005

Most Points Scored in Game

Individual: 24, Brad Price vs. Hope, 1985

Team: 54, vs. Defiance, 2001

Interceptions

Individual: 3, Mike Gray vs. Union, 1984; Troy Westerman vs. Union, 1984; Mike

Gray vs. Hope, 1986; Mike Gray vs. Salisbury State, 1986

Team: 7, vs. Union, 1984

### MISCELLANEOUS PLAYOFF RECORDS

Longest Pass For TD

61 yards, Chris Beard from Ben Kleinhans vs. Defiance, 2001

Longest Field Goal

45 yards, Barry Reade vs. Hiram, 1987 Longest TD Run

93 yards, Rick Papke vs. Central, 1988

Longest Interception Run For TD

99 yards, Mike Hesler vs. Wittenberg, 1988

Longest Punt

68 yards, John Leighton vs. Central, 1985

Longest Punt Return

45 yards, Troy Westerman vs. Concordia, 1986

Most Safeties In Game 1, vs. Dayton, 1984 Most Points In Quarter 27, 1st vs. Concordia, 1986 Most Playoff Wins In Row

15, 1983-87

Most Playoff Losses In Row

4, vs. Central, 1988; Millikin, 1989; Dayton, 1990 and Albion 1994

Most Playoff Games Won by Coach

19, by Bob Reade

## **AUGUSTANA IN THE NCAA DIVISION III PLAYOFFS**

1976 \*St. John's 46, Augustana 7 \*Dayton 19, Augustana 7 1981 \*Augustana 28, Baldwin-Wallace #Augustana 14, St. Lawrence 0 1982 %West Georgia 14, Augustana 0 1983 \*Augustana 22, Adrian 21 #Augustana 21, UW-LaCrosse 15 %Augustana 21, Union \*Augustana 14, Dayton 13 1984 #Augustana 23, Union 6 %Augustana 21, Central 12 @Augustana 26, Albion 10 1985 \*Augustana 21, Mt. Union 14 #Augustana 14, Central 7 %Augustana 20, Ithaca 7 @Augustana 34, Hope 10 1986 \*Augustana 16, Mt. Union 7 #Augustana 41, Concordia 7 %Augustana 31, Salisbury 3 @Augustana 53, Hiram 0 \*Dayton 38, Augustana 36 1987 @Augustana 25, Adrian 7 1988 \*Augustana 28, Wittenberg 14 #Central 23 Augustana 17 (2 OT)

@Millikin 21, Augustana 12 @Dayton 24, Augustana 14 1989 1990 @Albion 28, Augustana 21 1994

1999 @Augustana 39, St. Norbert 32 @Mount Union 42, Augustana 33

@Augustana 54, Defiance 14 2001 @Mount Union 32, Augustana 7

2005 @Augustana 40, Lakeland 22 @Mount Union 44, Augustana 7

@ - Preliminary Round

\* - Quarterfinal # - Semifinal

% - Amos Alonzo Stagg Bowl

## **AUGUSTANA VIKINGS TOP TEN LISTINGS**

## CAREER

| RUSHING<br>PLAYER<br>Scott Tumilty | YEARS<br>1992-95 | ATT<br>629 | YARDS<br>3,794 |
|------------------------------------|------------------|------------|----------------|
| Joe Thompson                       | 1973-76          | 729        | 3,779          |
| David Chorney                      | 1998-01          | 551        | 3,567          |
| Brad Price                         | 1983-86          | 688        | 3,399          |
| Craig Allison                      | 1980-83          | 579        | 2,953          |
| Mike Guzman                        | 2003-06          | 493        | 2,846          |
| Rick Papke                         | 1987-90          | 454        | 2,769          |
| Ron Nelson                         | 1981-84          | 529        | 2,430          |
| Ben Nelson                         | 1996-99          | 512        | 2,387          |
| Dennis Fraikes                     | 1984-87          | 323        | 2,262          |
| Erik Burgwald                      | 1985-88          | 475        | 2,254          |
|                                    |                  |            |                |



Joe Thompson held the Augustana school record for career points and rushing until it was broken by Scott Tumilty in 1995.

| PLAYER YEARS TD FG<br>Scott Tumilty 1992-95 55 0<br>Joe Thompson 1973-76 48 0  | 1XP /2XP TOTAL<br>0/0 330<br>0/2 292<br>155/0 281  |
|--|--|
| Barry Reade 1987-90 8 26 David Chorney 1998-01 41 0 Mike Clark 2001-04 0 31 Brad Price 1983-86 35 0 Ron Nelson 1981-84 33 0 Craig Allison 1980-83 30 0 Ken Anderson 1967-70 21 7 Bob Marak 1933-34 28 0  | 0/1     248       128/0     221       0/0     210       0/1     200       0/6     192       29/0     176       5/0     173 |
| PASSING PLAYER YEARS COMP ATT Ken Anderson 1967-70 424 827 John Each 1971-74 257 514 Butch Necastro 1974-77 248 502 Tommy King 1992-95 136 304 Brad Wendell 2000-03 136 296 Tim Podulka 2005-08 176 256 Joe Schmulbach 1996-99 114 247 Greg Wallace 1985-88 96 217 Mark Schick 1977-80 129 307 Forrest Hayes 1951-53 124 260 | YARDS<br>6,131<br>3,665<br>3,652<br>2,213<br>2,198<br>1,962<br>1,889<br>1,805<br>1,619<br>1,603                            |
| RECEIVING PLAYER PLAYER  Gary Fairchild 1970-73 113 1,91 Paul Ander 1965-68 107 2,07 Jack Whan 1951-54 94 1,37 Norm Singbush 1982-84 90 1,43 Jason Kwasigroch Dave Markward 1968-70 17 1,05 Larry Kellett 1974-76 61 61 860 Chris Sally 1997-00 61 938 Eric Welgat 1985-87 60 1,35 John Stockton 1977-79 58 1,12             | .2<br>71<br>88<br>82<br>53   |

### SINGLE SEASON

| RUSHING PLAYER David Chorney Joe Thompson Joe Thompson Erik Burgwald Craig Allison Brad Price Joe Thompson Dennis Fraikes George Velasquez Mike Guzman Rick Papke Brad Price Scott Tumilty Scott Tumilty Brad Price David Chorney Ron Nelson | YEAR 2001 1976 1974 1988 1983 1986 1975 1987 1983 2005 1988 1985 1993 1995 1984 2000 1984 | ATT 204 274 249 250 215 226 206 136 158 189 148 254 171 180 196 170 213 | YARDS<br>1,486<br>1,290<br>1,285<br>1,275<br>1,237<br>1,218<br>1,204<br>1,110<br>1,089<br>1,087<br>1,087<br>1,087<br>1,048<br>1,040<br>1,034<br>1,018<br>1,001 |   |  |
|--|---|---|--|---|--|
| SCORING<br>PLAYER<br>David Chorney<br>Jim Tumilty<br>Scott Tumilty<br>Brad Price<br>Erik Burgwald<br>Joe Thompson<br>Craig Allison<br>Joe Thompson<br>Ron Nelson<br>Kyle Zick  | YEAR 2001 1996 1995 1986 1988 1974 1983 1976 1984 2002                                    | TD 21 14 19 18 17 17 16 16 16 16 16                                     | FG<br>0<br>4<br>0<br>0<br>0<br>0<br>0<br>0<br>0  | 1XP/2XP<br>0/0<br>24/0<br>0/0<br>0/0<br>0/0<br>0/0<br>0/0<br>0/3<br>0/1<br>0/0<br>0/0           | TOTAL<br>126<br>120<br>114<br>108<br>102<br>102<br>102<br>98<br>96<br>96 |
| PASSING PLAYER Ken Anderson Tim Podulka Ken Anderson Ken Anderson Don Gustafson John Each Butch Necastro Butch Necastro Ken Anderson Mark Schick   | YEAR<br>1968<br>2008<br>1970<br>1969<br>1951<br>1973<br>1976<br>1977<br>1967<br>1979      | COMP<br>136<br>140<br>113<br>98<br>106<br>86<br>86<br>90<br>77          | ATT<br>239<br>204<br>234<br>199<br>212<br>166<br>170<br>193<br>155<br>182  | YARDS<br>2,117<br>1,570<br>1,439<br>1,432<br>1,418<br>1,303<br>1,295<br>1,234<br>1,143<br>1,138 |  |
| RECEIVING PLAYER Paul Ander Jake Parke Paul Ander John Stockton Dave Markward Gary Fairchild Tom Anthony Jason Kwasigroch Doug Felder Norm Singbush  | YEAR<br>1968<br>2008<br>1967<br>1979<br>1970<br>2002<br>2008<br>1976<br>1982              | CATCHES 50 46 39 36 35 34 33 33 31 31                                   | YARDS<br>880<br>413<br>683<br>692<br>430<br>559<br>675<br>561<br>478<br>422  |   |  |



Ken Anderson, who won the 1981 NFL Most Valuable Player award while playing with the Cincinnati Bengals, owns nearly every passing record in Augustana football history.

Adams, Vernon – 1948
Addy, Charles – 1969-1970
Adolphson, Jeremy – 1995-96-97-98
Ainsworth, Cal – 1937
Akioshi, Mike – 1984-85
Alekna, Brock - 2008
Allard, Andy – 1982
Allibone, Kevin - 2008
Allicino, Jeff - 2004-05
Allison, Craig – 1980-81-82-83
Allison, P. – 1939-40-41
Alm, A. – 1901-02
Almer, Alvin – 1917-18-19
Alsene, Carl – 1921
Altounian, Jim – 1957-58
Alvine, Hugo – 1926-27-28
Alwin, Doug – 1989
Amendola, Ed – 1992-93
Ander, Paul – 1966-67-68
Anderson, Augie - 2006-07
Anderson, A. – 1901
Anderson, E. – 1937
Anderson, E. – 1937
Anderson, E. – 1935-36-37
Anderson, Forrest – 1947-48-49-50
Anderson, Harold – 1946
Anderson, Harold – 1946
Anderson, Harold – 1942; 1946
Anderson, Howard – 1921
Anderson, Jim – 1963-64-65-66 Anderson, Herb – 1942; 1946 Anderson, Howard – 1921 Anderson, Jim – 1963-64-65-66 Anderson, Ken – 1967-68-69-70 Anderson, Kirby – 1954 Anderson, LeRoy – 1922 Anderson, Melford – 1923-24-26 Anderson, Melford — 1923-24-26 Anderson, Ron — 1952 Anderson, Ted — 1930 Anderson, W — 1917, 1919 Anderson, Walfred — 1932 Anderson, Zack - 2007-08 Anderzon, Dave — 1953-56 Annang, Geroge — 1989-90-91-92 Anspaugh, Don — 1983-84 Anthony, Tom - 2002; 04-05 Appel, Jason - 2004 Arguello, Alex - 2001-02-03-04 Arguello, Eric — 1994; 1996-97 Arnold, Steve - 2006 Arvanis, Harry — 1961-62-63-64 Arvanis, John — 1966 Ator, Bruce — 1971-72-73 Ator, Bruce – 1971-72-73 AuBuchan, Harvey – 1950-51 Avery, Jay – 1956 Ayangbile, Tukes - 2002-03-04 Ayer, Norm – 1965-66-67

Baer, Bryan – 1990
Bailor, Jim – 1970
Baird, Bob – 1992-93
Baird, Kelly – 1975-76-77-78
Baldwin, Todd - 1999-00-01-02
Barber, Mike – 1978-79-78
Barkmen, Claude – 1929
Barnes, Clarence – 1923-24-26
Barnes, Bob – 1980-81-82-83
Barnes, Jim – 1977-78-79-80
Barnett, Cliff – 1931; 1933
Barrutia, Sal – 1971-72
Bartels, Zach – 1994-95-96-97
Bartlett, Dick – 1958-59-60-61
Bartolomei, H. – 1939-40
Bashaar, Charles – 1964-65-66-67
Bateman, Brian – 1985-86
Batinick, Jeff – 1988-89-90
Bauernfreund, Edward – 1985-86-88
Baumgartner, Rich – 1983-84-85
Bax, Douglas – 1986-87
Baxter, 1952
Bayes, Matt – 1994
Beagle, Tim – 1991-92-93-94
Beagle, Tim – 1991-92-93-94
Beard, Chris - 2000-01
Beasley, Carlton – 1984-85-86-87
Beatty, Miles - 2004
Beausang, Carl – 1922-23-24

Beausang, Holmes –1955-56-57-58 Beck, Fred – 1956-57-58-59 Becker, Brett – 1978 Becker, Howard – 1946 Becker, Howard – 1946
Bednar, Greg – 1978-79-80-81
Bednar, Kirk – 1983-84-85-86
Bedoli, Mike – 1971
Beecher, Lucas - 2001-03
Behrends, John – 1968-69
Behringer, Dusty – 1994-95-96-97
Bell, Dave – 1977-78-79
Benander, Carl – 1959-60
Bench, James – 1950
Bendle, Rolland – 1922
Bengston, E. – 1940-41-42
Bengston, Norman – 1948
Bengston, Ralph – 1917-18-19-20-23 Bennett, Brandt - 2000-01-02-03 Bennett, Randall – 1986 Bennett, Robert – 1954-55 Benson, J.V. – 1904 Benson, Norman – 1926 Renson, Pate – 1078 Benson, Norman – 1926 Benson, Pete – 1978 Benson, William – 1950-51-52 Berge, Paul – 1997 Bergerud, Robert – 1945 Bergh, Hjalmer –1919 Bergren, E. – 1902 Berley, Steve – 1960-61-62 Berkmen, Martin – 1929-30 Bergeron, Manuel – 1945 Berrenson, Manuel – 1945 Berry, Dan – 1991-92-93-94 Berry, Francis – 1945 Bersell, O – 1903 Bertelsen, Andy – 1994-95-96 Beveridge, Dave – 1938 Bertelsen, Andy – 1994-95-96
Beveridge, Dave – 1938
Bex, Troy – 1982-83-84-85
Biagi, Beau - 2001-02-03-04
Billups, Tom – 1983-84-85-86
Bishop, Robert – 1963
Bjork, Richard – 1946-47; 1949
Blair, Dick – 1972-73-74
Blair, Kory - 2008
Blake, Brad - 1999-00
Blakely, Marc - 2004
Blaser, Ted – 1951
Blaser, Ted – 1951
Blaser, Theodore – 1926
Block, Al – 1952
Bloomser, Carl – 1957
Bloom, Dick – 1945
Bloomberg, Gerald – 1945
Bloomberg, Gerald – 1945
Bloomberg, Gerald – 1945
Bloomberg, Clarence – 1917
Bloomberg, Gerald – 1945
Bloomberg, Clarence – 1917
Boehme, Charles – 1974-75-76-77
Boettcher, John – 1974-75-76-77
Boehland, Adam - 2008
Bohman, C.W. – 1934-35-36-37
Bojniewicz, Frank – 1985-86-87-88
Bolhous, Brandon - 2004
Bond, Ted – 1984-85-86
Bong, Richard – 1946
Borchman, 1942
Border, Robert – 1947
Borgeson, G. – 1941; 1945
Bothe, John – 1985-86-87-88
Boudi, George – 1969-70
Bowman - 2005
Boyd, Ron – 1959 Bowman - 2005 Boyd, Ron - 1959 Boyd, Ron - 1959
Boykin, Robert - 1962-63
Brachtel, Carl - 1930
Bradford, John - 1980; 1982-83
Bradley, Reece - 1973
Brandelle - 1941
Brandt, Sean - 2000
Brasile, Mike - 2000-01-02-03
Braun, Jeff - 1996-97-98-99
Bredberg, Anthony - 1973
Brefeld, Tom - 1990-91-92-93
Brickner, David - 2007-08
Brissman, Leroy - 1927-28-30-31
Brock, Paul - 1988
Brockhouse, Jeremy - 1995

Brodd, Ralph - 1946 Brown, John – 1946 Broman, Jerry – 1950-51 Brooke, John – 1961-62-63-64 Brooks, Recardo – 1988-89-90-91 Brown, Bill – 1953 Brown, John – 1968-69 Brown, John – 1968-69
Brubaker, William – 1926-27
Brumbaugh, George – 1931-32
Brunsvold, Joel – 1960-61-62-63
Brzeczek, Mike – 1981
Buchan, Tim – 1967
Buchholz, Al – 1971-72-73
Buck, George – 1930
Buck, Ryan - 2000-01
Buelow, Mike – 1971
Buffum, Ron – 1974
Buikema, Kent – 1948-49-50-51
Bulen, Wayne – 1951
Bulow, Ryan - 2003
Burgwald, Erik – 1985-86-87-88 88
Burgwald, Jason — 1988-89-90
Burmeister, Jon - 2006-07
Burnham, Fred - 1971-72-73
Burtch, Richard — 1946
Burwell, Gary — 1956
Bussan, Roger — 1996-97-98-99
Busse, Charles — 1950-51-52
Butchard, William — 1961-62-63-64
Butson, Brian - 1999
Butts (Relyin — 1988-89-90 Butts, Kelvin – 1988-89-90 Butz, Steve – 1974-75-76 Buysee, Tim - 1991 Byquist, Brian - 2000

Call, Aaron - 2004-05
Campbell, Joel - 2005-06-07
Cannonito, Chris - 1987-88
Canty, Bill - 1993-94-95
Caputo, John - 1975-76
Carbone, Bob - 1969-70-71-72
Carbone, Rocco - 1974-75-76
Cargill, Tommy - 1959
Carlock, Brad - 1998-99-00-01
Carlson - 1901
Carlson, Dick - 1955
Carlson, Ed - 1955; 1957-58
Carlson, Ed - 1955; 1957-58
Carlson, Edward - 1919-20
Carlson, Hank - 1942
Carlson, Henry - 1946
Carlson, John - 1991-92
Carlson, Ken - 1999-00
Carlson, Leonard - 1922; 1929-30
Carlson, Leonard - 1952
Carlson, Marshall - 1953-54-55-56
Carlson, Rolland - 1952
Carlstrom, W. - 1939-40-41
Carpenter, Ryan - 1993-94-95
Carroll, Tyler - 2005
Carruthers, Dan - 1964-65-66
Carson, Ray - 1959-60
Carter, Craig - 1966
Castro, Paul - 1964 Carter, Craig – 1966 Castro, Paul – 1964 Carter, Craig – 1966
Castro, Paul – 1964
Cathey, Kevin – 1996-97-98
Cechowicz, Jeff – 1996-97-98
Celus, Jason – 1995
Chaffer, Todd – 1995-96
Chakos, Ted – 1978
Chelstrom, Curtis – 1929-30
Chen, Eric – 1991
Choate J. – 1934
Chorney, David – 1998-99-00-01
Christenson, Corey—1992-93-94-95
Christian, Erik – 1998-99
Christian, Sean – 2002-03
Churlak, Mahlon – 1992
Cimera, Glenn – 1979-80
Clark, D. – 1935-36-37
Clark, Robert – 1979-80-81-82-83
Clark, Michael - 2001-02-03-04
Clarkson, Mark – 1982
Clay, Tony – 1976-68
Clennon, Kelly - 2008
Clevelend, Parker - 2007, 08

Clinton, Jim - 2005-06 Cmiel, Kevin – 1985-86 Cmiel, Kevin – 1985-86
Cochran, Michael - 2008
Coder, Jack – 1949-50-51
Cole, Mark - 2001
Cole, Thomas – 1995
Coleman, Ryan - 2006
Coleman, Tyler - 2001-03-04
Collie, Trevor – 1986
Collins, Martin – 1917-18-19
Collinson, Ken – 1957-58-59-60
Comptom, C.J. – 1994
Connell, John – 1993; 1995
Connell, Robert – 1964-65-66
Connelly, Michael – 1994
Connelly, Tim - 2001
Constantine, Mark - 2007-08
Cook, Antoine – 1989; 1991-92
Cook, Darwin – 1964-62-63-64
Cooperman, Trent - 1999 Cook, Antoine — 1989; 1991-92
Cook, Darwin — 1964-62-63-64
Cooperman, Trent - 1999
Copeland, Elisha — 1962
Copley, Elmer — 1946-47
Cornelious, Tony —1971-72-73-74
Cornell, Martin — 1920-21-22
Corry, Theodore — 1929
Cortes, Armando — 1992
Cowley, Ralph — 1936
Cox, Gordon — 1981-82
Coyle, Jeff — 1980-81-82
Coyle, Jeff — 1980-81-82
Coyle, Jeff — 1962-63-64-65
Cozzi, Greg — 2002-03-04-05
Crabtree, Jack — 1961-62-63-64
Cranley, Duke — 1991-92-93-94
Crantz, Paul — 1945
Crawford, Dave — 1971-72-73-74
Crawford, John — 1987-88-89
Creger, Cory — 1996
Crippen, R — 1935
Crist, Bob 1937-38-39; 41
Crist, Richard — 1946
Cubbage, Jerry — 1991-92-93
Cunningham, Desmond — 2004-05-07 Cunningham, Mark - 2003-04-05-06 Custer, C.J. - 2003 Czuprynski, Jim – 1976-77

Dahl, Brad - 2000-01-02 Dahl, Reynold -1969-70-71 Dahlen, Jack -1954 Dahlen, Jack –1954
Dahlgren, N. – 1935-36-37
Dalhquist, Oscar – 1917-19
Daisy, Jeff - 2008
Dajka, Kevin – 1995-96-97-98
Dalton, Bob – 1995
Daluga, Dan – 1976-77-78
Damyen, David – 1979-80-81
Danforth, Kevin - 2001
D' Angelo, Dave – 1983
Davis. Earl – 1961 Davis, Earl – 1961 Davis, Spencer – 1993-94-95-96 Davis, Tom – 1959-60-61 Dawson, Bob – 1955 Dawson, Bob – 1955
Day, Kevin - 2008
Day, Tim - 2008
DeBlieck, Kevin – 1986-87-88
DeBord, Barry - 2000-01
Decker, Milo – 1982-83
Decker, R. 1938 Decker, R. 1938
DeDecker, Allen – 1969
Degand, Chuck – 1968-69-70-71
Deike, Brennon - 2004-05-06
DeJaegher, Dave – 1977-78
Delgadillo, Ed – 1987
DelRe, David – 1989-90
DePorter, Tad - 2000-01-03
DePoorter, Todd – 1976-77
DePootter, Sydney – 1971-72-73
Derber, Jesse - 2003
DeSherow – 1938
Dessing, Robert – 1949
Deters, Henry - 2006-07-08
Devine, Adam - 2008
Devona, Chris – 1951-52-53-54 Devona, Chris – 1951-52-53-54 Devona, Don – 1949 Deyo, Frank – 1942

Dickey, Jack – 1965
Dickerson, Ken – 1969-70-71
Dierkes, Darren - 2007-08
Diericx, Brad – 1993-94
Dillard, Justin – 1997
Doetch, Jason - 2005-07
Dodd, Walter – 1945
Dola, Adam - 2006-07
Donahoe, Tom –1950
Dorigan, Bill – 1968-69
Dorman, Harold – 1951
Dorsey, Eric – 1994-95
Douglas, Dave – 1976
Douglas, Patrick – 1988-89-90
Downing, Matt - 2007-08
Doyle, Mike – 1995
Draffkorn, Joe - 2004-05
Drake, Bill – 1954-55-56
Dragutinovich, Mike – 1969-70
Drengwitz, Terry – 1971-72-73-74
Drew, Tom – 1975-76-77-78
Drish, Jeremy – 1995,1998-99
Drizis, John – 1981-82-83
Dryden, Don – 1954-55
Dudek, Freddie - 2006-07
Duff, Jim – 1957
Duffin, Wilson – 1920 Duff, Jim – 1957 Duff, Jim – 1957 Duffin, Wilson – 1920 Duffy, Dan – 1985-86-87 Duffy, Pat - 2006-07 Duffy, Peter – 1980-81 Dunlavy, Brian – 1990-91-92 Dunn, Paul – 1985-86-87 Dunnteman, Corey – 1989-90-91-92 Dye, Jeremy – 1995 Dykinga, Don – 1947; 1953 Dyrstad, Brad - 1999-00-01

Egel, Aaron - 2003 Each, John – 1971-72-73-74 Each, John – 1971-72-73-74
Eagan, Bob – 1985
Eagle, Dick – 1953-54
Earl, Acie – 1965-66-67-68
Ebbesen, Jeff – 1975-76-77-78
Ebeling, John – 1994-95
Eckstrom, David – 1917-18
Edlund, David – 1988-89-90-91
Edwards, J. – 1934-35
Edwards, Pat - 2006
Eichhorn, Rich – 1969-70-71-72
Ekholm, Eskil - 1923-24
Eli, Don – 1980-81-82 Eli, Don – 1980-81-82 Ellingsworth, Gordon-1966-67-68-Ellingsworth, Jeff – 1974-75-76 Elliot, Dick – 1953-54 Elliot, DICK – 1953-54 Elmore, Gene – 1958 Elmquist, Bruce – 1958 Ely, Brian – 1985-86-87 Ems, Randy – 1975-76-77-78 Engles, Ron – 1959-60 Enger, Tom – 1970-71-72-73 Enger, Tom – 1970-71-72-73
Engstrom, Matt – 1992-93-94-95
Enquist, Bruce – 1952-53-54
Erbstein, Carl – 1919
Erickson, Clay – 1979-80
Erickson, Ephreim – 1921-22-24
Erickson, John – 1954
Erickson, Rick – 1979-80-81-82
Erickson, Vernon – 1917
Erickson, W. – 1939-40-41
Erlandson, Mike – 1996-97-98
Ester, Mark – 1970-71-72-73
Etheridge, Daniel – 1986
Evans, Jordan – 2005-06-07
Evans, Norm – 1968-69-70
Exline, David – 1952

Fahlstrom, Stanley – 1920 Fairchild, Gary – 1970-71-72-73 Fambro, James – 1988-89-90-91 Farrell - 1942 Faust – 1941 Feece, Matt - 2005-06-07-08 Feiza, David - 1973-74-75-76 Felder, Doug - 1975-76

Felten, Brad - 2002 Ferguson, Tom - 2004-05-06-07 Ferguson, Mike - 2006 Ferris, Ken – 1957 Ferris, Ken – 1957 Ferry, Brent - 1999 Fetzer, Nick - 2002 Fetzner, Richard – 1947-48-49-50 Fetzner, Robert – 1950-51-52-53 Fiese, Bob – 1971-72 Fiore, Mark – 1968-69 Fiore, Mark – 1968-69 Fitzgerald, Pat – 1994-95-96 Fladeland, Harvey – 1954-55-56-57 Flynn, Robert – 1924 Fogleman, John – 1961-62-63 Ford, Bob – 1950 Ford, Chris – 1979-80-81-82 Foreman, Don – 1957-58 Forsberg, Joseph – 1917 Forsberg, S. – 1902 Forshee Andrew - 2005 Forshee, Andrew - 2005 Fortune, Pat – 1982-83-84 Fosdick, Jason – 1996-97-98-99 Foust, Roy – 1959-60-61 Fox, Brian – 1986-87 Fox, Jim – 1958 Fraikes, Dennis – 1984-85-86-87 Fraikes, Dennis – 1984-85-86-87 Frazier, Jeff – 1989-90-91 Francis, Scott – 1982-83-84-85 Frank, Richard – 1986; 1988-89 Freck, Jerry – 1976-77 Fredericks, Sean – 1990-91-92 Fredericks, Sean — 1990-91-92 Frederickson, Jay — 1970-71-72-73 Freed, W. — 1935 Freeman, Carl — 1995 Frei, Jerry — 1957-58-59-60 French, Raymond — 1923 Frese, Blake - 2003-04-05 riese, blake - 2003-04-05 Freuer, Russell - 1961 Friedmansky, Brian - 1994 Fritz, Earl - 1926 Fritz, Luke - 2002-03 Fritz, Roy - 1998-99-00-01 Froelig, Dick - 1953 Froyd F - 1011 Froyd, E. – 1901 Frump, Mike – 1998-99-00 Furlong, Matt - 2000-01-02-03

Gable, A. – 1939
Gahl, Thomas – 1966-67-68
Galliart, Josh - 2005-06-07-08
Galligan, Dan – 1996-97
Gallo, Billy - 2007
Gandolfi, Brent – 1977-78-79
Garlinghouse, C. – 1940
Garner, Dan – 1929
Garrett, Bob – 1976-77
Garrison, Brad – 1969 Garrison, Brad - 1969 Gaura, Dick – 1909 Gaura, Dick – 1963 Gaylord, Harlow – 1917 Gelhear, L. –1933-34-35-36 Gelsomino, Don - 2005-06-07 Gelsomino, Don - 2005-06-07 Georgacakis, Justin- 2000-01-02-03 Gerdes, Roger - 1975-76-77 Gerium - 1938 Germeraad, Scott - 1999 Gest, B. - 1901 Gibbons, Ryan - 2007-08 Gilbert, Lew - 1952 Gildea, Robert - 1946-47-48 Gildea, Robert – 1946-47-48
Gildea, Robert – 1946-47-48
Gillespie, Travis – 1994-95-96-97
Gilliam, Jerry – 1985
Gillstrom, Jack – 1948-49
Gilmore, Art – 1955
Gilmore, Jim – 1952
Girskis, Paul – 2003
Given, Richmond – 1950
Glendenning, Ronald – 1985
Glielmi, Alfred – 1946-47
Gnidovic, Jon – 2007
Godfrey, Zack – 1995
Goforth, Gary – 1974-75-76-77
Gomez, Frank – 1990-91, 1993
Gonzalez, David – 1999-00
Goodwin, Gary – 1958; 1961-62
Goodwin, Mark – 1996-97-98-99
Gootee, Terry – 1966; 1970-71

Goranson, Wallace – 1926-27-28 Gorden, Jeffery – 1985-86-87-88 Gosnell, Brian – 1995-96-97-98 Gotmer, Mike – 1995 Gotmer, Mike – 1995 Goucher, Luke - 1999 Graflund, Karl – 1934-35-36-37 Gray, Mack - 2008 Gray, Mike – 1984-85-86 Gray, Will - 1999-00 Grayned, Lamont – 1985-86-87 Green, Christopher - 2007-08 Green, Robert – 1961 Green, Thomas - 2004-05-06 Gregor, William – 1986 Gregurich, Rich – 1989-90-91 Grimes, Brian – 1984-85-86-87 Grimes, Lyman – 1928 Grimes, Brian – 1984-85-86-87 Grimes, Lyman – 1928 Gritton, Tom – 1980-81-82 Grogan, Robert – 1963 Gros, William – 1973-74-75 Grosshauser, Jeff – 1979-80-81-83 Grossman, Ray – 1936-37-38 Grubbs, Jeremy – 1992 Gruber, Bill – 1965 Grubich, Phil – 1971-72-73 Grumley, F. 1933-34-35-36 Guerrieri, Bob – 1983-84-85-86 Guerrieri, Chris – 1988-89-90 Guerrieri, John – 1983-84 Guignon, Mike – 2004-05-06-07 Gullette, Charles – 1959-60 Gulliford, Mike – 1991-92-93-94 Gullette, Charles – 1959-60 Gulliford, Mike – 1991-92-93-94 Gumbel, Joseph – 1948-49 Gumbel, Mark – 1973-74-75 Gunn, Ron – 1960-61-62-63 Gunning, Chris – 1989-90 Gustafson, Jim – 1941 Gustafson, Brent – 1969 Gustafson, Don – 1950-51 Gustarson, Brent – 1969 Gustafson, Don – 1950-51 Gustus, Rolfe – 1962-63 Guy, Adam - 2000-01-02-03 Guy, Travis - 2002-03-04 Guzman, Mike - 2003-04-05-06

H
Haben, Charles- 1994
Hagen, Phil – 1982,84
Haggerstrand – 1903
Halderson, O. – 1939-40
Halim, Belal – 1996-97-98
Hall, J. – 1904
Hall, Jeremy - 2003-04-05 Hall, J. – 1904 Hall, Jeremy - 2003-04-05 Hall, Larry – 1958 Halloran, Patrick – 1987 Hamell, Joe – 1992 Hamilton, Jack – 1997 Hamilton, Jack – 1957 Hamilton, John – 1945 Hankins, Grover – 1595-60 Hanlon, Lee – 1955-56-57-58 Hanlon, Lee — 1955-56-57-58
Hansen, Andrew - 2007-08
Hansen, Bud — 1972
Hansen, George — 1975
Hansen, Mike - 2000-01-02-03
Hanson, David —1996-97-98
Hanson, F. 1902
Hanson, Jerry — 1972-73
Harbour — 1941
Harmston, Greg — 1990
Harr, John — 1959-60
Harrington, Bob — 1951
Harris, B. — 1939
Harris, Wilson — 1931-32
Hart, Jerry — 1948
Hart, Scott — 1992-93-94
Hartwig, Eric — 2001-02
Hastings, Tim — 1976-77-78
Hasz, Philip — 1985-86-87-88
Hatch, Jay — 1984-85
Hatchel, Chad — 1997-98-99
Hauff, Waldemar — 1961-62-63-64
Haugen, Richard — 1964-65-66-67
Haverback, Brad — 1998-99-00-01
Hay, Mack — 1997-98-99-00
Hayden, Chris — 1997-98-99-00
Hayden, Chris — 1997-98-99-00
Hayes, Forrest — 1950-51-52-53
Hayes, John — 1961 Hansen, Andrew - 2007-08

Haynes, Jim – 1992-93-94-95
Hazelett, J.J. - 2000
Hazen, Gerry – 1956
Healy, Patrick - 2000
Hecht, Calvin – 1955
Hebard, Ryan – 1995-96
Hedden, Will – 1996; 1998-99
Hedman, R. – 1934-35-36
Heider, Kenneth – 1922-23
Heidenreiter, Matt – 1990-91
Heinrich, Roy – 1968
Heinze, Matt – 1988-89-90-91
Heinze, Matt – 1988-89-90-91
Heinze, Paul – 1959-60
Hellem, Vincent – 1986-87-88-89
Heller, Jory – 1968-69-70
Hellstedt, Jon – 1959
Heneghan, Tom – 1981
Heniff, Ray – 1963
Henning, Allen – 1961-62-63-64
Henry, Ronald – 1966
Hensel, Bob – 1979
Hensler, Matt – 1991-92-93-94
Herser, Ed – 1985-86-87
Herring, Arthell – 1997-98
Herrera, Alfonso - 2008
Herstedt Avid – 1957-58-59-60 Herring, Arthell — 1997-98 Herrera, Alfonso - 2008 Herstedt, Arvid — 1957-58-59-60 Hesler, Mike — 1988-89-90-91 Hess, Danny - 2008 Hess, Phil — 1973-74 Hessenberger, Mike — 1989 Hessing, Tim — 1982-83-84 Heuck, Ernest — 1930 Hewitt, Paul — 1949 Heyvaert, Jason — 1995-96 Hilby, Danny - 2005-06-07-08 Hildner, John — 1977-78-79 Hill. Clayton - 2003 Heyvaert, Jason – 1995-96
Hilby, Danny - 2005-06-07-08
Hildner, John – 1977-78-79
Hill, Clayton - 2003
Hill, Rick – 1977-78-79
Hillebrand, Mark – 1974-75-76-77
Hilt, Bob – 1983
Hindenberg, John – 1962
Hinkle, Doug – 1987
Hinkle, Warren – 1947
Hintermeister, John–1984-85-86-87
Hinze, Cary – 1984
Hitchcock, John – 1987-88-89
Hobart, Clif – 1931-32-33
Hobart, Ryan – 1996
Hodges, Ben - 2000-01-02-03
Hodges, Denton – 1933
Hofer, Lance – 1981-82
Hoffman, Bob – 1985-86-87-88
Hofmann, Brad – 1996-97-98
Hofsteter, Steve – 1960-61-62-63
Hoglund, Paul – 1938-39-40
Holba, Brian - 1999-00-01
Holl, Brandon - 2007-08
Holland, Victor – 1919-20-21
Hollingsworth, Elbert – 1927
Hollingsworth, John – 1923-24
Holmgren, Winnie – 1919
Holmstrom, Tim – 1982-83-84-85
Holstein, Larry – 1984
Holtgrewe, Jake - 2005
Homer, John – 1986-87-88-89
Hooper, Jon - 2007-08
Hoppe, Jim – 1971-72-73
Horn, Bob – 1996-97
Horn, Wayne – 1966-67-68-69
Hornick, Paul – 1983
Horton, Bruce – 1959-60
Horton, David - 1959
Hoskins, Dick – 1959-60-61-62
Hoyer, Mark – 1963-64
Hoyt, LeRoy – 1920
Huber, Art - 1923
Hudson, Terry – 1959-60-61-62
Hoyer, Mark – 1966-67
Hull, Steve – 1971-72-73-74
Hult, Carl – 1952
Hultgren, Nick – 1975-76
Hundman, Kyle – 2008
Hunt, Dave – 1978
Hurt, Nathan – 1995
Hurd, Willie – 1975-76-77-78 Hurt, Nathan – 1995 Hurd, Willie – 1975-76-77-78

Huslander, Kenneth – 1949 Huston, Doug – 1963 Hutchinson, Jeff – 1982-83 Hutchinson, Rollo – 1928-29 Hutter, Scott – 1977-78-79 Hyde, Rick – 1991-92-93-94 Hýland – 1941 Infanger, Mark - 1989 Innes, D. – 1935 Innis, Jim – 1978-79-80 Ippolito, Tony – 1985 Irish, Jon - 2005-06 Irvine, Doug - 1978-79-80-81 Jack, Ernie - 1999
Jackson, Carey - 1989
Jackson, David - 1967-68-69
Jackson, F. - 1939-40
Jackson, Howard - 1950
Jackson, Josh - 2000
Jacobs, Aaron - 1966-67-68-69
Jacobs, Dennis - 1955
Jacobs, Justin - 2004-05-06-07
Jacobson, Ray - 1947-48-49
Jacobson, Ted - 1950
Jaeke, Harold - 1927-28-29
Jakse, Paul - 1973-74-75
Jamison, Jan - 1956-57-58-59
Jaras, Phil - 1988-89
Jaworski, Mike - 1995-96
Jensen, Don - 1962
Jensen, Don - 1962
Jensen, Nick - 2004-05
Jerdon, Julius - 1967-68
Jessup, Mark - 1980-81
Johnsen, Larry - 1988-89-90
Johnson, A. - 1903-04
Johnson, Amos - 1993-94
Johnson, Ben - 1946
Johnson, Ben - 1948 Jack, Ernie - 1999 Johnson, Amos — 1993-94 Johnson, B. — 1934 Johnson, Ben — 1946 Johnson, Bill — 1948, 49, 50, 51 Johnson, Brad — 1976-77-78 Johnson, Chip — 1984 Johnson, Clayton — 1958 Johnson, Cliff — 1920 Johnson, David — 1958-59-60-61 Johnson, David — 1958-59-60-61 Johnson, David — 1976-77-78 Johnson, E. — 1901-03-04 Johnson, E.A. — 1902-03-04 Johnson, Ernie — 1942; 1946 Johnson, Franklin — 1919 Johnson, Fred — 1962-63; 1965-66 Johnson, Gregg — 1978-79-80 Johnson, Josh — 1996-97-98-99 Johnson, Josh — 1996-97-98-99 Johnson, M. — 1902 Johnson, Matt — 1997 Johnson, Paul — 1968 Johnson, Ogden – 1922-23 Johnson, Paul – 1968 Johnson, Phil – 1956-57-58 Jonnson, Pnil – 1956-57-58 Johnson, Richard – 1952 Johnson, Rob – 1996 Johnson, Robert – 1945-46-47 Johnson, Roy – 1932-33 Johnson, Shelly – 1949-50; 1955 Johnson, Tim – 1982-83 Johnson, Tom – 1955 Johnson, William – 1952: 1954 Johnson, William – 1952; 1954 Johnson, William – 1962-63-64

Joslin, Rodney - 1963 Judd, Marc – 1976 Kahl - 1941

Kalim – 1941 Kalemba, Al – 1977-78-79-80 Kalemba, Art – 1980-81 Kalous, Kevin – 1975 Kamin, Leo – 1973 Kanke, Mike – 1998 Kapischke, Kurt – 1980-81-82-83 Karlstron, Ernest – 1945; 1947 Kapischke, Kurt — 1980-81-82-83
Karlstron, Ernest — 1945; 1947
Karlstrom, L. — 1941-42
Karlstrom, T. — 1941-42
Karr, Greg — 1968-69
Kasap, Nick — 1982-83-84
Kasap, Pete — 1980-81-82-83
Kasischke, Paul — 1996
Kastman, Ragnar — 1931-32
Keeley, John — 1985-86-87-88
Keenan, Pat — 1965-66-67
Kellett, Larry — 1974-75-76
Kelly, Gordon — 1959-60
Kelly, Matt - 1999-00-01-02
Kempe, Kenneth — 1923
Kennedy, Aaron — 1983
Kennedy, Rich — 1953
Kernan, Rob — 1995
Key, Andre — 1994
Keys, John — 1996
Kiesewetter, Joe — 1982-83-84
Killburg, James — 1986
Kilroy, Mike - 2007-08Kimball, Mark — 1990-91
King, Brian — 1984-85-86 King, Brian – 1984-85-86 King, Jim – 1995-96-97-98 King, Greg - 1981-82-83-84 King, Tommy – 1992-93-94-95 Kinney, Charles – 1956; 1958-59 Kinney, Charles – 1956; 1958-59 Kjellquist, L. – 1940 Klabunde, Ken – 1962-63-64 Klauseger, Bill - 2001-02 Kleckler, Brian – 1994 Klein, Scott - 2006-07 Kleinhans, Ben - 1999-00-01-02

Kleinhans, Ben - 1999-00-01-02 Klink, Andy - 2007-08 Kloostra, Jerry - 1963-64 Kluck, Ryan - 1998 Knanishu, Jake - 1927; 1930 Knanishu, Martin - 1926-27 Knapp, Jon - 1970-71-72-73 Knapp, Greg - 2005-06-07 Knapp, Robert - 1961 Kobbeman, Jeremy - 1997 Kocourek, Kyle - 2006-07 Koivula, Dave - 1965-66-67-68 Koivula, Steve - 1967-68-69-70 Koopman, Jeff - 2003-04-05 Koppari, Bill - 1974-75-76 Korver, Seth - 2004 Koster, Dennis - 1969-70-71-72

Koster, Dennis – 1969-70-71-72 Kotopka. Jason – 1992 Krambeck, David – 1996 Krefft, Bill - 2004-05-06

Kreiter, Kurt – 1984-85-86 Krejci, Adam - 2006-07-08 Kretzmann, Scott - 2004-05-06-07 Krull, Matt – 1984-85-86

Kruse, Craig – 1990-91-92-93 Kubiak, Bryan – 1993-94 Kuehl, Bill – 1969-70-71-72 Kula, Tom – 184-85-86-87 Kulberg, Fred - 1926 Kuperis, Jon - 1979-80-81-82

Kuzniar, Aaron - 2002-03-04-05 Kwasigroch, Jason - 2005-06-07-08

L
LaBarge, J. – 1934-35-36
LaBrie, Leo - 2000-01-02-03
LaBrie, Timothy - 2003, 05-06
Lack, Ernest – 1917
Lansu, Brain – 1990-91
Lanxon, Mark – 1986-87-88
LaRoque, Ernest – 1949-50
Larson, Arthur – 1919-20-21
Larson, C. – 1902

Larson, Charles – 1919-20-21-22 Larson, Kenneth – 1937 Larson, Kenneth – 1937 Larson, Gus – 1932-33-34-35 Larson, Mark – 1985-86-87-88 Larson, Nels –1929 Larson, Robert – 1952;54 Larson, Roger – 1967-68 Larson, Shane – 1987 Larson, W. – 1939-40-41 Larson, Willard – 1920-21-22-23 Lathrop, Robert – 1986 Lauritzen, Paul – 1952 Leatherman, Larry – 1958 Lauritzen, Paul – 1952 Leatherman, Larry – 1958 Leighton, John – 1983-84-85 Lembas, Dave – 1983 Lemke, Al – 1986; 1970-71 Lemon, Edward – 1946 Lemons, Jerry - 1959 Lenc, George – 1935-36-37-38 Lentz, Ron – 1975 Lersten, Ken – 1956; 1958-59 Lesher, Eric – 1980-81-82 Levan, Tony – 1978 Levine, Ted – 1961 Leyden, Jim - 2000 Leyden, Jim - 2000 Liljedahl, Leroy – 1945 Lilley – 1941 Liljedahl, Leroy – 1945
Lilley – 1941
Lincke, Marvin – 1921
Lindblad, C. – 1901-02
Lindblad, C. – 1901-02
Lindblad, C. – 1901-02
Lindblad, C. – 1901-02
Lindmark, Nels – 1938-39-40
Lindeman, Allen – 1946
Lindfeldt, Hal – 1932-33-34
Lindgren, D. – 1902
Lindmark, Jeff – 1988; 1990-91
Lindmark, Jeff – 1988; 1990-91
Lindmark, Steve – 1991-92-93-94
Lindstrom, Brian – 1986
Linnabray, Tom – 1955-56-57-58
Linton, Darren – 1918
Littig, Jim – 1956-57; 1959
Littig, Oren – 1918
Littig, Jim – 1956-57; 1959
Littig, Rick – 1995-96-97
Livingston, Robert – 1980-81
Locke, Greg – 1970
Lofgren, D. – 1901-02
Lofgren, G. – 1904
Lofgren, Jack – 1946-47
Loftus, Brent - 2001
Loncar, Mark – 1978-79; 1981-82
Long, Bryan – 1995-96-97
Long, Mark – 1982-83-84-85
Losby, Tom – 1979-80-81
Loucks, Chad – 1990-91
Loufek, George – 1929-30
Lovdahl, Mark – 1983-84-85-86
Loy, Conrad – 1947-48
Luckey, Scott – 1991
Lund, David – 1948-49
Lundahl, M. – 1934
Lundahl, Stuart – 1950-51-52
Lundgren, Lyman – 1955-56 Lundeen, Lyman – 1950-51 Lundgren, Clyde – 1955-56 Lundgren, Wilbert – 1946 Lynch, Billy - 2005-06-07-08

MacDonald, Tyler - 2004 Mackay, Joe - 1983-84 MacKay, Joe – 1963-64 MacKenzie, John – 1962-63; 65-66 Mackey, Rob – 1994-95 Madden. – 1941 Mago, John - 2007-08 Mago, John - 2007-08 Maher, Brendan - 1988-89-90-91 Maietta, Joseph - 1987-88 Majcina, Dale - 1977 Malito, Paul - 1986-87-88 Malmquist, Glen - 1947-48-49 Malnar, Jim - 1967-68-69 Malnar, Jim – 196/-68-69 Maloney, John – 1974-75-76 Maloney, R. – 1939-40 Mammosser, Dave – 1985 Mammosser, Jay – 1985 Mandel, Brian - 2000-01-02 Mendini, Daniel - 1959 Manning, J.J. – 1996-97 Manuel, Tony - 2000-01 Marack, Robert – 1931-32-33-34

Marchese, Jim – 1968-69 Mariano, Joe – 1997-98 Mariano, Joe – 1997-98
Markward, Dave – 1968-69-70
Maroney, Tom – 1937-38
Marquardt, Mike - 2001-02
Marsh, Leroy – 1968-69-70-71
Martin, Jason – 1992-93-94
Martin, Jimmie – 1991
Martin, Maurice – 1927-28-29-30
Martin, Robert – 1970-71-72-73
Martin, John – 1988 Martin, Maurice — 1927-28-29-30
Martin, Robert — 1970-71-72-73
Martin, John — 1988
Martinez, Bill — 1983-84-85-86
Marusarz, Joe - 2001-02-03
Marwedel, Gary — 1971-72-73-74
Masheris, Jason — 1994
Maskalunas, Eric — 1990-91-92
Mason, Billy — 1929-30
Mason, Carl — 1961-62
Massa, Duane — 1987
Matus, Mark — 1973-74-75-76
Matesevac, Ray — 1965-66
Mauritzson, Anders — 1928
Maurus, Jeff — 1965-66-67-68
Mayes, Ben — 1990
McAtee, Brandan - 2007-08
McBride, Tom — 1975-76
McCabe, Kevin — 1987-88-89-90
McCall, Herbert — 1932-33-34
McCarthy, Bill — 1990
McCarthy, David — 1996
McClean, W. — 1939
McCormick, Shane — 1983-84-85-86
McCoy, Doug — 1980-81-82-83
McCullough, Zachary - 2008
McDowell, Jeff - 2003-04-05-06
McFarland, Kris — 2006
McGee, Tim — 1992
McGhee, Mike — 1984
McGilliard, Micth - 2008 McGee, Tim – 1992 McGhee, Mike – 1984 McGilliard, Micth - 2008 McGinnis, Ryan - 2005-06-07 McGlaughlin, Fred – 1952 McGough, Stephen - 2008 McIntire, Tom - 2003-04-05 McIntyre, Brian - 1999-00-01-02 McKanna, Donald – 1949 McKinzie, Gerald – 1955-56 McLaughlin, Clayton - 2002-03-04-05 McMahon, Pat – 1981
McMahon, Pat – 1981
McMurray, Steve – 1975
McNulty, Ryan – 1994
McPeek, Kraig – 1997-98-99-00
McPherson, Jim – 1980-81
McWhinney, Lester– 1928-30-31-32
Mencarini, Matt - 2007-08
Mendini, Daniel - 1959
Meinschein, John – 1970
Melow, Gilbert – 1946
Memeti, Jeff – 1991-92
Meneghetti, Mark – 1975-76-77
Metcalf, Bob – 1975-76-77-78
Mettler, Harry – 1927
Mertz, M. – 1940
Metz, Bob – 1938-39-40
Meskan, Chris – 1995-96-97-98 Meskan, Chris – 1935-39-40 Meskan, Chris – 1995-96-97-98 Meyer, Eric - 2007-08 Meyer, Heath – 1987-88-89-90 Meyer, Mark – 1991-92-93-94 Meyer, Mark – 1991-92-93-94 Meyers, Evan – 1970 Michalczewski, Mark – 1976-77 Miers, Jack – 1946 Miljus, Robert – 1952-53-54 Miller, Allen – 1934-35-36-37 Miller, Andrew – 1950; 1953-54-55 Miller, Dave – 1969-70-71 Miller, David – 1995 Miller, Irving - 1959 Miller, Jason – 1997

Miller, Jerome – 1924; 1926-27 Miller, Kevin – 1975

Miller, Todd — 1979-80-81-82 Miller, Todd — 1979-80-81-82 Miller, Tom — 1972-73 Minch, Kevin — 1977-78-79 Minniti, Joe — 1988-89-90-91 Mitchell, Bill — 1982

Miller, Mike – 1971 Miller, Mike – 1994-95

Johnston, Martin — 1923-24; 26-27 Johnston, Tony — 1982-83-84 Jones, Bob — 1953 Jones, John — 1938-39 Jones, Luke - 1999

Jones, Preston - 2005-06-07-08 Joslin, Matt – 1990-91

Johnsson, Dave – 1951-52 Johnston, Brandon - 2004-05 Johnston, Jeremiah - 1999 Johnston, Luke - 1999

Mitton, Bill - 1952 Mnichowicz, Bernie – 1962-63-64-65 Moe, John – 1931 Moe, John – 1931 Moffat, Scott – 1974 Molnar, Jim – 1974 Monier, Brad - 2005-06-07-08 Moore, Ben – 1992 Moravec, Harry – 1963-64-65-66 Morgan, Dale – 1966-67-68 Morrell, Thomas – 1930 Morris, Larry – 1965 Morton, Don – 1966-67-68 Morton, Doug – 1966-67 Morton, Nate – 1992-93 Morton, Peter – 1975 Moses, Larry – 1963 Morton, Peter – 1975
Moses, Larry – 1963
Moss, Stan – 1998
Mueller, Mike - 1999-00-01
Mueller, Pete – 1989
Mueller, Steve – 1989
Muhammed, Luqman - 2000
Murphy, Charles – 1971
Murray, Craig - 2000-01-02
Murrens, Tom – 1976-77
Murry, Chad – 1993-94-95-96
Musgrove, Rolen – 1926-27
Mushinsky, Ron – 1966
Myers, Rick - 2004
Mzhickteno, Jim – 1982

Nache, Val – 1961-62 Nagel, Ron – 1979-80 Nagel, Kon – 19/9-80 Navarro, Anthony – 1998 Necastro, Butch – 1975-76-77 Nelson, Ben – 1996-97-98-99 Nelson, Don – 1959-60-61-62 Nelson, Ed – 1919 Nelson, Fred – 1958-59 Nelson, George – 1936-37 Nelson, Ed – 1919
Nelson, Fred – 1958-59
Nelson, George – 1926-27
Nelson, Grover – 1947
Nelson, Jim – 1952
Nelson, John – 1938-39-40
Nelson, John – 1948-49; 1951
Nelson, Len – 1947-48-49-50
Nelson, Ron – 1981, 1983-84
Netznik, Phil – 1996-97-98-99
Neumann, Jason – 1997
Neville, William – 1996
Newstrom, W. – 1904
Nicklas, Jeff – 1980-81-82-83
Nielsen, Rick – 1984
Nieman, Herb – 1958
Nilsson, Gunnar – 1966
Nixon, Jordan – 1988-89-90-91
Nogal, Vaughn – 1918
Nordgren, Maurice – 1917
Nordstrom, O.L. – 1903
Norton, Curt – 1921
Novak, W. – 1940
Nunnally, Marshall – 1967-68-69-70
Nyberg, Ken – 1946-47-48-49
Nye, Steve – 1981-82
Nystrom, R. – 1939-40

Oakleaf, Sam – 1933-34-35-36 Oaks, Mark – 1972 Oaks, William – 1946-47-48-49 Oberg, E. – 1903-04 Oberlin, Dave – 1955 O'Brien, Bill – 1991-92-93-94 Ogan, Jim – 1966-67-68 Oien, Charles – 1975-76 Okerman – 1941 Olander, Gilbert – 1990-91 Olmstead, Jack – 1949-50-51 Olmstead, Jerry – 1951-52 Olsen, Lonnie – 1941; 1946 Olson, Al - 1959 Olson, Bob – 1973-74-75 Olson, Emerald – 1927-28 Olson, Bub – 1973-74-73 Olson, Emerald – 1927-28 Olson, Jim – 1984-85-86-87 Olson, Larry – 1931 Olson, Raymond – 1929-30 Olson, Ryan - 1999-00

Olsson, Thor – 1926 Olufs, Richard – 1947 O'Neal, Rockey – 1976 O'Neil, John - 2001-02 O'Rourke, Kevin – 1985 O'Rourke, Mike – 1980-81 O'Rourke, Mike – 1966-67-68 O'Shea, Brian – 1980 Osborne, Lee – 1956; 1961 Ossian, Bob – 1954-55

Ostrom, Meredith - 1948-49 Palm, Arthur – 1921-22-23 Palmer, Edward – 1918-19 Palmer, Reuben – 1919 Papke, Rick – 1987-88-89-90 Parke, Jake - 2006-07-08 Papke, Rick — 1987-88-89-90
Parke, Jake - 2006-07-08
Parson, Herbert — 1930-31-32-33
Parsons, Jeramy — 1991-92-93
Parsons, Tom — 1954-55
Pasquini, Dominic — 1992-93-94-95
Patchell, S. — 1934-35-36; 1938
Patterson, Josh - 2003-04-05-06
Paulin, Bob - 1999-00-01-02
Paulson, Dennis — 1965-66
Pautz, Matt - 2007-08
Payton, Ed — 1958
Pearce, Ron — 1967
Pearson, Reuben — 1921,23
Peart, Jordan - 2008
Peck, Nick — 1998
Pecs, Jeff — 1998
Pecs, Jeff — 1998
Pecs, Jeff — 1998
Person, Raw — 1979-80-81-82
Penney, Jay — 1980-81-82-83
Perrone, Mark — 1990-91
Perry, Steve — 1956-57-58-59
Perschnick, Curt - 2007-08
Persino, John — 1996-97
Petersen, C. — 1901
Peterson, Bob — 1956-57-58
Perserson, Charles — 1952-53-54-55 Petersen, H. – 1901 Peterson, Bob – 1956-57-58 Peterson, Charles – 1952-53-54-55 Peterson, C. – 1942; 1946 Peterson, Carl – 1918, 1920 Peterson, Ed – 1961-62 Peterson, Erhart – 1919-20-21 Peterson, Jim – 1955 Peterson, Kenneth – 1930-31-32-33 Peterson, Howard — 1937-38-39
Peterson, Jim — 1955
Peterson, Kenneth —1930-31-32-33
Peterson, Max — 1958-59-60
Peterson, Mick — 1971-72-73
Peterson, Oliver — 1921-22
Peterson, Roger — 1920-21
Petropolos, Jim — 1983
Pettyplace, Allan — 1961
Phelan, Mike — 1972
Phelps, Jeff — 1981
Phillips, John — 1996-97-98-99
Piehl, Greg — 1980
Pillard, Jacob — 2000
Podulka, Tim — 2005-06-07-08
Polic, Gary — 1977-78-79
Pontikas, N. — 1939-40-41
Posewick, Tim — 1991-92
Pothast, Ben — 1980-81-82-83
Potter, C. — 1934-35-36
Potter, F. — 1934-35-36
Potter, Jeff — 1984
Pottinger, Brian —1987-88-89-91
Poulton, Dave — 1977
Powell, Jason — 1990
Powers, Steve — 1980-81-82-83
Powless, Lloyd — 1962-63
Presecky, Michael — 1986-87-88-89 Powless, Lloyd – 1962-63 Preo, Art – 1963 Presecky, Michael – 1986-87-88-89 Pretzlaff, Jeff – 1996-97-98 Price, Brad – 1984-85-86 Price, Shawn – 1992 Probizanski, Carl – 1959-60 Prosia, , Phil - 2008 Proteau, Robert – 1950-51-52

Proceau, Robert – 1930-3 Puccini, Roy - 1962 Pugh, Tom – 1968-69-70 Pullara, Mark – 1996 Puls, Jim – 1977 Purcell, Jeff - 2003-04

Purn, O. – 1903-04 Purn, Robert – 1946 Putman, John – 1985-86

Quain, Andrew - 2002-03-04-05 Quinlan, John - 2001-02-03

R
Rahmquist — 1903
Raiser, Doug — 1992-93-94-95
Rakestraw, Dan — 1995
Ramser, Eugene — 1946
Randall, Alan — 1963-64
Randolph, Mike — 2005-06
Randolph, Paul — 1917
Ranvestel, Anthony—1995-96-97-98
Rashid, Paul — 1983-84
Rasmussen, Peter — 2008
Rauch, Christopher — 1988-87
Rawhoof, Don — 1970-71-72
Reade, Barry — 1987-88-89-90
Reade, Kyle — 2001-02
Reade, Mark — 1991-92
Reardon, Marty — 1977
Redstrom, Raoul — 1917
Reed, Bart — 1997-98-99-00
Reed, Sonny — 1951
Refner, Ken — 1977-78
Regnier, Doug — 1992
Rehr, Charles — 1931-32-33-34
Reifl, Scott — 1980-81-82-83
Reiff, Bruce — 1974
Reilly, Cullan — 2003
Renn, Gary — 1974-75
Reiselt, Richard — 1961-62-63-64
Remegi, Mario — 1972-73
Remy, Dan — 1952
Reoch, Matt — 2006
Requet, Dave — 1973; 75
Richards, W. — 1934-35
Richardson, Ryne — 2003-04
Ricketts, Mike — 1984-85-86-87 Richards, W. – 1934-35
Richardson, Ryne - 2003-04
Ricketts, Marlon – 1987
Ricketts, Mike – 1984-85-86-87
Riefe, Delmar – 1945
Rinck, W. – 1941-42
Roach, Todd – 1988
Robbins, Fairrol – 1957-58
Robinson, Leon – 1919-20
Robison, Troy - 1999
Roche, Bob – 1984
Rodgers, Dave – 1995
Roe, Matt - 2002-03-04-05
Rogala, Mike – 1977
Rogenski, Felix – 1932-33-34-35
Rogers, Jim – 1957-58
Rokis, Anthony - 2004-05
Romence, Art – 1961
Roos, Don – 1951-52
Roos, Perry – 1946-47-48-49
Rosello, Marc – 1989-90-91-92
Roseman, Curt – 1961-62
Rosencranz, Frank – 1921
Rosenquist, Wallace – 1937-38-39
Rosner, Mike – 1979
Ross. James – 1998 Rosenquist, Wallace – 1937-38-3 Rosner, Mike – 1979 Ross, James – 1998 Rosset, Andrew - 2007-08 Rostick, Osie – 1953; 1957 Rourke, Thomas – 1966 Rowan, Matt - 2004 Rucinski, Dave – 1977 Rucker, Willie – 1975-76-77-78 Rufolo, Dennis – 1995-96; 1998 Rugg, Larry – 1988-89-90 Russell, Casey - 2006-07-08 Russell, Robert – 1949-50-51 Russ, Clarence – 1920 Rutherford, Dustin - 2000 Rutherford, Dustin - 2000 Ryan, Ed – 1978-79-80 Ryan, Jim – 1989-90-91-92

Sale, Josh – 1993-94 Sally, Chris – 1997-98-99-00 Sally, Dave - 2007-08 Salzmann, Harry – 1927

Sanchez, Mike – 1991 Sandberg, Rudolf – 1945 Sandercock, Daye – 1982-83-84-85 Sanders, Jay – 1995
Sanders, Jay – 1995
Sanders, Kirk – 1984-85; 1990
Sanders, Steve – 1982-83-84-85
Sandquist, Al – 1954
Sandstrom, Robert –1927-28-29-30
Sandstrom, Marty – 1955-56
Sanford, Jamael – 1996-97-98
Saenger, Robert – 1949-50
Savarese, Frank – 1964-65-66
Saviano, Ron – 1959-60
Sax, Jordan – 1995
Scarpinato, Jeff – 1981-82-83-84
Scianna, Joe – 1993-94-95
Schaller, Dan – 1992
Schaults, Tom – 2004-05
Schertz, Dave – 1974-75-76-77
Schertz, Phil – 1977
Scheuerman, Clifford – 1932-33-34
Scheuerman, Milt – 1922-23-24
Schick, Mark – 1978-79-80
Schiller, Jerry – 1950-51-52-53
Schleuter, Richard – 1964
Schloneger, Tim – 1995-96-97-98
Schlueter, Dean – 1977-78
Schmulbach, Jeff – 1993-94-95
Schmulbach, Jeff – 1993-94-95
Schmulbach, Jeff – 1996-97-98-99
Schnack, Drew – 1968-69-70
Schnarre, Mark – 1987-88
Schneider, Carl – 1972-73-74
Schoenhard, Jamey - 2001-02-03
Schoon, Brian - 2005-06-07
Schriefer, Herbert – 1946
Schroeder, John – 1930-31-32-33
Schroeder, John – 1930-31-32-33
Schroeder, Nate – 1991-92-93-94
Schroeder, Rich – 1989-90-91
Schryver, Clinton – 1947-48
Schryver, Eugene – 1949
Schutt, Dave – 1981
Schweinberger, Dale – 1955
Schweitzer, Andrew - 2006-07-08
Scott, Kevin – 1977-78
Scudder, Pat – 1981-82
Seaholm, Gary – 1967
Seastone, John – 1988
Sebby, Jon - 2004-05-06
Sederlund, Harold – 1923-24 Sellers, Geno – 1984 Sellers, Trenton – 1986-88-89-90 Serenius, Arnold – 1924 Sersig, Jack – 1945 Serenius, Arnold – 1924
Sersig, Jack – 1945
Sessions, Adam – 1996
Setchell, Aaron – 2006-07-08
Severns, Douglas – 1986-87-88
Severns, Mike – 1966-67-68-69
Sextonson, Eric – 1993
Shafer. Walter – 1923
Shank, Gary – 1973-74
Sharpe - 1941
Shaw, Larry – 1975
Shaw, Mike – 1993
Shaw, Richard – 1963
Shaw, Richard – 1963
Shaw, Robert – 1938-39
Shea, Travis – 2003-04-05
Sheldon, J.D. – 1999-00-01-02
Shipley, Mike – 1967-68
Shirley, Jeff – 1978-79-80
Sibley, Walter – 1995
Sievert, Bud – 2008
Sikorski, Matt – 2002-03-04
Simpsen, Kyle – 2003-04-05-06
Simonson, Wayne – 1946-47-48-49
Sipka, Stan – 1997-98
Singbush, Norm – 1982-83-84
Sipich, Joe – 1993-94-95-96
Sisk, Ben – 2006-07
Skole, Jack – 1988-89-90-91
Slavish, Mike – 1980
Slette, Mark – 2005-06-07

Slette, Rob - 2003-04-05 Siette, Rob - 2003-04-05 Smijel, Bill - 2005 Smiley, Don - 1932-33-34-35 Smith, Craig - 1999-00-01 Smith, Dale - 1987-88-89 Smith, Dick - 1959-60 Smith, Eric - 2005-06-07-08 Smith, Jeremy - 2007-08 Smith, Ryan – 1990 Smith, W. – 1938-39 Smutka, M. – 1935 Snider, Jake - 2006-07-08 Snively, Dan – 1929-30 Snyder, Bill - 1954 Snyder, Ron – 1972-73-74 Soderstrom, Walter–1949-50-51-52 Solomonson, Carl – 1921 Somerville, Jim – 1994-95-96-97 Somerville, Jim – 1994-95-96-9: Sommer, Le Roy – 1949
Soper, Bruce – 1961-62-63-64
Southern, Joel – 1992-93
Southern, Ryan – 1993-94-95
Spahr, Robert – 1926
Speed, Olin – 1951
Spencer, Rick – 1970-71-72-73
Spinelli, Marco - 2003
Splawski, Dennis – 1967-68-69
Splawski, Tom – 1968; 1971
Splinter, Lester – 1932
Spoor, Zachary - 2008
Sprungman, Mike – 1982
Staddon, Dave – 1962 Staddon, Dave – 1962 Stainbrook, Joel - 2001-02-03 Staneck, Don - 1957 Starietk, DOII – 195/ Starenko, Drew – 1979-80 Steinhart, Anton - 2003 Stelling, Doug – 1970 Stiers, Logan – 1968 Stime, Steve – 1978 Stockton, John – 1948 Stockton, John – 1976-77-78-79 Stoltz, David - 2003-04 Stone, John – 1946 Stone, Lester – 1931-32 Stone, T. – 1942 Stoodley, Matt – 1993-94-95-96 Stopoulos, Lee – 1957-58-59-60 Storm, Peter – 1950-51-52 Stormont, Steve – 1973-74
Stortz, Bryan – 1996; 1998-99
Strand, Harold – 1936
Strand, Jeff – 1988-89-90
Strieker, Mike – 1979-80
Stritzel, Doug – 1989
Strobbe, Marc – 1994-95; 1997-98
Strohkarck, Frank – 1928-29
Stromberg, Bob – 1950-51
Studer, Chris - 2003-04-05-06
Sturek, Jeff - 2001-02-03-04
Sturek, Mike – 1976-77-78
Sturtevant, John - 2003
Stuteville, Bill – 1966-67
Sullivan, Thomas – 1959-60
Sundeen, Karl – 1933
Sundquist, Doug – 1978-79 Stormont, Steve - 1973-74 Sundquist, Doug – 1978-79 Sutchar, Averill - 2004 Sutchar, Averill - 2004 Sutherland, Don - 1976-77 Sutherland, John - 1954-55-56-57 Swanson, A.B. - 1903-04 Swanson, Carl - 1917 Swanson, Clarence - 1926-27 Swanson, Erwin - 1946 Swanson, Jack - 1954-55 Swanson, Roy - 1928-29 Swanson, W. - 1939-40-41 Swanson, Wallace - 1918-19-20-21 Swanson, W. – 1939-40-41 Swanson, Wallace – 1918-19-20-21 Swedberg – 1941-42 Swenson, Birger – 1923 Swenson, Philip – 1946 Swinson, Kent – 1973-74-75 Swords, Trent – 1988 Szatkiewicz, Matt – 1984-85-86 Szpejnowski, Steve - 2001-02-03-04

**T** Tait, John – 1950-51

Tallman, Bill – 1995 Tangorra, Mike – 1935-36-37-38 Tarran, Chris – 1970-71-72-73 Tasch, Ray – 1974 Tate, Travis – 2004-05 Taylor, Mike – 1991-92-93-94 Tazic, Mike – 1995 Temple, Travis - 2001-03-04-05 Tennant, Michael - 1986-87 Terwilliger, Paul - 1968-69-70 Tessiatore, Tom - 1965-66-67-68 Texer, Ted - 1959-60-61 Theis, Ed - 1988-89 Thoman, Clarence - 1929-30-31 Thomas, Roger - 1966-67 Thompson, Charles - 1973-74-75 Thompson, Joe - 1973-74-75-76 Thompson, Kelan - 2002-03-04 Thompson, Kurt - 1980-81-82-83 Thompson, Ward - 1960-61-62-63 Thomson, Lynn - 1983-84-85-86 Thomson, Ken - 1962-63-64-65 Thornton, Roland - 2001-02-03 Temple, Travis - 2001-03-04-05 Thomson, Ken – 1962-63-64-65 Thornton, Roland - 2001-02-03 Thorseon, Edward – 1926-27 Thrasher, Jeremy – 1998 Tillman, Craig – 1971-72-73-74 Tillman, Ken – 1952-53 Timmerman, Fred – 1959-60 Timmons, Chris – 1994-95-96 Tingle, Tom – 1957; 1959-60-61 Toboja, Kevin – 1987-88-89 Tolley, Rod – 1975-76-77-78 Tolnai, Joe – 1995-96-97 Tomaseski, Keith – 1946 Tomasiewicz, Joe – 1966-67-68-6 Tomaseski, Kettri – 1946 Tomasiewicz, Joe – 1966-67-68-69 Tomczak, Joe – 1998-99 Tongue, Jim - 2006-07-08 Toppert, Jim – 1990-91-92-93 Torell, E. – 1901 Tornquist, Don – 1953-54 Iornquist, Don – 1953-54
Tornquist, Leroy – 1958
Torri, Dave – 1984-85-86-87
Tracey, Kevin - 2007
Tracey, Tom – 1975-76-77
Travis, Tim – 1996-97
Tritt, Ethan – 1998-99
Triveri, Jim - 1999-00-01
Tilcker Mike – 1987-88-89 Iriveri, Jim - 1999-00-01
Tucker, Mike - 1987-88-89
Tumilty, Jim - 1996
Tumilty, Scott - 1992-93-94-95
Tune, Jim - 1961-62
Turner, George - 1927-28
Turner, Reginald - 1971-72-73
Tweed, Mike - 1992-93-94

U Udden, J.A. – 1902-03 Ungaro, Corey – 1997-98-99-00 Unger, Chuck – 1978-79

V
Valkner, Ed – 1987-88-89-90
Van, Willie – 1969-70-71-72
Van De Velde, Pat – 1984-85
Van Sickle, Chris – 1971-72-73-74
VanWetzinga, Rich – 1970-71
Vanwetzinga, Rusty – 1992-93-94-95
Vanderlinden, Chuck – 1975
Vanderlynden, Dave – 1959-60

95
Vanderlinden, Chuck – 1975
VanderMolen, Dave – 1959-60
Vanwinkle. Greg – 1974-72-73
Velasquez, George – 1982-83-84
Venegoni, David - 2008
Verhoecks, Tom – 1959-60
Vermeire, Joseph – 1966
Vernon, Pete – 1980-81-82
Vespa, Steve – 1998
Verhelst, Jon - 2005-06-07
Viehweg, Dennis – 1984-85-86-87
Viehweg, Mark – 1977-78-79-80
Viner, Jacob – 1923
Voellinger, Jerry – 1946
Vroman, Eric – 1989-90-91

W Wagner – 1941 Wagner, Jason - 2008

Wagner, Michael – 1988-89-90-91 Walas, Bob – 1971-72-73 Walberg, Ralph – 1949 Walheim, Gary – 1953 Walker, Harlan – 1979-80-81 Wallace, Greg – 1985-86-87 Waller, Fred – 1980 Walls, William – 1973 Walsh, John – 1979 Walt, Ted – 1969-70 Walsh, John — 1979
Walt, Ted — 1969-70
Walter, Ron — 1963-64-65-66
Walters, Bob — 1959-60
Walters, Terry — 1998-99-00-01
Walther, Robert — 1948
Wanless, Mark — 1987-88-89-90
Wareham, Lewis — 1926
Watkins, Jeff — 1988-89-90
Watts, Mark — 1970-71-72-73
Weber, Dan — 1980
Weber, Greg — 1990-91-92-93
Weber, Jack — 1938
Weber, Matt — 2001-03-04
Weerda, James — 1998-99-00
Weglarz, Frank — 2003-04-05-06
Wegley, Brian — 1984-85-86
Weidner, Randy — 1984-85-86-87
Weigle, Chad — 1998-99-00-01
Weisberg, Ira — 1963, 66
Weldon, James — 1970-71-72-73
Welgat, Eric — 1984-85-86-87
Wellborn, Paul — 1992-93-94
Weller, Jeffery — 1985-86-87-88
Wendell, Brad — 2000-01-02-03
Werner, Jesse — 1957
Werner, Kevin — 1987; 1989-90
Wesbey, George — 1950-51
Wesbey, George — 1931
West, Ray — 1937-38
Westemeyer, Blaine — 2006-07-08 Westemeyer, Barry-1985-88-89-90 Westemeyer, Blaine - 2006-07-08 Westemeyer, Bradd – 1991 Westerlund, Mahlon – 1928-29 Westerlund, Manion — 1928-29
Westerly, Blair - 2001-02-03-04
Westerman, Troy — 1983-84-85-86
Whalen, Arthur — 1947-48-49-50
Whalen, Kurt — 1993-94-95-96
Whan, Jack — 1951-52-53-54
Wheeker, Jim — 1978-79
Wheeler, Joe — 1981-82-83-84
Wheeler, John — 1973-74-75
Wheeler, Phil — 1970-71-72-73
Wheeler, Sam - 2003
White, Kevin — 1990
White, Jesse - 2007
White, Jesse - 2007
White, John — 1970
Whiteside, Bob — 1991-92-93-94
Whiteside, Dale — 1952
Whiting, Fred — 1959-60-61-62
Wickenhauser, Cody - 2008
Wickstrom, Earle — 1917-18-19-20
Widdop, Jeff — 1984-85
Wiggins, Charles — 1993
Wiggins, Mario — 1989-90
Wikoff, Hudson - 2006-07-08
Wilkens, Tom — 1977-78-79
Wilkins, Bill — 1958
Williams, Dave - 1991-92-93-94
Williams, Tayares - 2004 Westerly, Blair - 2001-02-03-04 Wilkins, Bill – 1958
Williams, Dave - 1991-92-93-94
Williams, Tavares - 2004
Williams, Tim - 1999-00-01-02
Williams, Wes – 1977-78-79
Wilson, Carl – 1921-22
Wilson, Harry – 1945
Wilson, Jerry – 1972
Wilson, Paul – 1965
Wilson, Zack – 1992-93-94-95
Wilson, Zack – 1992-93-94-95
Wilson, George – 1947 Winson, Zack – 1992-93-94-95 Wimmer, George – 1947 Winckler, Joe – 1969 Wind, Leslie – 1924 Wingrad, Ken – 1965-66-67-68 Winquist, Jared - 2001 Winston, David - 2004-05-06 Wojtkiewicz, Craig - 2002-03-04 Wojtkiewicz, Kevin – 1995-96-97 Wolucka, Stan – 1972 Wood, Bill – 1942 Wood, Cliff – 1953-54-55

Wood, Maynard – 1921 Wood, Robert - 2007-08 Woodworth, Matt - 2001-02 Woolridge, Robert – 1983-84-85 Wooten, Bradley – 1985-86-87-88 Workman, Rob – 1994 Wroble, Jason - 1999 Wynn, Earl – 1930

Y
Yaspelkis, Ben – 1957-58
Yemm, Greg – 1974-75-76-77
Yeoh, Ken – 1996
Young, Bobby - 2007-08
Young, Eric – 1989
Young, Ken – 1961; 1963-64
Young, Paul – 1989-90-91
Youngbauer, Joe - 2004-05-06
Youngberg, Arlyn – 1950-51
Youngberg, Dick – 1951
Youngblood, Cecil – 1972-73-74-75
Youngquist, Karl – 1989-90-91-92
Yonke, Pete – 1981
Yuhas, Dan – 1980-81

Zajicek, Jim – 1991-92 Zeifert, Mike - 2002-03-04-05 Zeleznik, Brian – 1996 Zemke, David - 2000-01-02-03 Zentner, Bill – 1994-95 Zerkle, Tim - 1959 Zick, Kyle - 2001-02-03 Zielke, Kevin – 1988-89-90 Zimmerman, David – 1990 Zoran, Mark – 1976-77-78

## **AUGUSTANA VIKINGS YEAR-BY-YEAR RECORDS**

ALL TIME RECORD: In 95 seasons of football, Augustana has compiled an overall record of 507-272-29 for a winning percentage of .645, which ranks the Vikings sixth among all the NCAA Division III teams.

|                           |                                | _   | sixth among all the NCAA Division III  |                   |                | 0.4.0                                  | 5.15.1                   |                                      |  |                                  |
|---------------------------|--------------------------------|---|--|-------------------|----------------|--|--------------------------|--------------------------------------|--|----------------------------------|
| <b>YEAR</b><br>1893       | <b>W-L-T</b><br>2-1-0          | COACH   | CAPTAINS   | 1991<br>1992      |                | 8-1-0<br>6-3-0                         | Bob Reade<br>Bob Reade   | George Ar                            | er, Jack Skole, Jan<br>nnang, Brian Dunk<br>arl Youngquist             |                                  |
| 1901                      | 1-1-0<br>0 No Footbal<br>0-2-0 | I   |  | 1993<br>1994      |                | 7-2-0<br>8-2-0                         | Bob Reade<br>Bob Reade   | Steve Line<br>Steve Line             | lmark, Greg Web<br>Imark, Tim Beagle                                   |                                  |
| 1902<br>1903              | 2-2-0<br>2-3-0                 |   |  | 1995              |                | 6-3-0                                  | Tom Schmulba             |                                      | ng, Scott Tumilty,   | Rusty Van                        |
| 1904<br>1905-1916<br>1917 | 4-2-1<br>5 No Footbal<br>3-2-0 | l<br>Ted Davenport                              | Laurence Eckstrom, Paul Randolph   | 1996<br>1997      |                | 5-4-0<br>7-2-0                         | Tom Schmulb              | ach Ryan Carp<br>ach Iim Some        | Doug Raiser<br>benter, Spencer Da<br>rville, Kevin Dajka               | vis, Chad Murry                  |
| 1918<br>1919              | 3-1-0<br>3-1-0                 | Leo Liitt<br>Art Swedberg                       | Ralph Bengston<br>W.A. Anderson  | 1998              |                | 7-2-0                                  |                          | Behringer,                           | Zach Bartels<br>ka, Brian Gosnell,                                     |                                  |
| 1920<br>1921              | 6-1-1<br>4-3-0                 | Art Swedberg<br>Art Swedberg                    | Wallie Swanson<br>Charles Larson   | 1999              |                | 9-2-0                                  | Tom Schmulba             |                                      | dwin, Ben Nelson,  | Phil Netznik,                    |
| 1922<br>1923<br>1924      | 1-8-0<br>3-4-0<br>2-7-0        | Art Swedberg<br>Wally Swanson                   | Carl Wilson<br>Willard Larson<br>Milt Scheurman                                    | 2000<br>2001      | 1              | 7-3-0<br>10-2-0                        | Jim Barnes<br>Jim Barnes | Joe Schmi<br>Mackenzie               | ulbach<br>e Hay, Chris Sally<br>win, Brad Haverba                      | ack                              |
| 1925<br>1926              | 3-4-1<br>5-2-1                 | Wally Swanson<br>Carl Peterson<br>Carl Peterson | Ephraim Erickson<br>Melford Anderson   | 2001              |                | 7-2-0                                  | Jim Barnes               | J.D. Sheld                           | on, Jim Triveri<br>win, J.D. Sheldon,                                  |                                  |
| 1927<br>1928              | 2-5-0<br>7-1-0                 | Carl Peterson<br>H.V. Almquist                  | Ed "Hooty" Thorson<br>Hugo "Ox" Alvine   | 2003              |                | 7-3-0                                  | Jim Barnes               | Tim Willia<br>Mike Hans              | ms<br>sen, Brad Wendell  | ,                                |
| 1929<br>1930              | 3-4-1<br>4-3-0                 | H.V. Almquist<br>H.V. Almquist                  | Maurice Martin<br>William Mason  | 2004              |                | 7-3-0                                  | Jim Barnes               | Jeff Purce                           | , Mike Brasile<br>II, Blair Westerly, I                                | Beau Biagi,                      |
| 1931<br>1932<br>1933      | 5-2-2<br>6-0-2<br>7-1-1        | H.V. Almquist H.V. Almquist                     | LeRoy Brissman Lester McWhinney  | 2005              |                | 10-2-0                                 | Jim Barnes               | Steve Szp<br>Matt Roe,<br>Chris Stud | Mike Zeifert, Jere   | my Hall,                         |
| 1933<br>1934<br>1935      | 9-0-0<br>5-3-0                 | H.V. Almquist<br>H.V. Almquist<br>H.V. Almquist | John Schroeder<br>Bob Marak, Herb McCall<br>Gus Larson, Felix Rogenski             | 2006<br>2007      |                | 7-3-0<br>5-5-0                         | Jim Barnes<br>Jim Barnes | Mike Guzr                            | nan, Joe Youngba<br>ier, Ryan McGinnis                                 |                                  |
| 1936<br>1937              | 4-5-0<br>6-2-1                 | H.V. Almquist<br>H.V. Almquist                  | Sam Oakleaf<br>William Bohamn  | 2008              |                | 7-3-0                                  | Jim Barnes               | Scott Kret                           | zmann, Justin Jac<br>er, Billy Lynch, Tim                              | obs                              |
| 1938<br>1939              | 3-4-1<br>4-4-0                 | H.V. Almquist<br>H.V. Almquist                  | Mike Tangorra, George Lenc<br>Bob Christ   |                   |                |  |                          | Breiser                              |  |                                  |
| 1940<br>1941<br>1942      | 4-2-2<br>1-6-1<br>7-1-0        | H.V. Almquist<br>John Briley<br>John Briley     | John Nelson<br>Bill Carlstrom<br>Byron Swedberg                                    | ΔΙΙ               | GU             | STANA                                  | 150 YAI                  | D RUSI                               | HING GAM   | IFS                              |
| 1943                      | No Footbal                     | l '   | byron sweaberg   |                   |                |  |                          |                                      |  |                                  |
| 1944<br>1945              | No Footbal<br>1-3-0            | L.C. Brissman                                   | Delmar Riefe   | YDS<br>342        | 41<br>44       | PLAYER<br>Matt Roe                     |                          | PONENT<br>neaton                     | SITE<br>Rock Island, IL  | DATE<br>11/13/04                 |
| 1946                      | 3-5-0                          | John Briley                                     | Enfrid Johnson   | 300               | 38             | Joe Thomps                             |                          | rthage                               | Kenosha, WI  | 11/15/75                         |
| 1947<br>1948              | 4-2-2<br>4-3-1                 | A.J. Stolfa<br>A.J. Stolfa                      | Bill Oaks<br>Bill Oaks   | 275<br>261        | 40<br>17       | Joe Thomps<br>Brad Price               |                          | neaton<br>pe                         | Rock Island, IL<br>Holland, MI   | 11/02/74<br>11/22/86             |
| 1949                      | 6-2-0                          | A.J. Stolfa                                     | Bill Oaks  | 226               | 29             | Joe Thomps                             | son Ca                   | rroll                                | Waukesha, WI   | 10/30/76                         |
| 1950                      | 2-6-0                          | Oliver Olson                                    | Art Whalen   | 224               | 40             | Joe Thomp                              |                          | nois Wesleyan                        |  | 11/08/75                         |
| 1951                      | 3-4-4                          | Vince Lundeen                                   | Kent Buikema   | 222               | 19             | Dennis Frai                            |                          | rth Central                          | Naperville, IL   | 10/31/87                         |
| 1952                      | 3-5-0                          | Vince Lundeen                                   | Jerry Schiller   | 220<br>208        | 30<br>24       | Mike Guzma                             |                          | ntral                                | Rock Island, IL  | 09/03/05                         |
| 1953                      | 5-4-0                          | Vince Lundeen                                   | Jerry Schiller   | 203               | 17             | Joe Thomps<br>John Coy                 |                          | rth Park<br>ke Forest                | Rock Island, IL<br>Lake Forest, IL                                     | 10/19/74<br>10/27/62             |
| 1954                      | 3-5-0                          | Vince Lundeen                                   | Chris Devona   | 201               | 17             | J.J. McDow                             |                          | rth Park                             | Chicago, IL  | 10/02/04                         |
| 1955                      | 2-6-0                          | Vince Lundeen                                   | Charlie Peterson   | 199               | 16             | Scott Tumil                            |                          | rian                                 | Adrian, MI   | 09/23/95                         |
| 1956                      | 1-7-0                          | Vince Lundeen                                   | Clyde Lundgren   | 197               | 14             | Scott Tumil                            | ty Ca                    | rthage                               | Kenosha, WI  | 11/07/92                         |
| 1957                      | 4-4-0                          | Vince Lundeen                                   | Harvey Fladeland, John Sutherland  | 191               | 17             | Scott Tumil                            |                          | V-Platteville                        | Rock Island, IL  | 09/10/94                         |
| 1958                      | 2-6-0                          | Vince Lundeen                                   | Tom Linnabary, Lee Hanlon  | 190<br>189        | 24             | Scott Tumil                            |                          | rth Central                          | Naperville, IL   | 10/10/92                         |
| 1959<br>1960              | 5-3-0<br>3-4-2                 | Ray Loeschner<br>Ray Loeschner                  | Jan Jamison, Steve Perry, Ken Lersten<br>Lee Stopoulos, Arvid Herstedt             | 185               | 15<br>32       | Scott Tumili<br>Mark Zoran             |                          | rth Central<br>rroll                 | Rock Island, IL<br>Rock Island, IL                                     | 10/09/93<br>10/29/77             |
| 1961                      | 5-4-2<br>5-4-0                 | Ray Loeschner                                   | Tom Tingle   | 183               | 22             | David Chor                             |                          | rthage                               | Kenosha, WI  | 11/04/00                         |
| 1962                      | 5-4-0                          | Ray Loeschner                                   | Terry Hudson   | 182               | 17             | Joe Thomps                             |                          | neaton                               | Wheaton, IL  | 11/01/75                         |
| 1963                      | 7-2-0                          | Ray Loeschner                                   | Lloyd Powless, Steve Hofstetter  | 181               | 25             | Scott Tumil                            |                          | ake                                  | Rock Island, IL  | 09/18/93                         |
| 1964                      | 7-1-0                          | Ralph Starenko                                  | Jack Crabtree, Al Henning, Jerry Kloostra  |                   | 18             | Mike Guzma                             |                          | likin                                | Decatur, IL  | 11/11/06                         |
| 1965                      | 4-2-2                          | Ralph Starenko                                  | Bernie Mnichowicz, John Coy, Ken   | 180<br>177        | 18<br>33       | David Chorn Joe Thomps                 |                          | rth Central<br>nhurst                | Rock Island, IL<br>Elmhurst, IL  | 10/28/00<br>10/12/74             |
|                           |                                |   | Thompson   | 176               | 22             | Craig Allison                          |                          | neaton                               | Wheaton, IL  | 09/24/83                         |
| 1966                      | 6-2-1                          | Ralph Starenko                                  | Fred Johnson, Harry Moravec, Ron Walter  | 175               | 12             | Mike Guzma                             | an Illi                  | nois Wesleyan                        | Rock Island, IL  | 10/15/05                         |
| 1967<br>1968              | 4-5-0<br>6-3-0                 | Ralph Starenko<br>Ralph Starenko                | Pat Keenan, Dick Haugen, Chuck Bashaar<br>Vic Butch, Jeff Maurus, Paul Ander       | 175               | 23             | Mark Zoran                             |                          | rthage                               | Kenosha, WI  | 09/17/77                         |
| 1969                      | 7-2-0                          | Ben Newcomb                                     | Joe Tomasiewicz, Mike Severns, Mark Fiore  | 174<br>172        | 18<br>25       | Mike Guzma<br>Rick Spence              |                          | nhurst<br>Iikin                      | Elmhurst, IL<br>Rock Island, IL  | 10/30/04                         |
| 1970                      | 3-6-0                          | Ben Newcomb                                     | Ken Anderson, Paul Terwilliger, Dave   | 171               | 18             | George Vela                            | asquez UV                | V-LaCrosse                           | Rock Island, IL  | 11/10/73<br>11/26/83<br>10/30/93 |
| 1071                      | 5_4_0                          | Ren Newcomb                                     | Markward, Norm Evans<br>Leroy Marsh, Dave Miller, Chuck Degand                     | 170<br>170        | 30<br>20       | Scott Tumili<br>David Chor             |                          | likin<br>neaton                      | Rock Island, IL  | 10/30/93                         |
| 1971<br>1972              | 5-4-0<br>6-3-0                 | Ben Newcomb<br>Ben Newcomb                      | Dennis Koster, Willie Van, Rich Eichhorn   | 169               | 20<br>12       | David Chori                            |                          | neaton<br>s-Lutheran                 | Wheaton, IL<br>Milwaukee, WI   | 11/10/01<br>09/22/01<br>10/05/85 |
| 1972                      | 7-2-0                          | Ben Newcomb                                     | Bob Martin, Tom Enger, Mark Watts  | 169               | 23             | Brad Price                             |                          | nois Wesleyan                        | Rock Island, IL  | 10/05/85                         |
| 1974                      | 5-3-1                          | Ben Newcomb                                     | John Each, Bill Schnure  | 169               | 32             | Brad Price                             | Sa                       | lisbury State                        | Phenix City, AL  | 12/13/86                         |
| 1975                      | 7-2-0                          | Ben Newcomb                                     | Kent Swinson, Cecil Youngblood   | 167               | 16             | Dennis Frai                            |                          | likin                                | Rock Island, IL  | 10/24/87                         |
| 1976                      | 7-3-0                          | Ben Newcomb                                     | Joe Thompson, Dave Feiza   | 165               | 17<br>24       | Sal Barrutia                           |                          | neaton<br>neaton                     | Rock Island, IL  | 10/21/72                         |
| 1977                      | 4-5-0                          | Ben Newcomb                                     | John Boettcher, Gary Goforth, Butch<br>Necastro                                    | 163<br>163<br>160 | 37<br>31       | Erik Burgwa<br>Ron Nelson<br>Greg Yemm | Mi                       | likin<br>nhurst                      | Rock Island, IL<br>Decatur, IL<br>Rock Island, IL                      | 10/15/88<br>10/20/84<br>10/15/77 |
| 1978                      | 4-5-0                          | Ben Newcomb                                     | Mike Sturek, Randy Ems   | 158               | 40             | Joe Thomps                             | son Illi                 | nois Wesleyan                        | Bloomington, IL  | 11/13/76<br>11/01/80             |
| 1979                      | 6-3-0                          | Bob Reade                                       | Dave Bell, Wes Williams, Mel Blaser  | 157               | 22             | Craig Allison                          | n Eli                    | nhurst <sup>'</sup>                  | Elmhurst, IL   | 11/01/80                         |
| 1980                      | 6-3-0<br>0-1-0                 | Bob Reade                                       | Jim Barnes, Mark Schick  | 155               | 15             | Mark Kimba                             |                          | rth Park                             | Chicago, IL  | 10/05/91                         |
| 1981<br>1982              | 9-1-0<br>11-1-0                | Bob Reade<br>Bob Reade                          | Greg Bednar, Tom Losby Pete Vernon, Lance Hofer, Jon Kuperus, Don                  | 155<br>155        | 32<br>33       | Ron Nelson<br>Joe Thomps               |                          | ntral of Iowa<br>rth Park            | Kings Island, OH   | 12/08/8 <del>4</del><br>10/23/76 |
| 1983                      | 12-0-0                         | Bob Reade                                       | Eli<br>Jay Penney, Pete Kasap, Doug McCoy, Craig                                   | 154<br>154        | 14<br>30       | Matt Roe Joe Thomps                    | Ca                       | tholic<br>nhurst                     | Kings Island, OH<br>Rock Island, IL<br>Washington D.C.<br>Elmhurst, IL | 09/10/05<br>10/16/76             |
| 1984                      | 12-0-0                         | Bob Reade                                       | Allison Joe Wheeler, Greg King   | 154<br>153        | 17<br>23       | Lee Stopou<br>Dennis Frai              | los Ca<br>kes Ca         | rthage<br>rroll                      | Carthage, IL<br>Rock Island, IL  | 09/17/60<br>09/26/87             |
| 1985                      | 13-0-0                         | Bob Reade                                       | Steve Sanders, Robert Woolridge, Tim<br>Holmstrom, Mark Long                       | 153<br>153        | 22<br>22       | Brad Price<br>Craig Allison            | n No                     | rth Park<br>rth Park                 | Chicago, IL<br>Chicago, IL   | 09/14/85<br>11/12/83<br>11/14/98 |
| 1986<br>1987              | 12-0-1<br>10-1-0               | Bob Reade<br>Bob Reade                          | Brad Price, Lynn Thomsen, Troy Westerman<br>Greg Wallace, Mike Ricketts, Tom Kula, | 152<br>152<br>151 | 23<br>12<br>23 | Ben Nelson<br>Kyle Zick<br>John Carlso | No                       | neaton<br>rth Central<br>rth Central | Rock Island, IL<br>Naperville, IL<br>Naperville, IL                    | 11/14/98<br>10/05/02<br>10/10/92 |
| 1988                      | 10-2-0                         | Bob Reade                                       | Dave Torri<br>John Bothe, Erik Burgwald, Frank Bojniewicz                          |                   | 14<br>14       | David Chor<br>Brad Price               | ney W                    | neaton<br>neaton                     | Wheaton, IL<br>Rock Island, IL   | 11/14/99<br>09/29/84             |
| 1989<br>1990              | 8-2-0<br>8-2-0                 | Bob Reade<br>Bob Reade                          | Game Captains Heath Meyer, Rick Papke  | 150               | 22<br>30       | Rick Spence<br>Scott Tumil             | er W                     | neaton<br>neaton<br>likin            | Wheaton, IL<br>Rock Island, IL   | 10/20/73<br>10/28/95             |
|                           |                                | -   | , . ,  | 130               | 50             | See runnin                             | -, '''                   |                                      | •  | 2000 CEACON                      |

## YEAR BY YEAR WITH THE AUGUSTANA VIKINGS

|            | AIX DI ILAI                              |          |          | . AUGUSIA                             |           |            |                                   |          |             |                                 |                          |
|------------|--|----------|----------|---------------------------------------|-----------|------------|-----------------------------------|----------|-------------|---------------------------------|--------------------------|
|            | nown Coaches                             | iv voare |          | ly Swanson<br>3-24: 5-11 in two y     | /Aars     | 1932<br>14 | - (6-0-2)<br>Cornell              | 9        |             | n Briley<br>1-42 & 1946: 11-12  | _1 in 2                  |
|            | <b>3-1904: 11-11-1 in s</b><br>3 - (2-1) | ix years | 1923     | 3-24: 3-11 III two y<br>3 - (3-4)     | rears     | 13         | Carthage                          | 0        | yea         |                                 | -1 III 3                 |
| 18         | St. Ambrose                              | 0        | 6        | North Central                         | 20        | 27         | Knox                              | 6        | 1941        | - (1-6-1)                       |                          |
| 12         | Monmouth                                 | 14       | 0        | Illinois Wesleyan                     | 24        | 0          | St. Ambrose                       | 0        | 0           | Knox                            | 7                        |
| 6          | Iowa                                     | 0        | 0<br>18  | Monmouth<br>Western Illinois          | 19<br>12  | 19<br>0    | Western Illinois<br>Monmouth      | 14<br>0  | 12<br>13    | Carthage<br>Illinois College    | 12<br>7                  |
| 1894       | ł - (1-1)                                |          | 3        | Millikin                              | 2         | 7          | North Central                     | ő        | 6           | North Central                   | 9                        |
| 9          | Iowa                                     | 34       | 0        | Bradley                               | 27        | 26         | Lake Forest                       | 13       | 0           | Monmouth                        | 7                        |
| 4          | Monmouth                                 | 0        | 10       | Eureka                                | 3         | 1022       | - (7-1-1)                         |          | 6           | Lake Forest                     | 20<br>20                 |
| 1901       | (0-2)                                    |          | 1924     | 1 - (2-7)                             |           | 13         | Iowa Wesleyan                     | 7        | 13<br>0     | Western Illinois<br>St. Ambrose | 19                       |
| 0          | Monmouth                                 | 10       | 3        | Wheaton                               | 0         | 35         | Carthage '                        | Ô        | -           |                                 |                          |
| 0          | Lombard                                  | 35       | 0        | Knox                                  | 9<br>6    | 25<br>6    | Knox                              | 0<br>6   |             | 2 - (7-1)                       | 2                        |
| 1902       | 2 - (2-2)                                |          | 14       | Illinois Wesleyan<br>Monmouth         | 7         | 6          | North Central<br>St. Ambrose      | 0        | 0<br>14     | Knox<br>Carthage                | 2<br>6                   |
| 0          | Monmouth                                 | 35       | 7        | Western Illinois                      | 27        | 14         | Monmouth                          | 13       | 21          | Monmouth                        | 0                        |
| 27         | Bradley                                  | 0        | 0        | Milliķin                              | 20        | 7          | Lake Forest                       | 9        | 14          | Illinois College                | 7                        |
| 12<br>5    | Monmouth<br>Armour Tech                  | 6<br>11  | 0        | Bradley<br>North Central              | 19<br>12  | 46<br>19   | Western Illinois<br>William Penn  | 0<br>6   | 13<br>13    | North Central<br>Valparaiso     | 7<br>0                   |
| J          | Allioui lecii                            | 11       | ŏ        | Mt. Morris                            | 35        | 13         | william remi                      | O        | 20          | Lake Forest                     | 13                       |
| 1903       | 3 - (2-3)                                | _        |          |                                       |           |            | - (9-0)                           | _        | 20          | St. Ambrose                     | 0                        |
| 37         | Fulton                                   | 0        |          | Peterson<br>5-27: 10-11-2 in th       | roo voare | 6<br>21    | Iowa Wesleyan<br>William Penn     | 0<br>0   | 1043        | 2 44 (No football)              |                          |
| 6<br>0     | Monmouth<br>Monmouth                     | 11<br>16 |          | 5 - (3-4-1)                           | nee years | 21         | Knox                              | 0        | 1943        | 3-44 (No football)              |                          |
| 28         | Bradley                                  | 0        | 0        | Knox                                  | 12        | 8          | St. Ambrose                       | 0        |             | oy Brissman                     |                          |
| 0          | Coe                                      | 6        | 21       | Wheaton                               | 0         | 14         | North Central                     | 13       | 194         | 5: 1-3 in one year              |                          |
| 100/       | ł - (4-2-1)                              |          | 0<br>7   | Illinois Wesleyan<br>Monmouth         | 13<br>7   | 13<br>20   | Lake Forest<br>Western Illinois   | 0<br>7   | 1945<br>19  | 5 - (1-3)<br>Iowa Weslevan      | 6                        |
| 2          | Iowa                                     | 33       | ,<br>18  | Western Illinois                      | ó         | 21         | Monmouth                          | 20       | 6           | Knox                            | 20                       |
| 0          | Knox                                     | 13       | 6        | Bradley                               | 24        | 41         | Carthage                          | 6        | 0           | Knox                            | 19                       |
| 45         | Hansen M.A.                              | 0        | 7        | Millikin                              | 20        | 1025       | (F. 2)                            |          | 0           | Coe                             | 27                       |
| 29<br>25   | Lombard<br>Cornell                       | 5<br>6   | 19       | Mt. Morris                            | 0         | 1935<br>34 | - (5-3)<br>Iowa Wesleyan          | 12       | 1046        | 5 - (3-5)                       |                          |
| 25<br>22   | Coe                                      | 0        | 1926     | 5 - (5-2-1)                           |           | 27         | Carthage                          | 3        | 6           | Coe                             | 7                        |
| 6          | Monmouth                                 | 6        | 33       | St. Bedé                              | 6         | 0          | Knox                              | 6        | 13          | Carthage                        | Ó                        |
| 4005       | : 4046 N E II II                         |          | 0        | Knox                                  | 0         | 12         | St. Ambrose                       | 14       | 0           | St. Ambrose                     | <u>1</u> 9               |
| 1905       | 5-1916: No Football                      |          | 7<br>14  | Illinois Wesleyan<br>Western Illinois | 6<br>0    | 12<br>21   | North Central<br>Dubuque          | 0<br>0   | 0<br>13     | Knox<br>Illinois Wesleyan       | 7<br>25                  |
| Ted        | Davenport                                |          | Ō        | Monmouth                              | 10        | 17         | Western Illinois                  | Ŏ        | 20          | Monmouth                        | 13                       |
| 191        | 7: 3-2 in one year                       |          | 20       | North Central                         | 0         | 0          | Monmouth                          | 18       | 0           | North Central                   | 18                       |
| 1917       | ' - (3-2)                                |          | 0        | Millikin .                            | 34        | 4000       | (4.5)                             |          | 13          | Illinois College                | 0                        |
| 0<br>16    | Cornell<br>Moline                        | 74<br>0  | 13       | Mt. Morris                            | 0         | 1936       | - (4-5)<br>Iowa Wesleyan          | 6        | Α 1         | "Butch" Stolfa                  |                          |
| 3          | Illinois Wesleyan                        | 12       | 1927     | 7 - (2-5)                             |           | 78         | Freshman                          | 0        |             | 7-49: 14-7-3 in thre            | e vears                  |
| 35         | Iowa Wesleyan                            | 6        | 6        | Knox ´                                | 10        | 7          | Millikin                          | 0        |             | ' - (4-2-2)                     | ,                        |
| 58         | Western Illinois                         | 0        | 12       | St. Ambrose                           | 0         | 7          | St. Ambrose                       | 12       | 21          | Elmhurst                        | 6                        |
| 1.00       | Liitt                                    |          | 0        | Illinois Wesleyan<br>Bradley          | 19<br>58  | 0<br>6     | North Central<br>Western Illinois | 7<br>7   | 19<br>6     | Illinois College                | 0<br>26                  |
|            | 8: 3-1 in one year                       |          | ő        | Monmouth                              | 24        | ő          | Bradley                           | 18       | 13          | St. Ambrose<br>Knox             | 20<br>7                  |
| 1918       | 3 - (3-1)                                |          | 12       | North Central                         | 0         | 13         | Monmouth                          | 12       | 13          | Carthage                        | Ó                        |
| 39<br>19   | Monmouth                                 | 0        | 8        | Western Illinois                      | 12        | 33         | Carthage                          | 0        | 0           | Monmouth                        | 0                        |
| 19<br>20   | Parsons                                  | 0<br>16  | μν       | Almquist                              |           | 1937       | - (6-2-1)                         |          | 0           | Lake Forest                     | 0<br>9                   |
| 12         | Cornell<br>Knox                          | 15       |          | 8-40: 67-31-10 in 1                   | 13 vears  | 13         | Bethany                           | 0        | U           | Illinois Wesleyan               | 9                        |
|            |  | 13       | 1928     | 3 - (7-1)                             | -         | 7          | Millikin                          | 0        | 1948        | 3 - (4-3-1)                     |                          |
| Art S      | Swedberg                                 |          | 6        | Knox                                  | 0         | 14         | Freshman                          | 12       | 44          | Elmhurst                        | 7                        |
|            | <b>9-22: 12-14-4 in fou</b><br>(1-2-3)   | r years  | 20<br>6  | Carthage<br>Illinois Wesleyan         | 6<br>0    | 0<br>12    | St. Ambrose<br>North Central      | 13<br>6  | 0<br>12     | Millikin<br>Carroll             | 7<br>7                   |
| 6          | Illinois Wesleyan                        | 6        | ŏ        | Bradley                               | 12        | 0          | Bradley                           | 13       | 20          | Knox                            | 20                       |
| 27         | Monmouth                                 | 0        | 19       | Western Illinois                      | 0         | 0          | Monmouth                          | 0        | 14          | North Central                   | 7                        |
| 0          | Am Coll of PE                            | 0        | 14<br>20 | Monmouth<br>North Central             | 0<br>0    | 14<br>20   | Carthage                          | 6<br>12  | 17          | Monmouth                        |                          |
| 0          | Knox<br>Cornell                          | 27<br>13 | 13       | St. Ambrose                           | 2         | 20         | Western Illinois                  | 12       | 0           | Carthage<br>Wheaton             | 6<br>13                  |
| 7          | St. Viator                               | 13<br>7  |          | 5tt 7 tt 1.51 555                     | _         | 1938       | - (3-4-1)                         |          |             |                                 | 13                       |
|            |  |          |          | ) - (3-4-1)                           | _         | 13         | Iowa Wesleyan                     | 0        | 1949        | 9 - (6-2)                       |                          |
| 1920<br>20 | ) - (6-1-1)<br>Lombard                   | 3        | 14<br>0  | Carthage<br>Illinois Wesleyan         | 7<br>39   | 6<br>6     | Lake Forest Western Illinois      | 36<br>0  | CCIV<br>54  | V CHAMPIONS<br>Elmhurst         | 0                        |
| 72         | Hedding                                  | 0        | Ö        | Knox                                  | 25        | 7          | St. Ambrose                       | 12       | 15          | Illinois Wesleyan               |                          |
| 28         | Ill. Wesleyan                            | 10       | 2        | Western Illinois                      | 0         | 6          | North Central                     | 7        | 7           | Luther                          | 14                       |
| 0          | Millikin                                 | 7        | 0        | Monmouth                              | 43        | 7          | Carthage                          | 7        | 20          | Knox                            | 6<br>14<br>13<br>7<br>14 |
| 26<br>0    | Monmouth<br>Cornell                      | 3<br>0   | 2<br>7   | North Central<br>St. Ambrose          | 0<br>13   | 6<br>14    | Bradley<br>Monmouth               | 34<br>7  | 21<br>0     | North Central<br>Monmouth       | /<br>1/                  |
| 35         | Bradley                                  | 0        | 6        | Wheaton                               | 6         | 1-1        | Pioninouti                        | ,        | 21          | Carthage                        | 13                       |
| 6          | St. Viator                               | Ō        |          |                                       |           |            | - (4-4)                           | _        | 14          | Illinois College                | 7                        |
| 1001       | (4.2)                                    |          |          | ) - (4-3)                             | 12        | 6          | Iowa Wesleyan                     | 9<br>0   | 011         | 01                              |                          |
| 0          | (4-3)<br>Wabash                          | 7        | 2        | Cèntrál<br>Carthage                   | 13<br>7   | 6<br>3     | Lake Forest<br>St. Ambrose        | 0<br>7   |             | er Olson<br>0: 2-6 in one year  |                          |
| 28         | Parsons                                  | ,<br>14  | 9<br>12  | St. Ambrose                           | 6         | 24         | North Central                     | 7        | 1950        | ) - (2-6)                       |                          |
| 14         | Ill. Wesleyan                            | 0        | 13       | Knox                                  | 6_        | 0          | Bradley                           | 14       | 7           | Monmouth                        | 34                       |
| 0          | Millikin<br>Manmauth                     | 28<br>7  | 20<br>6  | Western Illinois<br>Monmouth          | 15<br>19  | 6<br>12    | Monmouth<br>Detroit Tech          | 26<br>6  | 0           | Illinois Wesleyan               | 20                       |
| 19<br>14   | Monmouth<br>St. Ambrose                  | 0        | 0        | North Central                         | 19<br>32  | 18         | Carthage                          | 0        | 0<br>7<br>6 | Millikin<br>Valparaiso          | 20<br>48                 |
| 0          | Bradley                                  | 13       | 1931     | l - (5-2-2)                           |           | 1940       | - (4-2- <u>2</u> )                | -        | 6           | Elmhurst                        | 7                        |
|            | •  |          | 42       | Wartburg                              | 0         | 28         | Iowa Wesleyan                     | 0        | 0           | Lake Forest                     | 26                       |
|            | ! - (1-8)                                | 6        | 38       | Dubuque<br>Carthage                   | 0         | 0          | Carthage                          | 0        | 33          | Carthage                        | 6                        |
| 0          | Palmer<br>Parsons                        | 6<br>27  | 6<br>0   | Cartnage<br>St. Ambrose               | 6<br>7    | 0          | St. Ambrose<br>Lake Forest        | 27<br>13 | 6           | Luther                          | 0                        |
| Ö          | Ill. Wesleyan                            | 27<br>3  | 6        | Knox                                  | 0         | 20         | North Central                     | 12       |             | e Lundeen                       |                          |
| 14         | Monmouth                                 | 26       | 40       | Western Illinois                      | 0         | 13         | Monmouth                          | 13       | 195         | 1-58: 23-41-1 in eig            | ht years                 |
| 6          | Western Illinois                         | 26<br>18 | 6        | Monmouth<br>North Central             | 7<br>0    | 6<br>23    | Illinois College                  | 0<br>2   | 1951<br>0   | (3-4-1)<br>Monmouth             | 0                        |
| 0          | Millikin<br>Bradley                      | 18<br>34 | 2<br>7   | Lake Forest                           | 0<br>7    | 23         | Western Illinois                  | ۷        | 0<br>12     | Monmouth<br>Illinois Wesleyan   | 0<br>13                  |
| Ö          | Eureka                                   | 36       | ,        | Lanc I of Cot                         | •         |            |                                   |          | 7           | Millikin                        | 12                       |
| 7          | Ill. College                             | 6        |          |                                       |           |            |                                   |          | 7<br>13     | Valparaiso                      | 12<br>34                 |
|            |  |          |          |                                       |           |            |                                   |          | 14          | Elmhurst                        | 0                        |
|            |  |          |          |                                       |           |            |                                   |          | 32<br>40    | Lake Forest<br>Carthage         | 41<br>14                 |
|            |  |          |          |                                       |           |            |                                   |          | 26          | Navy Pier                       | 6                        |

## YEAR BY YEAR WITH THE AUGUSTANA VIKINGS

| 7<br>32<br>6<br>26<br>13<br>14<br>13<br>7           | 2 - (3-5)<br>Monmouth<br>Illinois College<br>Wheaton<br>North Central<br>Carthage<br>Elmhurst<br>Cornell<br>Illinois Wesleyan<br>3 - (5-4) | 40<br>0<br>47<br>18<br>33<br>6<br>14                      | 1961<br>13<br>14<br>16<br>14<br>7<br>20<br>14<br>21     | C - (5-4) Carthage Manchester North Central Carroll Millikin Wartburg William Penn Lake Forest Illinois Wesleyan           | 33<br>6<br>33<br>21<br>39<br>8<br>7<br>10         | 196  | Newcomb<br>9-78: 55-35-1 in 10 y<br>9 - (7-2)<br>Luther<br>Elmhurst<br>Wheaton<br>Carthage<br>Millikin<br>North Park<br>Carroll<br>Illinois Wesleyan | rears  17 0 0 32 0 2 0 34                             | 1978<br>21<br>0<br>30<br>7<br>7<br>16<br>31<br>17<br>3           | - (4-5)<br>Luther<br>Illinois Wesleyan<br>Carthage<br>Millikin<br>North Central<br>Elmhurst<br>North Park<br>Carroll<br>Wheaton                              | 0<br>10<br>21<br>38<br>30<br>13<br>14<br>33<br>27      |
|---|--|---|---|--|---|--|--|---|--|--|--|
| 0<br>31<br>7<br>26<br>32<br>20<br>21<br>20<br>13    | Monmouth Carthage Lake Forest North Central Millikin Eimhurst Cornell Upper Iowa Illinois Wesleyan   | 14<br>7<br>20<br>20<br>14<br>6<br>28<br>7                 | 1962<br>14<br>14<br>22<br>7<br>7<br>41<br>20<br>27<br>7 | 2 - (5-4) Manchester Millikin North Park North Central Illinois Wesleyan Lake Forest Carroll Carthage Kalamazoo            | 7<br>13<br>6<br>14<br>10<br>12<br>0<br>35<br>21   | 37<br>1971<br>13<br>22<br>12<br>0<br>42<br>14<br>14              | North Central  - (5-4) Valparaiso Elmhurst North Park Carroll Wheaton Illinois Wesleyan Carthage   | 0<br>14<br>6<br>23<br>12<br>23<br>7<br>40             | 1979<br>1979<br>28<br>12<br>19<br>7<br>10<br>6<br>19             | Reade<br>9-94: 146-23-1 in 1<br>- (6-3)<br>Luther<br>Illinois Wesleyan<br>Carthage<br>Millikin<br>North Central<br>Elmhurst<br>North Park                    | 14<br>20<br>18<br>16<br>7<br>28<br>12                  |
| 18<br>6<br>6<br>26<br>13<br>14<br>6                 | I - (3-5) Carthage Wheaton Lake Forest Millikin Elmhurst Luther North Central Illinois Wesleyan S - (2-6) Carthage                         | 15<br>46<br>30<br>31<br>12<br>48<br>13<br>46              | 51<br>16<br>10<br>33<br>7<br>34<br>19<br>26<br>41       | 3 - (7-2) Olivet North Central Illinois Wesleyan Lake Forest Carroll Carthage Millikin North Park Concordia                | 21<br>13<br>21<br>0<br>13<br>7<br>14<br>0<br>6    | 37<br>14<br>32<br>21<br>21<br>23<br>20<br>28                     | Millikin North Central 2 - (6-3) North Central Luther Elmhurst North Park Carroll Wheaton Illinois Wesleyan Carthage                                 | 0<br>12<br>7<br>10<br>22<br>12<br>28<br>6<br>48<br>26 | 20<br>0<br>17<br>8<br>16<br>25<br>22<br>23                       | Carroll Wheaton  - (6-3) Wheaton Illinois Wesleyan Carthage Millikin North Central St. Ambrose Elmhurst North Park   | 9<br>10<br>15<br>15<br>14<br>12<br>24<br>0<br>14<br>10 |
| 14<br>0<br>12<br>37<br>14<br>7<br>0                 | North Central<br>Wheaton<br>Millikin<br>Elmhurst<br>Luther<br>Lake Forest<br>Illinois Wesleyan   | 7<br>26<br>27<br>7<br>20<br>31<br>14                      | 196-<br>196-<br>7<br>9<br>6<br>16<br>17                 | oh Starenko<br>4-68: 27-13-3 in five<br>1- (7-1)<br>Concordia<br>Wartburg<br>North Central<br>Illinois Wesleyan<br>Carroll | 0<br>7<br>0<br>20<br>13                           | 6<br>56<br>22<br>30<br>21  | Millikin<br>3 - (7-2)<br>Luther<br>Millikin<br>North Central<br>Eimhurst<br>North Park   | 0<br>41<br>30<br>6<br>14                              | CCIW<br>III PI<br>17<br>25<br>35                                 | Carroll - (9-1) / CHAMPIONS & NCAA-AYOFFS Wheaton Illinois Wesleyan Carthage   | 7<br>3<br>7  |
| 1956<br>7<br>12<br>26<br>49<br>12<br>15<br>25<br>19 | i - (1-7) North Central Wheaton Millikin Elmhurst Carroll Lake Forest Illinois Wesleyan Carthage   | 14<br>33<br>30<br>0<br>19<br>26<br>34<br>34               | 13<br>17<br>45<br>1965<br>17<br>27<br>14<br>7           | Carthage Millikin North Park 5 - (4-2-2) Concordia Wartburg Carthage Millikin  | 6<br>14<br>0<br>7<br>6<br>21<br>7                 | 24<br>28<br>42   | Carroll Wheaton Illinois Wesleyan Carthage I - (5-3-1) Luther Millikin North Central   | 18<br>14<br>6<br>32<br>13<br>35<br>0                  | 31<br>27<br>49<br>35<br>38<br>35<br>NCAA<br>7                    | Millikin<br>North Central<br>III. Benedictine<br>Elmhurst<br>North Park<br>Carroll<br>A PLAYOFFS<br>Dayton   | 0<br>7<br>21<br>8<br>6<br>2                            |
|   | 7 - (4-4)<br>Wheaton<br>Millikin<br>Elmhurst<br>Carroll<br>Lake Forest<br>Illinois Wesleyan  | 44<br>14<br>12<br>20<br>28<br>20                          | 20<br>33<br>7<br>13                                     | North Park<br>North Central<br>Illinois Wesleyan<br>Carroll<br>5 - (6-2-1)<br>V CHAMPIONS<br>Hope                          | 14<br>20<br>20<br>13                              | 45<br>38<br>12<br>34<br>6<br>7                                   | Elmhurst<br>North Park<br>Carroll<br>Wheaton<br>Illinois Wesleyan<br>Carthage<br>5 - (7-2)<br>V CHAMPIONS  | 19<br>12<br>41<br>19<br>35<br>7                       | CCIW   | - (11-1) / CHAMPIONS & NCAF UNNER-UP Carroll Wheaton Illinois Wesleyan Carthage Millikin Olinet Neargage   | 8 0 6 0 0 13   |
| 0   | Carthage North Central  3 - (2-6) Carthage Millikin Wheaton North Central Illinois Wesleyan Lake Forest Carroll                            | 6<br>20<br>67<br>26<br>8<br>47<br>34                      | 20<br>13<br>19<br>10<br>7<br>0<br>31                    | Augustana (S.D.) Carthage Millikin North Park North Central Illinois Wesleyan Wabash Carroll 7 - (4-5) Hope                | 26<br>7<br>7<br>0<br>7<br>14<br>0<br>6            | 31<br>21<br>8<br>69<br>20<br>38<br>35<br>14<br>42                | Luther Millikin North Central Elmhurst North Park Carroll Wheaton Illinois Wesleyan Carthage   | 8<br>20<br>16<br>14<br>12<br>20<br>37<br>13           | 27<br>35<br>NCAA<br>28<br>14<br>0                                | Olivet Nazarene<br>Elmhurst<br>North Park<br>A PLAYOFFS<br>Baldwin-Wallace<br>St. Lawrence<br>West Georgia<br>- (12-0)<br>/ CHAMPION & NCAA<br>ONAL CHAMPION | 24<br>6<br>22<br>0<br>14                               |
| 42<br>Ray<br>195                                    | Elmhurst  Loeschner 9-63: 25-17-2 in five 0 - (5-3) Carthage North Central Illinois Wesleyan Lake Forest Carroll Elmhurst                  | 0   | 23<br>3<br>14<br>7<br>35<br>20<br>13<br>35              | Augustana (S.D.) Illinois Wesleyan Ohio Wesleyan Carroll Carthage Millikin North Park North Central 3 - (6-3) V CHAMPIONS  | 24<br>17<br>35<br>24<br>47<br>14<br>10<br>20      | 1976<br>NCA<br>35<br>43<br>7<br>39<br>49<br>27<br>14<br>26<br>16 | 5 - (7-3)<br>A DIVISION III PLAYOFF<br>Luther<br>Carthage<br>Millikin<br>North Central<br>Elmhurst<br>North Park<br>Carroll<br>Wheaton               | FS<br>7<br>735<br>19<br>35<br>6<br>7<br>27<br>7       | 42<br>47<br>21<br>28<br>35<br>26<br>56<br>23<br>35<br>NCA        | Carroll Wheaton Illinois Wesleyan Carthage Millikin North Central Olivet Nazarene Elmhurst North Park A PLAYOFFS Adrian                                      | 14<br>12<br>16<br>7<br>14<br>6<br>7<br>16<br>16        |
| 14<br>13<br>1960<br>32<br>21<br>13<br>7<br>14<br>7  | Millikin Wheaton  1 - (3-4-2) Carthage Kalamazoo North Central Carthage Millikin Wartburg Wheaton  | 12<br>33<br>18<br>7<br>7<br>7<br>7<br>7<br>38<br>27<br>19 | 6<br>41<br>28<br>13<br>38<br>41<br>26<br>42<br>47       | Luther<br>Elmhurst<br>Illinois Wesleyan<br>Wheaton<br>Carroll<br>Carthage<br>Millikin<br>North Park<br>North Central       | 13<br>14<br>20<br>14<br>20<br>36<br>6<br>48<br>14 | NCA<br>7<br>1977<br>10<br>24<br>14<br>3<br>41<br>24<br>20        | Illinois Wesleyan A PLAYOFFS St. John's 7 - (4-5) Luther Carthage Millikin North Central Elmhurst North Park Carroll                                 | 46<br>12<br>21<br>17<br>13<br>19<br>0                 | 21<br>21<br>1984<br>CCIW<br>III N/<br>47<br>45<br>35<br>56<br>19 | UW-LaCrosse<br>Union  - (12-0) / CHAMPIONS & NCAAATIONAL CHAMPION North Park Wheaton Illinois Wesleyan Carthage Millikin                                     | 15<br>17<br>A DIVISION<br>6<br>14<br>21<br>7<br>16     |
| 7   | Lake Forest<br>Illinois Wesleyan   | 16<br>9   |   |  |   | 29<br>3  | Wheaton<br>Illinois Wesleyan   | 34<br>12  | 28<br>28<br>21<br>NCAA<br>14<br>23<br>21                         | North Central III. Benedictine Elmhurst A PLAYOFFS Dayton Union Central  | 0<br>7<br>0<br>13<br>6<br>12                           |

## YEAR BY YEAR WITH THE AUGUSTANA VIKINGS

| 1985 - (13-0)  |   | 1991   | (8-1)  |  | 1999  | - (9-2)   |  | 2006 - (7-3)                             |
|--|---|--|--|--|---|---|--|--|
| CCIW CHAMPIONS & NCAA  | DIVISION  | CCI '  | w champions  |  | CCIW  | CHAMPIONS & NCAA  | DIVISION   | CCIW CHAMPIONS                           |
| III NATIONAL CHAMPIONS   |   | 41   | North Central  | Ō  | III PL  | AYOFFS  |  | 53 MacMurray                             |
| 21 North Park  | 7   | 41   | Minnesota-Morris   | 8  | 34  | Hope  | 33   | 7 Baldwin-Wallace<br>7 UW-Platteville    |
| 50 Carroll   | 0   | 62   | Elmhurst   | 0  | 31  | UW-Platteville  | 6  |  |
| 26 Wheaton<br>30 Illinois Wesleyan   | 14<br>7   | 41<br>17   | North Park<br>Carroll  | 0  | 7<br>41   | Millikin<br>Illinois Wesleyan   | 20<br>0  | 24 Illinois Wesleyan                     |
| 38 Carthage  | 8   | 19   | Wheaton  | 42   | 40  | Elmhurst  | 6  | 28 Elmhurst<br>17 Wheaton                |
| 9 Millikin   | 3   | 38   | Illinois Wesleyan  | 35   | 40  | North Central   | 14   | 28 Carthage                              |
| 28 North Central   | Õ   | 38<br>31   | Carthage   | 12   |   | North Park  | 13   | 0 North Central                          |
| 41 Ill. Benedictine  | 3   | 26   | Millikin   | 0  | 31  | Carthage  | 9  | 31 North Park                            |
| 35 Elmhurst  | 0   |  |  |  | 31  | Wheaton   | 19   | 34 Millikin                              |
| NCAA PLAYOFFS  |   | 1992   | 2 - (6-3)  |  |   | PLAYOFFS  |  |  |
| 26 Albion  | 10  | 7  | Loras  | 10   |   | St. Norbert   | 32   | 2007 - (5-5)                             |
| 21 Mt. Union   | <u>1</u> 4  | 19   | Drake  | 39   | 33  | Mount Union   | 42   | 65 MacMurray                             |
| 14 Central   | 7<br>7  | 35   | North Park   | 10   | 7: 1  | <b>3</b>  |  | 8 Baldwin-Wallace                        |
| 20 Ithaca  | /   | 21<br>0  | North Central<br>Illinois Wesleyan   | 0<br>21  |   | Barnes<br>)-present: 67-26 in r   | ino voore  | 34 UW-Platteville                        |
| 1986 - (12-0-1)  |   | 46   | Elmhurst   | 14   | 2000  | - (7-3)   | ille years   | 19 Illinois Wesleyan<br>28 Elmhurst      |
| CCIW CHAMPIONS & NCAA  | DIVISION  | 13   | Millikin   | 3  | 40  | - (7-3)<br>Eureka   | 6  | 24 Wheaton                               |
| III NATIONAL CHAMPIONS   | DIVIDION  | 67   | Carthage   | 6  | 32  | UW-Platteville  | 3  | 28 Carthage                              |
| 0 Elmhurst   | 0   | 20   | Wheaton  | 15   | 64  | Wisconsin-Lutheran  | 3  | 15 North Central                         |
| 55 North Park  | 7   |  |  |  | 49  | Elmhurst  | 31   | 35 North Park                            |
| 42 Carroll<br>18 Wheaton   | 7   |  | 3 - (7-2)  |  | 16  | Illinois Wesleyan   | 20   | 44 Millikin                              |
|  | <u>1</u> 7  | CCIV   | V CHAMPIONS  |  | 36  | North Park  | 14   |  |
| 44 Illinois Wesleyan   | 7   | 14   | Loras  | 24   | 21  | Millikin  | 42   | 2008 - (7-3)                             |
| 49 Carthage<br>12 Millikin   | 0   | 48<br>21   | Drake  | 54   | 31  | North Central   | 8  | 21 Coe                                   |
| 12 Millikin<br>56 North Central  | 2<br>0  | 59   | North Park<br>North Central  | 17<br>14   | 23<br>30  | Carthage<br>Wheaton   | 14<br>37   | 30 Greenville<br>9 Wisconsin-Platteville |
| 42 MacMurray   | 6   | 10   | Illinois Wesleyan  | 7  | 30  | Wileaton  | 37   | 9 Wisconsin-Platteville<br>42 Elmhurst   |
| NCAA PLAYOFFS  | O   | 46   | Elmhurst   | 13   | 2001  | - (10-2)  |  | 14 Wheaton                               |
| 34 Hope  | 10  | 54   | Millikin   | 30   | CCIW  | CHAMPIONS & NCAA  | PLAYOFFS   | 21 Illinois Wesleyan                     |
| 16 Mt. Union   | 7   | 48   | Carthage   | 0  | 50  | Eureka  | 7  | 40 Carthage                              |
| 41 Concordia   | 7   | 14   | Wheaton  | 6  | 23  | UW-Platteville  | 0  | 52 North Park                            |
| 31 Salisbury State   | 3   | 1994   | ł - (8-2)  |  | 69  | Wisconsin-Lutheran  | 19   | 28 North Central                         |
|  |   |  | V CHAMPIONS & NCAA   | DIVISION   | 62  | Elmhurst  | 0  | 34 Millikin                              |
| 1987 - (10-1)  |   |  | LAYOFFS  |  | 14  | Illinois Wesleyan   | 7  |  |
| CCIW CHAMPIONS & NCAA  |   | 34   | UW-Platteville   | <u>2</u> 4   | 23  | North Park  | 0_   |  |
| 38 Elmhurst  | 3   | 19   | Adrian   | 7  | 21  | Millikin  | 17   |  |
| 69 North Park  | 0<br>13   | 9<br>48  | Illinois Wesleyan  | 7<br>0   | 23  | North Central   | 7  |  |
| 27 Carroll<br>28 Wheaton   | 6   | 48   | North Central<br>North Park  | 6  | 41<br>32  | Carthage<br>Wheaton   | 18<br>34   |  |
| 52 Illinois Wesleyan   | 3   | 34   | Elmhurst   | 6  | NCΔΔ  | PLAYOFFS  | 34   |  |
| 40 Carthage  | 6   | 12   | Millikin   | 21   |   | Defiance  | 14   |  |
| 48 Millikin  | 14  | 26   | Wheaton  | 21   | 7   | Mount Union   | 32   |  |
| 28 North Central   | 7   | 41   | Carthage   | 6  | -   |   |  |  |
| 48 MacMurray   | 21  | NCA  | a playoffs   |  | 2002  | - (7-2)   |  |  |
| ncaa playoffś  |   | 21   | Albion   | 28   |   | UW-Stevens Point  | 20   |  |
|  |   |  |  |  |   |   |  |  |
| 53 Hiram   | 0   | _  |  |  | 34  | Central of Iowa   | 14   |  |
| 36 Dayton  | 0<br>38   | Tom  | Schmulbach   |  | 65  | North Central   | 0  |  |
| 36 Dayton  |   | 199  | 5-99: 34-13 in five y  | ears   | 65<br>27  | North Central<br>Illinois Wesleyan  | 0<br>10  |  |
| 36 Dayton<br>1988 - (10-2)   | 38  | <b>199</b> 5   | <b>5-99: 34-13 in five y</b><br>5 - (6-3)  |  | 65<br>27<br>58  | North Central<br>Illinois Wesleyan<br>North Park  | 0<br>10<br>8   |  |
| 36 Dayton<br>1988 - (10-2)<br>CCIW CHAMPIONS & NCAA  | 38  | <b>199</b> 5<br>1995<br>21   | <b>5-99: 34-13 in five y</b><br>5 - (6-3)<br>UW-Platteville  | 24   | 65<br>27<br>58<br>41  | North Central<br>Illinois Wesleyan<br>North Park<br>Millikin  | 0<br>10<br>8<br>14   |  |
| 36 Dayton<br>1988 - (10-2)<br>CCIW CHAMPIONS & NCAA<br>III SEMIFINALS  | 38<br>DIVISION  | 1995<br>1995<br>21<br>35   | <b>5-99: 34-13 in five y</b><br>5 - (6-3)<br>UW-Platteville<br>Adrian  | 24<br>14   | 65<br>27<br>58<br>41<br>58  | North Central<br>Illinois Wesleyan<br>North Park<br>Millikin<br>Elmhurst  | 0<br>10<br>8<br>14<br>0  |  |
| 36 Dayton<br>1988 - (10-2)<br>CCIW CHAMPIONS & NCAA<br>III SEMIFINALS<br>45 Lake Forest  | 38 DIVISION 6   | 1995<br>1995<br>21<br>35<br>12   | <b>5-99: 34-13 in five y</b><br>5 - (6-3)<br>UW-Platteville<br>Adrian<br>Illinois Wesleyan   | 24   | 65<br>27<br>58<br>41<br>58<br>34  | North Central<br>Illinois Wesleyan<br>North Park<br>Millikin<br>Elmhurst<br>Carthage  | 0<br>10<br>8<br>14<br>0<br>28  |  |
| 36 Dayton<br>1988 - (10-2)<br>CCIW CHAMPIONS & NCAA<br>III SEMIFINALS  | 38<br>DIVISION  | 1995<br>1995<br>21<br>35<br>12<br>47   | <b>5-99: 34-13 in five y</b><br>5 - (6-3)<br>UW-Platteville<br>Adrian  | 24<br>14<br>28   | 65<br>27<br>58<br>41<br>58<br>34  | North Central<br>Illinois Wesleyan<br>North Park<br>Millikin<br>Elmhurst  | 0<br>10<br>8<br>14<br>0  |  |
| 36 Dayton  1988 - (10-2) CCIW CHAMPIONS & NCAA III SEMIFINALS 45 Lake Forest 21 Elmhurst 27 North Park 21 Carroll  | 38 DIVISION 6 7 0 24  | 1995<br>1995<br>21<br>35<br>12<br>47<br>53<br>35   | 5-99: 34-13 in five y<br>5 - (6-3)<br>UW-Platteville<br>Adrian<br>Illinois Wesleyan<br>North Central   | 24<br>14<br>28<br>7  | 65<br>27<br>58<br>41<br>58<br>34<br>14  | North Central<br>Illinois Wesleyan<br>North Park<br>Millikin<br>Elmhurst<br>Carthage  | 0<br>10<br>8<br>14<br>0<br>28<br>38  |  |
| 36 Dayton  1988 - (10-2) CCIW CHAMPIONS & NCAA III SEMIFINALS 45 Lake Forest 21 Elmhurst 27 North Park 21 Carroll 30 Wheaton   | 38 DIVISION 6 7 0 24 13   | 1995<br>1995<br>21<br>35<br>12<br>47<br>53<br>35<br>36   | 5-99: 34-13 in five y - (6-3) UW-Platteville Adrian Illinois Wesleyan North Central North Park Elmhurst Millikin   | 24<br>14<br>28<br>7<br>14<br>7   | 65<br>27<br>58<br>41<br>58<br>34<br>14<br>2003  | North Central<br>Illinois Wesleyan<br>North Park<br>Millikin<br>Elmhurst<br>Carthage<br>Wheaton<br>- (7-3)<br>UW-Stevens Point  | 0<br>10<br>8<br>14<br>0<br>28<br>38  |  |
| 36 Dayton  1988 - (10-2) CCIW CHAMPIONS & NCAA III SEMIFINALS 45 Lake Forest 21 Elmhurst 27 North Park 21 Carroll 30 Wheaton   | 38<br>DIVISION<br>6<br>7<br>0<br>24<br>13<br>6  | 1995<br>1995<br>21<br>35<br>12<br>47<br>53<br>35<br>36<br>27   | 5-99: 34-13 in five y - (6-3) UW-Platteville Adrian Illinois Wesleyan North Central North Park Elmhurst Millikin Wheaton   | 24<br>14<br>28<br>7<br>14<br>7<br>0<br>35  | 65<br>27<br>58<br>41<br>58<br>34<br>14<br>2003<br>15<br>0   | North Central<br>Illinois Wesleyan<br>North Park<br>Millikin<br>Elmhurst<br>Carthage<br>Wheaton<br>- (7-3)<br>UW-Stevens Point<br>Central of Iowa   | 0<br>10<br>8<br>14<br>0<br>28<br>38  |  |
| 36 Dayton  1988 - (10-2) CCIW CHAMPIONS & NCAA III SEMIFINALS 45 Lake Forest 21 Elmhurst 27 North Park 21 Carroll 30 Wheaton 28 Illinois Wesleyan 35 Carthage  | 38<br>DIVISION<br>6<br>7<br>0<br>24<br>13<br>6<br>0   | 1995<br>1995<br>21<br>35<br>12<br>47<br>53<br>35<br>36   | 5-99: 34-13 in five y - (6-3) UW-Platteville Adrian Illinois Wesleyan North Central North Park Elmhurst Millikin   | 24<br>14<br>28<br>7<br>14<br>7   | 65<br>27<br>58<br>41<br>58<br>34<br>14<br>2003<br>15<br>0<br>27   | North Central<br>Illinois Wesleyan<br>North Park<br>Millikin<br>Elmhurst<br>Carthage<br>Wheaton<br>- (7-3)<br>UW-Stevens Point<br>Central of Iowa<br>UW-Platteville   | 0<br>10<br>8<br>14<br>0<br>28<br>38  |  |
| 36 Dayton  1988 - (10-2) CCIW CHAMPIONS & NCAA III SEMIFINALS 45 Lake Forest 21 Elmhurst 27 North Park 21 Carroll 30 Wheaton 28 Illinois Wesleyan 35 Carthage 14 Millikin  | 38<br>DIVISION<br>6<br>7<br>0<br>24<br>13<br>6<br>0<br>12   | 1995<br>1995<br>21<br>35<br>12<br>47<br>53<br>35<br>36<br>27<br>24   | 5-99: 34-13 in five y i - (6-3) UW-Platteville Adrian Illinois Wesleyan North Central North Park Elmhurst Millikin Wheaton Carthage  | 24<br>14<br>28<br>7<br>14<br>7<br>0<br>35  | 65<br>27<br>58<br>41<br>58<br>34<br>14<br>2003<br>15<br>0<br>27<br>27   | North Central Illinois Wesleyan North Park Millikin Elmhurst Carthage Wheaton - (7-3) UW-Stevens Point Central of Iowa UW-Platteville North Central   | 0<br>10<br>8<br>14<br>0<br>28<br>38  |  |
| 36 Dayton  1988 - (10-2) CCIW CHAMPIONS & NCAA III SEMIFINALS 45 Lake Forest 21 Elmhurst 27 North Park 21 Carroll 30 Wheaton 28 Illinois Wesleyan 35 Carthage 14 Millikin 41 North Central   | 38<br>DIVISION<br>6<br>7<br>0<br>24<br>13<br>6<br>0   | 1995<br>1995<br>21<br>35<br>12<br>47<br>53<br>35<br>36<br>27<br>24   | 5-99: 34-13 in five y - (6-3) UW-Platteville Adrian Illinois Wesleyan North Central North Park Elmhurst Millikin Wheaton Carthage 5 - (5-4)  | 24<br>14<br>28<br>7<br>14<br>7<br>0<br>35  | 65<br>27<br>58<br>41<br>58<br>34<br>14<br>2003<br>15<br>0<br>27<br>27<br>27   | North Central<br>Illinois Wesleyan<br>North Park<br>Millikin<br>Elmhurst<br>Carthage<br>Wheaton<br>- (7-3)<br>UW-Stevens Point<br>Central of Iowa<br>UW-Platteville<br>North Central<br>Illinois Wesleyan   | 0<br>10<br>8<br>14<br>0<br>28<br>38<br>19<br>3<br>26<br>7  |  |
| 36 Dayton  1988 - (10-2) CCIW CHAMPIONS & NCAA III SEMIFINALS 45 Lake Forest 21 Elmhurst 27 North Park 21 Carroll 30 Wheaton 28 Illinois Wesleyan 35 Carthage 14 Millikin 41 North Central NCAA PLAYOFFS   | 38 DIVISION 6 7 0 24 13 6 0 12 6  | 1995<br>1995<br>21<br>35<br>12<br>47<br>53<br>35<br>36<br>27<br>24   | 5-99: 34-13 in five y i - (6-3) UW-Platteville Adrian Illinois Wesleyan North Central North Park Elmhurst Millikin Wheaton Carthage i - (5-4) Wartburg   | 24<br>14<br>28<br>7<br>14<br>7<br>0<br>35<br>0   | 65<br>27<br>58<br>41<br>58<br>34<br>14<br>2003<br>15<br>0<br>27<br>27<br>20<br>48   | North Central<br>Illinois Wesleyan<br>North Park<br>Millikin<br>Elmhurst<br>Carthage<br>Wheaton<br>- (7-3)<br>UW-Stevens Point<br>Central of Iowa<br>UW-Platteville<br>North Central<br>Illinois Wesleyan<br>North Park   | 0<br>10<br>8<br>14<br>0<br>28<br>38<br>19<br>3<br>26<br>7<br>17  |  |
| 36 Dayton  1988 - (10-2) CCIW CHAMPIONS & NCAA III SEMIFINALS 45 Lake Forest 21 Elmhurst 27 North Park 21 Carroll 30 Wheaton 28 Illinois Wesleyan 35 Carthage 14 Millikin 41 North Central NCAA PLAYOFFS 25 Adrian   | 38  DIVISION  6 7 0 24 13 6 0 12 6  | 1995<br>1995<br>21<br>35<br>12<br>47<br>53<br>35<br>36<br>27<br>24<br>1996<br>14<br>49   | 5-99: 34-13 in five y i - (6-3) UW-Platteville Adrian Illinois Wesleyan North Central North Park Elmhurst Millikin Wheaton Carthage i - (5-4) Wartburg Benedictine   | 24<br>14<br>28<br>7<br>14<br>7<br>0<br>35<br>0   | 65<br>27<br>58<br>41<br>58<br>34<br>14<br>2003<br>15<br>0<br>27<br>27<br>20<br>48<br>24   | North Central Illinois Wesleyan North Park Millikin Elmhurst Carthage Wheaton - (7-3) UW-Stevens Point Central of Iowa UW-Platteville North Central Illinois Wesleyan North Park Millikin   | 0<br>10<br>8<br>14<br>0<br>28<br>38<br>19<br>3<br>26<br>7<br>17<br>17<br>22  |  |
| 36 Dayton  1988 - (10-2) CCIW CHAMPIONS & NCAA III SEMIFINALS 45 Lake Forest 21 Elmhurst 27 North Park 21 Carroll 30 Wheaton 28 Illinois Wesleyan 35 Carthage 14 Millikin 41 North Central NCAA PLAYOFFS   | 38 DIVISION 6 7 0 24 13 6 0 12 6  | 1995<br>1995<br>21<br>35<br>12<br>47<br>53<br>35<br>36<br>27<br>24<br>1996<br>14<br>49<br>12<br>18   | 5-99: 34-13 in five y - (6-3) UW-Platteville Adrian Illinois Wesleyan North Central North Park Elmhurst Millikin Wheaton Carthage - (5-4) Wartburg Benedictine Wheaton Carthage  | 24<br>14<br>28<br>7<br>14<br>7<br>0<br>35<br>0   | 65<br>27<br>58<br>41<br>58<br>34<br>14<br>2003<br>15<br>0<br>27<br>27<br>27<br>20<br>48<br>24<br>28<br>56   | North Central Illinois Wesleyan North Park Millikin Elmhurst Carthage Wheaton - (7-3) UW-Stevens Point Central of Iowa UW-Platteville North Central Illinois Wesleyan North Park Millikin Elmhurst Carthage   | 0<br>10<br>8<br>14<br>0<br>28<br>38<br>19<br>3<br>26<br>7<br>17<br>17<br>22<br>21<br>20  |  |
| 36 Dayton  1988 - (10-2) CCIW CHAMPIONS & NCAA III SEMIFINALS 45 Lake Forest 21 Elmhurst 27 North Park 21 Carroll 30 Wheaton 28 Illinois Wesleyan 35 Carthage 14 Millikin 41 North Central NCAA PLAYOFFS 25 Adrian 28 Wittenberg 17 Central (2 OT)   | 38<br>DIVISION<br>6<br>7<br>0<br>24<br>13<br>6<br>0<br>12<br>6  | 1995<br>1995<br>21<br>35<br>12<br>47<br>53<br>35<br>36<br>27<br>24<br>1996<br>14<br>49<br>12<br>18<br>52   | 5-99: 34-13 in five y i - (6-3) UW-Platteville Adrian Illinois Wesleyan North Central North Park Elmhurst Millikin Wheaton Carthage i - (5-4) Wartburg Benedictine Wheaton Carthage North Park   | 24<br>14<br>28<br>7<br>14<br>7<br>0<br>35<br>0   | 65<br>27<br>58<br>41<br>58<br>34<br>14<br>2003<br>15<br>0<br>27<br>27<br>20<br>48<br>24<br>28   | North Central Illinois Wesleyan North Park Millikin Elmhurst Carthage Wheaton - (7-3) UW-Stevens Point Central of Iowa UW-Platteville North Central Illinois Wesleyan North Park Millikin Elmhurst  | 0<br>10<br>8<br>14<br>0<br>28<br>38<br>19<br>3<br>26<br>7<br>17<br>17<br>17<br>17<br>22<br>21  |  |
| 36 Dayton  1988 - (10-2) CCIW CHAMPIONS & NCAA III SEMIFINALS 45 Lake Forest 21 Elmhurst 27 North Park 21 Carroll 30 Wheaton 28 Illinois Wesleyan 35 Carthage 14 Millikin 41 North Central NCAA PLAYOFFS 25 Adrian 28 Wittenberg 17 Central (2 OT)  1989 - (8-2)   | 38<br>DIVISION<br>6<br>7<br>0<br>24<br>13<br>6<br>0<br>12<br>6<br>7<br>14<br>23                         | 1995<br>1995<br>21<br>35<br>12<br>47<br>53<br>35<br>36<br>27<br>24<br>1996<br>14<br>49<br>12<br>18<br>52   | 5-99: 34-13 in five y - (6-3) UW-Platteville Adrian Illinois Wesleyan North Central North Park Elmhurst Millikin Wheaton Carthage 6- (5-4) Wartburg Benedictine Wheaton Carthage North Park North Central  | 24<br>14<br>28<br>7<br>14<br>7<br>0<br>35<br>0   | 65<br>27<br>58<br>41<br>58<br>34<br>14<br>2003<br>15<br>0<br>27<br>27<br>20<br>48<br>24<br>28<br>56<br>27   | North Central Illinois Wesleyan North Park Millikin Elmhurst Carthage Wheaton - (7-3) UW-Stevens Point Central of Iowa UW-Platteville North Central Illinois Wesleyan North Park Millikin Elmhurst Carthage Wheaton   | 0<br>10<br>8<br>14<br>0<br>28<br>38<br>19<br>3<br>26<br>7<br>17<br>17<br>22<br>21<br>20  |  |
| 36 Dayton  1988 - (10-2) CCIW CHAMPIONS & NCAA III SEMIFINALS 45 Lake Forest 21 Elmhurst 27 North Park 21 Carroll 30 Wheaton 28 Illinois Wesleyan 35 Carthage 14 Millikin 41 North Central NCAA PLAYOFFS 25 Adrian 28 Wittenberg 17 Central (2 OT)  1989 - (8-2) NCAA DIVISION III PLAYOF  | 38  DIVISION  6 7 0 24 13 6 0 12 6 7 14 23  | 1995<br>1995<br>21<br>35<br>12<br>47<br>53<br>36<br>27<br>24<br>1996<br>14<br>49<br>12<br>18<br>52<br>39<br>7  | 5-99: 34-13 in five y i - (6-3) UW-Platteville Adrian Illinois Wesleyan North Central North Park Elmhurst Millikin Wheaton Carthage i - (5-4) Wartburg Benedictine Wheaton Carthage North Park North Central Illinois Wesleyan   | 24<br>14<br>28<br>7<br>14<br>7<br>0<br>35<br>0   | 65<br>27<br>58<br>41<br>58<br>34<br>14<br>2003<br>15<br>0<br>27<br>27<br>27<br>20<br>48<br>24<br>28<br>56<br>27<br>2004   | North Central Illinois Wesleyan North Park Millikin Elmhurst Carthage Wheaton  - (7-3) UW-Stevens Point Central of Iowa UW-Platteville North Central Illinois Wesleyan North Park Millikin Elmhurst Carthage Wheaton  - (7-3)   | 0<br>10<br>8<br>8<br>14<br>0<br>28<br>38<br>19<br>3<br>26<br>7<br>17<br>17<br>22<br>21<br>20<br>28   |  |
| 36 Dayton  1988 - (10-2) CCIW CHAMPIONS & NCAA III SEMIFINALS 45 Lake Forest 21 Elmhurst 27 North Park 21 Carroll 30 Wheaton 28 Illinois Wesleyan 35 Carthage 14 Millikin 41 North Central NCAA PLAYOFFS 25 Adrian 28 Wittenberg 17 Central (2 OT)  1989 - (8-2) NCAA DIVISION III PLAYOF 34 Lake Forest   | 38 DIVISION 6 7 0 24 13 6 0 12 6 7 14 23  | 1999<br>1995<br>21<br>35<br>112<br>47<br>53<br>36<br>27<br>24<br>1996<br>14<br>49<br>12<br>18<br>52<br>37<br>40  | 5-99: 34-13 in five y i - (6-3) UW-Platteville Adrian Illinois Wesleyan North Central North Park Elmhurst Millikin Wheaton Carthage i - (5-4) Wartburg Benedictine Wheaton Carthage North Park North Central Illinois Wesleyan Elmhurst  | 24<br>14<br>28<br>7<br>14<br>7<br>0<br>35<br>0   | 65<br>27<br>58<br>41<br>58<br>34<br>14<br>2003<br>15<br>0<br>27<br>27<br>20<br>48<br>24<br>28<br>56<br>27<br>2004<br>38   | North Central Illinois Wesleyan North Park Millikin Elmhurst Carthage Wheaton - (7-3) UW-Stevens Point Central of Iowa UW-Platteville North Central Illinois Wesleyan North Park Millikin Elmhurst Carthage Wheaton - (7-3) Central of Iowa   | 0<br>10<br>8<br>8<br>14<br>0<br>28<br>38<br>19<br>3<br>26<br>7<br>17<br>22<br>21<br>20<br>28   |  |
| 36 Dayton  1988 - (10-2) CCIW CHAMPIONS & NCAA III SEMIFINALS 45 Lake Forest 21 Elmhurst 27 North Park 21 Carroll 30 Wheaton 28 Illinois Wesleyan 35 Carthage 14 Millikin 41 North Central NCAA PLAYOFFS 25 Adrian 28 Wittenberg 17 Central (2 OT)  1989 - (8-2) NCAA DIVISION III PLAYOF 34 Lake Forest 37 Elmhurst   | 38 DIVISION 6 7 0 24 13 6 0 12 6 7 14 23  | 1995<br>1995<br>21<br>35<br>12<br>47<br>53<br>36<br>27<br>24<br>1996<br>14<br>49<br>12<br>18<br>52<br>39<br>7  | 5-99: 34-13 in five y i - (6-3) UW-Platteville Adrian Illinois Wesleyan North Central North Park Elmhurst Millikin Wheaton Carthage i - (5-4) Wartburg Benedictine Wheaton Carthage North Park North Central Illinois Wesleyan   | 24<br>14<br>28<br>7<br>14<br>7<br>0<br>35<br>0   | 65<br>27<br>58<br>41<br>58<br>34<br>14<br>2003<br>15<br>0<br>27<br>27<br>20<br>48<br>24<br>28<br>56<br>27<br>2004<br>38   | North Central Illinois Wesleyan North Park Millikin Elmhurst Carthage Wheaton - (7-3) UW-Stevens Point Central of Iowa UW-Platteville North Central Illinois Wesleyan North Park Millikin Elmhurst Carthage Wheaton - (7-3) Central of Iowa Upper Iowa  | 0<br>10<br>8<br>14<br>0<br>28<br>38<br>19<br>3<br>26<br>7<br>17<br>17<br>17<br>12<br>22<br>21<br>20<br>28  |  |
| 36 Dayton  1988 - (10-2) CCIW CHAMPIONS & NCAA III SEMIFINALS 45 Lake Forest 21 Elmhurst 27 North Park 21 Carroll 30 Wheaton 28 Illinois Wesleyan 35 Carthage 14 Millikin 41 North Central NCAA PLAYOFFS 25 Adrian 28 Wittenberg 17 Central (2 OT)  1989 - (8-2) NCAA DIVISION III PLAYOF 34 Lake Forest 37 Elmhurst 48 North Park   | 38  DIVISION  6 7 0 24 13 6 0 12 6 7 14 23  | 1999<br>1995<br>21<br>35<br>12<br>47<br>53<br>35<br>36<br>27<br>24<br>1996<br>14<br>40<br>27   | 5-99: 34-13 in five y i - (6-3) UW-Platteville Adrian Illinois Wesleyan North Central North Park Elmhurst Millikin Wheaton Carthage i - (5-4) Wartburg Benedictine Wheaton Carthage North Park North Central Illinois Wesleyan Elmhurst Millikin   | 24<br>14<br>28<br>7<br>14<br>7<br>0<br>35<br>0   | 65<br>27<br>58<br>41<br>58<br>34<br>14<br>2003<br>15<br>0<br>27<br>27<br>20<br>48<br>24<br>28<br>56<br>27<br>2004<br>38<br>29<br>23   | North Central Illinois Wesleyan North Park Millikin Elmhurst Carthage Wheaton  - (7-3) UW-Stevens Point Central of Iowa UW-Platteville North Central Illinois Wesleyan North Park Millikin Elmhurst Carthage Wheaton  - (7-3) Central of Iowa Upper Iowa Upper Iowa Upver Iowa UW-Platteville   | 0<br>10<br>8<br>14<br>0<br>28<br>38<br>19<br>3<br>26<br>7<br>17<br>17<br>17<br>22<br>21<br>20<br>28  |  |
| 36 Dayton  1988 - (10-2) CCIW CHAMPIONS & NCAA III SEMIFINALS 45 Lake Forest 21 Elmhurst 27 North Park 21 Carroll 30 Wheaton 28 Illinois Wesleyan 35 Carthage 14 Millikin 41 North Central NCAA PLAYOFFS 25 Adrian 28 Wittenberg 17 Central (2 OT)  1989 - (8-2) NCAA DIVISION III PLAYOF 34 Lake Forest 37 Elmhurst 48 North Park 24 Carroll  | 38 DIVISION 6 7 0 24 13 6 0 12 6 7 14 23 FFS 0 0 7 7  | 1999<br>1995<br>21<br>35<br>12<br>47<br>53<br>35<br>36<br>27<br>24<br>1996<br>14<br>49<br>12<br>18<br>52<br>39<br>7<br>40<br>27  | 5-99: 34-13 in five y i - (6-3) UW-Platteville Adrian Illinois Wesleyan North Central North Park Elmhurst Millikin Wheaton Carthage i - (5-4) Wartburg Benedictine Wheaton Carthage North Park North Central Illinois Wesleyan Elmhurst Millikin   | 24<br>14<br>28<br>7<br>14<br>7<br>0<br>35<br>0   | 65<br>27<br>58<br>41<br>58<br>41<br>2003<br>15<br>0<br>27<br>27<br>27<br>20<br>48<br>56<br>27<br>2004<br>38<br>29<br>23<br>42   | North Central Illinois Wesleyan North Park Millikin Elmhurst Carthage Wheaton - (7-3) UW-Stevens Point Central of Iowa UW-Platteville North Central Illinois Wesleyan North Park Millikin Elmhurst Carthage Wheaton - (7-3) Central of Iowa Upper Iowa Up-Platteville North Park Millikin Elmhurst Carthage Wheaton - (7-3) Central of Iowa Upper Iowa UW-Platteville North Park  | 0<br>10<br>8<br>8<br>14<br>0<br>28<br>38<br>19<br>3<br>26<br>7<br>17<br>17<br>22<br>21<br>20<br>28   |  |
| 36 Dayton  1988 - (10-2) CCIW CHAMPIONS & NCAA III SEMIFINALS 45 Lake Forest 21 Elmhurst 27 North Park 21 Carroll 30 Wheaton 28 Illinois Wesleyan 35 Carthage 14 Millikin 41 North Central NCAA PLAYOFFS 25 Adrian 28 Wittenberg 17 Central (2 OT)  1989 - (8-2) NCAA DIVISION III PLAYOF 34 Lake Forest 37 Elmhurst 48 North Park 24 Carroll 24 Wheaton   | 38  DIVISION  6 7 0 24 13 6 0 12 6 7 14 23  | 1999<br>1995<br>21<br>35<br>12<br>47<br>53<br>35<br>36<br>27<br>24<br>1996<br>14<br>49<br>12<br>18<br>52<br>39<br>7<br>40<br>27  | 5-99: 34-13 in five y - (6-3) UW-Platteville Adrian Illinois Wesleyan North Central North Park Elmhurst Millikin Wheaton Carthage 6 - (5-4) Wartburg Benedictine Wheaton Carthage North Park North Central Illinois Wesleyan Elmhurst Millikin   | 24<br>14<br>28<br>7<br>14<br>7<br>0<br>35<br>0<br>17<br>0<br>16<br>28<br>0<br>13<br>24<br>7<br>0   | 65<br>27<br>58<br>41<br>58<br>34<br>14<br>2003<br>15<br>0<br>27<br>27<br>20<br>48<br>24<br>28<br>56<br>27<br>2004<br>38<br>29<br>23<br>42<br>35   | North Central Illinois Wesleyan North Park Millikin Elmhurst Carthage Wheaton - (7-3) UW-Stevens Point Central of Iowa UW-Platteville North Central Illinois Wesleyan North Park Millikin Elmhurst Carthage Wheaton - (7-3) Central of Iowa Uypper Iowa Uypper Iowa UW-Platteville North Park Carthage  | 0<br>10<br>8<br>14<br>0<br>28<br>38<br>19<br>3<br>26<br>7<br>17<br>17<br>17<br>12<br>22<br>21<br>20<br>28  |  |
| 36 Dayton  1988 - (10-2) CCIW CHAMPIONS & NCAA III SEMIFINALS 45 Lake Forest 21 Elmhurst 27 North Park 21 Carroll 30 Wheaton 28 Illinois Wesleyan 35 Carthage 14 Millikin 41 North Central NCAA PLAYOFFS 25 Adrian 28 Wittenberg 17 Central (2 OT)  1989 - (8-2) NCAA DIVISION III PLAYOF 34 Lake Forest 37 Elmhurst 48 North Park 24 Carroll 24 Wheaton 10 Illinois Wesleyan 48 Carthage  | 38  DIVISION  6 7 0 24 13 6 0 12 6 7 14 23  FFS 0 0 7 7 20 7 6  | 1999<br>1995<br>21<br>35<br>12<br>47<br>53<br>36<br>27<br>24<br>1996<br>12<br>18<br>52<br>39<br>7<br>40<br>27<br>1997<br>CCIV<br>30<br>51  | 5-99: 34-13 in five y i - (6-3) UW-Platteville Adrian Illinois Wesleyan North Central North Park Elmhurst Millikin Wheaton Carthage i - (5-4) Wartburg Benedictine Wheaton Carthage North Park North Central Illinois Wesleyan Elmhurst Millikin V - (7-2) V CHAMPIONS Wartburg (OT) Benedictine   | 24<br>14<br>28<br>7<br>14<br>7<br>0<br>35<br>0<br>17<br>0<br>16<br>28<br>0<br>13<br>24<br>7<br>0   | 65<br>27<br>58<br>41<br>58<br>41<br>2003<br>15<br>0<br>27<br>27<br>27<br>20<br>48<br>24<br>28<br>56<br>27<br>2004<br>38<br>29<br>23<br>42<br>35<br>30<br>24   | North Central Illinois Wesleyan North Park Millikin Elmhurst Carthage Wheaton - (7-3) UW-Stevens Point Central of Iowa UW-Platteville North Central Illinois Wesleyan North Park Millikin Elmhurst Carthage Wheaton - (7-3) Central of Iowa Upper Iowa UW-Platteville North Park Carthage Wheaton - (1-3) Central of Iowa Upper Iowa UW-Platteville North Park Carthage Illinois Wesleyan Millikin  | 0<br>10<br>8<br>8<br>14<br>0<br>28<br>38<br>19<br>3<br>26<br>7<br>17<br>17<br>22<br>21<br>20<br>28<br>7<br>28<br>5<br>10<br>0<br>0<br>28<br>17   |  |
| 36 Dayton  1988 - (10-2) CCIW CHAMPIONS & NCAA III SEMIFINALS 45 Lake Forest 21 Elmhurst 27 North Park 21 Carroll 30 Wheaton 28 Illinois Wesleyan 35 Carthage 14 Millikin 41 North Central NCAA PLAYOFFS 25 Adrian 28 Wittenberg 17 Central (2 OT)  1989 - (8-2) NCAA DIVISION III PLAYOF 34 Lake Forest 37 Elmhurst 48 North Park 24 Carroll 24 Wheaton 10 Illinois Wesleyan 48 Carthage 8 Millikin   | 38 DIVISION 6 7 0 24 13 6 0 12 6 7 14 23 FFS 0 0 7 20 7 6 33  | 1999<br>1995<br>21<br>35<br>12<br>47<br>53<br>35<br>27<br>24<br>1996<br>14<br>49<br>12<br>18<br>52<br>39<br>7<br>40<br>27  | 5-99: 34-13 in five y - (6-3) UW-Platteville Adrian Illinois Wesleyan North Central North Park Elmhurst Millikin Wheaton Carthage 6 - (5-4) Wartburg Benedictine Wheaton Carthage North Park North Central Illinois Wesleyan Elmhurst Millikin V - (7-2) V CHAMPIONS Wartburg (OT) Benedictine Wheaton   | 24<br>14<br>28<br>7<br>14<br>7<br>0<br>35<br>0<br>17<br>0<br>16<br>28<br>0<br>13<br>24<br>7<br>0   | 65<br>27<br>58<br>41<br>58<br>34<br>14<br>2003<br>15<br>0<br>27<br>27<br>20<br>48<br>24<br>28<br>56<br>27<br>2004<br>38<br>42<br>35<br>30<br>24<br>42<br>35<br>30<br>42<br>42<br>42<br>42<br>42<br>42<br>42<br>42<br>42<br>42<br>42<br>42<br>42   | North Central Illinois Wesleyan North Park Millikin Elmhurst Carthage Wheaton  - (7-3) UW-Stevens Point Central of Iowa UW-Platteville North Central Illinois Wesleyan North Park Millikin Elmhurst Carthage Wheaton  - (7-3) Central of Iowa Upper Iowa Upper Iowa UW-Platteville North Park Carthage Illinois Wesleyan UW-Platteville North Park Carthage Illinois Wesleyan Millikin Elmhurst   | 0<br>10<br>8<br>14<br>0<br>28<br>38<br>19<br>3<br>26<br>7<br>17<br>17<br>12<br>22<br>21<br>20<br>28<br>5<br>5<br>10<br>0<br>0<br>28<br>17<br>27  |  |
| 36 Dayton  1988 - (10-2) CCIW CHAMPIONS & NCAA III SEMIFINALS 45 Lake Forest 21 Elmhurst 27 North Park 21 Carroll 30 Wheaton 28 Illinois Wesleyan 35 Carthage 14 Millikin 41 North Central NCAA PLAYOFFS 25 Adrian 28 Wittenberg 17 Central (2 OT)  1989 - (8-2) NCAA DIVISION III PLAYOF 34 Lake Forest 37 Elmhurst 48 North Park 24 Carroll 24 Wheaton 10 Illinois Wesleyan 48 Carthage 8 Millikin 17 North Central  | 38  DIVISION  6 7 0 24 13 6 0 12 6 7 14 23  FFS 0 0 7 7 20 7 6  | 1999<br>1995<br>21<br>35<br>12<br>47<br>53<br>35<br>36<br>27<br>24<br>1996<br>14<br>49<br>12<br>18<br>52<br>39<br>7<br>40<br>27<br>CCIV<br>30<br>51<br>22<br>27  | 5-99: 34-13 in five y - (6-3) UW-Platteville Adrian Illinois Wesleyan North Central North Park Elmhurst Millikin Wheaton Carthage 5- (5-4) Wartburg Benedictine Wheaton Carthage North Park North Central Illinois Wesleyan Elmhurst Millikin - (7-2) V CHAMPIONS Wartburg (OT) Benedictine Wheaton Carthage   | 24<br>14<br>28<br>7<br>14<br>7<br>0<br>35<br>0<br>17<br>0<br>16<br>28<br>0<br>13<br>24<br>7<br>0   | 65<br>27<br>58<br>41<br>58<br>34<br>14<br>2003<br>15<br>0<br>27<br>27<br>20<br>48<br>24<br>28<br>56<br>27<br>2004<br>38<br>23<br>42<br>35<br>30<br>24<br>49<br>10   | North Central Illinois Wesleyan North Park Millikin Elmhurst Carthage Wheaton  - (7-3) UW-Stevens Point Central of Iowa UW-Platteville North Central Illinois Wesleyan North Park Millikin Elmhurst Carthage Wheaton  - (7-3) Central of Iowa UM-Platteville North Park Carthage UW-Platteville North Park Illinois Wesleyan UW-Platteville North Park Carthage Illinois Wesleyan Millikin Elmhurst North Central   | 0<br>10<br>8<br>14<br>0<br>28<br>38<br>19<br>3<br>26<br>7<br>17<br>17<br>17<br>12<br>22<br>21<br>20<br>28<br>25<br>10<br>0<br>0<br>28<br>17<br>27<br>31  |  |
| 36 Dayton  1988 - (10-2) CCIW CHAMPIONS & NCAA III SEMIFINALS 45 Lake Forest 21 Elmhurst 27 North Park 21 Carroll 30 Wheaton 28 Illinois Wesleyan 35 Carthage 14 Millikin 41 North Central NCAA PLAYOFFS 25 Adrian 28 Wittenberg 17 Central (2 OT)  1989 - (8-2) NCAA DIVISION III PLAYOF 34 Lake Forest 37 Elmhurst 48 North Park 24 Carroll 24 Wheaton 10 Illinois Wesleyan 48 Carthage 8 Millikin 17 North Central NCAA PLAYOFFS  | 38 DIVISION 6 7 0 24 13 6 0 12 6 7 14 23 FFS 0 0 7 7 6 333 6  | 1999<br>1995<br>21<br>35<br>12<br>47<br>53<br>35<br>36<br>27<br>24<br>1996<br>11<br>49<br>12<br>18<br>52<br>39<br>7<br>40<br>27<br>27<br>27<br>27<br>27<br>29<br>27<br>20<br>27<br>21<br>21<br>21<br>21<br>21<br>21<br>21<br>21<br>21<br>21<br>21<br>21<br>21                                      | 5-99: 34-13 in five y i - (6-3) UW-Platteville Adrian Illinois Wesleyan North Central North Park Elmhurst Millikin Wheaton Carthage i - (5-4) Wartburg Benedictine Wheaton Carthage North Park North Central Illinois Wesleyan Elmhurst Millikin V - (7-2) V CHAMPIONS Wartburg (OT) Benedictine Wheaton Carthage North Park   | 24<br>14<br>28<br>7<br>14<br>7<br>0<br>35<br>0<br>17<br>0<br>16<br>28<br>0<br>13<br>24<br>7<br>0   | 65<br>27<br>58<br>41<br>58<br>34<br>14<br>2003<br>15<br>0<br>27<br>27<br>20<br>48<br>24<br>28<br>56<br>27<br>2004<br>38<br>42<br>35<br>30<br>24<br>42<br>35<br>30<br>42<br>42<br>42<br>42<br>42<br>42<br>42<br>42<br>42<br>42<br>42<br>42<br>42   | North Central Illinois Wesleyan North Park Millikin Elmhurst Carthage Wheaton  - (7-3) UW-Stevens Point Central of Iowa UW-Platteville North Central Illinois Wesleyan North Park Millikin Elmhurst Carthage Wheaton  - (7-3) Central of Iowa Upper Iowa Upper Iowa UW-Platteville North Park Carthage Illinois Wesleyan UW-Platteville North Park Carthage Illinois Wesleyan Millikin Elmhurst   | 0<br>10<br>8<br>14<br>0<br>28<br>38<br>19<br>3<br>26<br>7<br>17<br>17<br>12<br>22<br>21<br>20<br>28<br>5<br>5<br>10<br>0<br>0<br>28<br>17<br>27  |  |
| 36 Dayton  1988 - (10-2) CCIW CHAMPIONS & NCAA III SEMIFINALS 45 Lake Forest 21 Elmhurst 27 North Park 21 Carroll 30 Wheaton 28 Illinois Wesleyan 35 Carthage 14 Millikin 41 North Central NCAA PLAYOFFS 25 Adrian 28 Wittenberg 17 Central (2 OT)  1989 - (8-2) NCAA DIVISION III PLAYOF 34 Lake Forest 37 Elmhurst 48 North Park 24 Carroll 24 Wheaton 10 Illinois Wesleyan 48 Carthage 8 Millikin 17 North Central  | 38 DIVISION 6 7 0 24 13 6 0 12 6 7 14 23 FFS 0 0 7 20 7 6 33  | 1999<br>1995<br>21<br>35<br>12<br>47<br>53<br>36<br>27<br>24<br>1996<br>14<br>49<br>12<br>18<br>52<br>39<br>7<br>40<br>27<br>1997<br>CCIV<br>30<br>51<br>28<br>28<br>42  | 5-99: 34-13 in five y - (6-3) UW-Platteville Adrian Illinois Wesleyan North Central North Park Elmhurst Millikin Wheaton Carthage 6- (5-4) Wartburg Benedictine Wheaton Carthage North Park North Central Illinois Wesleyan Elmhurst Millikin 7- (7-2) V CHAMPIONS Wartburg (OT) Benedictine Wheaton Carthage North Park North Central Illinois Wesleyan Elmhurst Millikin D (7-2) V CHAMPIONS Wartburg (OT) Benedictine Wheaton Carthage North Park North Central   | 24<br>14<br>28<br>7<br>14<br>7<br>0<br>35<br>0<br>17<br>0<br>16<br>28<br>0<br>13<br>24<br>7<br>0   | 65<br>27<br>58<br>41<br>58<br>34<br>14<br>2003<br>15<br>0<br>27<br>27<br>20<br>48<br>24<br>28<br>56<br>27<br>2004<br>38<br>42<br>35<br>30<br>24<br>49<br>10<br>38   | North Central Illinois Wesleyan North Park Millikin Elmhurst Carthage Wheaton  - (7-3) UW-Stevens Point Central of Iowa UW-Platteville North Central Illinois Wesleyan North Park Millikin Elmhurst Carthage Wheaton  - (7-3) Central of Iowa Upper Iowa Upper Iowa UW-Platteville North Park Carthage Illinois Wesleyan Um-Platteville North Park Carthage Illinois Wesleyan Millikin Elmhurst North Central Wheaton   | 0<br>10<br>8<br>14<br>0<br>28<br>38<br>19<br>3<br>26<br>7<br>17<br>17<br>17<br>12<br>22<br>21<br>20<br>28<br>25<br>10<br>0<br>0<br>28<br>17<br>27<br>31  |  |
| 36 Dayton  1988 - (10-2) CCIW CHAMPIONS & NCAA III SEMIFINALS 45 Lake Forest 21 Elmhurst 27 North Park 21 Carroll 30 Wheaton 28 Illinois Wesleyan 35 Carthage 14 Millikin 41 North Central NCAA PLAYOFFS 25 Adrian 28 Wittenberg 17 Central (2 OT)  1989 - (8-2) NCAA DIVISION III PLAYOF 34 Lake Forest 37 Elmhurst 48 North Park 24 Carroll 24 Wheaton 10 Illinois Wesleyan 48 Carthage 8 Millikin 17 North Central NCAA PLAYOFFS 12 Millikin  | 38 DIVISION 6 7 0 24 13 6 0 12 6 7 14 23 FFS 0 0 7 7 6 333 6  | 1999<br>1995<br>21<br>35<br>12<br>47<br>53<br>35<br>36<br>27<br>24<br>1996<br>14<br>49<br>12<br>18<br>52<br>39<br>7<br>40<br>27<br>1997<br>CCIV<br>30<br>51<br>28<br>42<br>28<br>42<br>22  | 5-99: 34-13 in five y - (6-3) UW-Platteville Adrian Illinois Wesleyan North Central North Park Elmhurst Millikin Wheaton Carthage 5- (5-4) Wartburg Benedictine Wheaton Carthage North Park North Central Illinois Wesleyan Elmhurst Millikin VCHAMPIONS Wartburg (OT) Benedictine Wheaton Carthage North Park North Central Illinois Wesleyan Elmhurst Millikin VCHAMPIONS Wartburg (OT) Benedictine Wheaton Carthage North Park North Central Illinois Wesleyan  | 24<br>14<br>28<br>7<br>14<br>7<br>0<br>35<br>0<br>17<br>0<br>16<br>28<br>0<br>13<br>24<br>7<br>0   | 65<br>27<br>58<br>41<br>58<br>34<br>14<br>2003<br>15<br>0<br>27<br>27<br>20<br>48<br>24<br>28<br>56<br>27<br>2004<br>38<br>29<br>30<br>24<br>410<br>38<br>20<br>38<br>20<br>30<br>20<br>30<br>30<br>30<br>30<br>30<br>30<br>30<br>30<br>30<br>30<br>30<br>30<br>30  | North Central Illinois Wesleyan North Park Millikin Elmhurst Carthage Wheaton - (7-3) UW-Stevens Point Central of Iowa UW-Platteville North Central Illinois Wesleyan North Park Millikin Elmhurst Carthage Wheaton - (7-3) Central of Iowa Uyper Iowa UW-Platteville North Park Carthage Wheaton - (10-2)  | 0<br>10<br>8<br>14<br>0<br>28<br>38<br>19<br>3<br>26<br>7<br>17<br>17<br>17<br>12<br>22<br>21<br>20<br>28<br>25<br>10<br>0<br>0<br>28<br>17<br>27<br>27<br>31<br>39  |  |
| 36 Dayton  1988 - (10-2) CCIW CHAMPIONS & NCAA III SEMIFINALS 45 Lake Forest 21 Elmhurst 27 North Park 21 Carroll 30 Wheaton 28 Illinois Wesleyan 35 Carthage 14 Millikin 41 North Central NCAA PLAYOFFS 25 Adrian 28 Wittenberg 17 Central (2 OT)  1989 - (8-2) NCAA DIVISION III PLAYOF 34 Lake Forest 37 Elmhurst 48 North Park 24 Carroll 24 Wheaton 10 Illinois Wesleyan 48 Carthage 8 Millikin 17 North Central NCAA PLAYOFFS 12 Millikin  1990 - (8-2)  | 38  DIVISION  6 7 0 24 13 6 0 12 6 7 14 23  FFS 0 0 7 7 6 33 6 21                                       | 1999<br>1995<br>21<br>35<br>12<br>47<br>53<br>35<br>36<br>27<br>24<br>1996<br>14<br>49<br>12<br>18<br>52<br>37<br>40<br>27<br>1997<br>CCIV<br>30<br>51<br>21<br>28<br>42<br>25<br>50   | 5-99: 34-13 in five y - (6-3) UW-Platteville Adrian Illinois Wesleyan North Central North Park Elmhurst Millikin Wheaton Carthage 5- (5-4) Wartburg Benedictine Wheaton Carthage North Park North Central Illinois Wesleyan Elmhurst Millikin - (7-2) V CHAMPIONS Wartburg (OT) Benedictine Wheaton Carthage North Park North Central Illinois Wesleyan Elmhurst Wheaton Carthage North Park North Central Illinois Wesleyan Elmhurst Wheaton Carthage North Park North Central Illinois Wesleyan Elmhurst   | 24<br>14<br>28<br>7<br>14<br>7<br>0<br>35<br>0<br>17<br>0<br>16<br>28<br>0<br>13<br>24<br>7<br>0   | 65<br>27<br>58<br>41<br>58<br>41<br>2003<br>15<br>0<br>27<br>27<br>20<br>48<br>24<br>28<br>56<br>27<br>2004<br>38<br>42<br>35<br>30<br>24<br>49<br>10<br>38<br>2005<br>CCIW   | North Central Illinois Wesleyan North Park Millikin Elmhurst Carthage Wheaton - (7-3) UW-Stevens Point Central of Iowa UW-Platteville North Central Illinois Wesleyan North Park Millikin Elmhurst Carthage Wheaton - (7-3) Central of Iowa UW-Platteville North Park Carthage Wheaton - (7-4) Central of Iowa Upper Iowa UW-Platteville North Park Carthage Illinois Wesleyan Millikin Elmhurst North Central Wheaton - (10-2) ( CHAMPIONS & NCAA  | 0<br>10<br>8<br>14<br>0<br>28<br>38<br>19<br>3<br>26<br>7<br>17<br>17<br>17<br>12<br>22<br>21<br>20<br>28<br>25<br>10<br>0<br>0<br>28<br>17<br>27<br>27<br>31<br>39  |  |
| 36 Dayton  1988 - (10-2) CCIW CHAMPIONS & NCAA III SEMIFINALS 45 Lake Forest 21 Elmhurst 27 North Park 21 Carroll 30 Wheaton 28 Illinois Wesleyan 35 Carthage 14 Millikin 41 North Central NCAA PLAYOFFS 25 Adrian 28 Wittenberg 17 Central (2 OT)  1989 - (8-2) NCAA DIVISION III PLAYOF 34 Lake Forest 37 Elmhurst 48 North Park 24 Carroll 24 Wheaton 10 Illinois Wesleyan 48 Carthage 8 Millikin 17 North Central NCAA PLAYOFFS 12 Millikin  1990 - (8-2) CCIW CHAMPIONS & NCAA  | 38  DIVISION  6 7 0 24 13 6 0 12 6 7 14 23  FFS 0 0 7 7 6 33 6 21                                       | 1999<br>1995<br>21<br>35<br>12<br>47<br>53<br>35<br>36<br>27<br>24<br>1996<br>14<br>49<br>12<br>18<br>52<br>39<br>7<br>40<br>27<br>1997<br>CCIV<br>30<br>51<br>28<br>42<br>28<br>42<br>22  | 5-99: 34-13 in five y - (6-3) UW-Platteville Adrian Illinois Wesleyan North Central North Park Elmhurst Millikin Wheaton Carthage 5- (5-4) Wartburg Benedictine Wheaton Carthage North Park North Central Illinois Wesleyan Elmhurst Millikin VCHAMPIONS Wartburg (OT) Benedictine Wheaton Carthage North Park North Central Illinois Wesleyan Elmhurst Millikin VCHAMPIONS Wartburg (OT) Benedictine Wheaton Carthage North Park North Central Illinois Wesleyan  | 24<br>14<br>28<br>7<br>14<br>7<br>0<br>35<br>0<br>17<br>0<br>16<br>28<br>0<br>13<br>24<br>7<br>0   | 65<br>27<br>58<br>41<br>58<br>34<br>14<br>2003<br>15<br>0<br>27<br>27<br>20<br>48<br>24<br>28<br>56<br>27<br>2004<br>38<br>29<br>23<br>42<br>35<br>30<br>24<br>49<br>10<br>38<br>20<br>21<br>10<br>10<br>10<br>10<br>10<br>10<br>10<br>10<br>10<br>10<br>10<br>10<br>10   | North Central Illinois Wesleyan North Park Millikin Elmhurst Carthage Wheaton  - (7-3) UW-Stevens Point Central of Iowa UW-Platteville North Central Illinois Wesleyan North Park Millikin Elmhurst Carthage Wheaton  - (7-3) Central of Iowa Upper Iowa Upper Iowa Upper Iowa Upper Iowa Um-Platteville North Park Carthage Illinois Wesleyan Millikin Elmhurst North Central Wheaton  - (10-2) / CHAMPIONS & NCAA /AYOFFS   | 0<br>10<br>8<br>8<br>14<br>0<br>28<br>38<br>19<br>3<br>26<br>7<br>17<br>17<br>22<br>21<br>20<br>28<br>7<br>28<br>25<br>10<br>0<br>28<br>17<br>27<br>31<br>39<br>DIVISION   |  |
| 36 Dayton  1988 - (10-2) CCIW CHAMPIONS & NCAA III SEMIFINALS 45 Lake Forest 21 Elmhurst 27 North Park 21 Carroll 30 Wheaton 28 Illinois Wesleyan 35 Carthage 14 Millikin 41 North Central NCAA PLAYOFFS 25 Adrian 28 Wittenberg 17 Central (2 OT)  1989 - (8-2) NCAA DIVISION III PLAYOF 34 Lake Forest 37 Elmhurst 48 North Park 24 Carroll 24 Wheaton 10 Illinois Wesleyan 48 Carthage 8 Millikin 17 North Central NCAA PLAYOFFS 12 Millikin  1990 - (8-2) CCIW CHAMPIONS & NCAA  | 38  DIVISION  6 7 0 24 13 6 0 12 6 7 14 23  FFS 0 0 7 7 20 7 6 33 6 21  DIVISION                        | 1999<br>1995<br>121<br>35<br>124<br>47<br>53<br>336<br>27<br>24<br>1996<br>14<br>49<br>12<br>18<br>52<br>39<br>7<br>40<br>27<br>1997<br>CCIV<br>30<br>51<br>21<br>22<br>42<br>22<br>50<br>18   | 5-99: 34-13 in five y - (6-3) UW-Platteville Adrian Illinois Wesleyan North Central North Park Elmhurst Millikin Wheaton Carthage 6- (5-4) Wartburg Benedictine Wheaton Carthage North Park North Central Illinois Wesleyan Elmhurst Millikin V- (7-2) V CHAMPIONS Wartburg (OT) Benedictine Wheaton Carthage North Park North Central Illinois Wesleyan Elmhurst Willikin V- (7-2) V CHAMPIONS Wartburg (OT) Benedictine Wheaton Carthage North Park North Central Illinois Wesleyan Elmhurst Millikin  | 24<br>14<br>28<br>7<br>14<br>7<br>0<br>35<br>0<br>17<br>0<br>16<br>28<br>0<br>13<br>24<br>7<br>0   | 65<br>27<br>58<br>41<br>58<br>34<br>14<br>2003<br>15<br>0<br>27<br>27<br>20<br>48<br>24<br>28<br>56<br>27<br>2004<br>38<br>29<br>30<br>24<br>410<br>38<br>2005<br>CCIW<br>III Pl<br>24  | North Central Illinois Wesleyan North Park Millikin Elmhurst Carthage Wheaton - (7-3) UW-Stevens Point Central of Iowa UW-Platteville North Central Illinois Wesleyan North Park Millikin Elmhurst Carthage Wheaton - (7-3) Central of Iowa UM-Platteville North Park Millikin Elmhurst Carthage UW-Platteville North Park Carthage Illinois Wesleyan Millikin Elmhurst North Park Carthage Illinois Wesleyan Millikin Elmhurst North Central Wheaton - (10-2) ( CHAMPIONS & NCAA AYOFFS Central of Iowa  | 0<br>10<br>8<br>8<br>14<br>0<br>28<br>38<br>19<br>3<br>26<br>7<br>17<br>17<br>22<br>21<br>20<br>28<br>7<br>28<br>25<br>10<br>0<br>0<br>28<br>17<br>27<br>31<br>39  |  |
| 36 Dayton  1988 - (10-2) CCIW CHAMPIONS & NCAA III SEMIFINALS 45 Lake Forest 21 Elmhurst 27 North Park 21 Carroll 30 Wheaton 28 Illinois Wesleyan 35 Carthage 14 Millikin 41 North Central NCAA PLAYOFFS 25 Adrian 28 Wittenberg 17 Central (2 OT)  1989 - (8-2) NCAA DIVISION III PLAYOF 34 Lake Forest 37 Elmhurst 48 North Park 24 Carroll 24 Wheaton 10 Illinois Wesleyan 48 Carthage 8 Millikin 17 North Central NCAA PLAYOFFS 12 Millikin  1990 - (8-2) CCIW CHAMPIONS & NCAA  | 38  DIVISION  6 7 0 24 13 6 0 12 6 7 14 23  FFS 0 0 7 7 6 33 6 21                                       | 1999<br>1995<br>121<br>35<br>124<br>47<br>53<br>336<br>27<br>24<br>1996<br>14<br>49<br>12<br>18<br>52<br>39<br>7<br>40<br>27<br>1997<br>CCIV<br>30<br>51<br>21<br>22<br>42<br>22<br>50<br>18   | 5-99: 34-13 in five y - (6-3) UW-Platteville Adrian Illinois Wesleyan North Central North Park Elmhurst Millikin Wheaton Carthage 5- (5-4) Wartburg Benedictine Wheaton Carthage North Park North Central Illinois Wesleyan Elmhurst Millikin - (7-2) V CHAMPIONS Wartburg (OT) Benedictine Wheaton Carthage North Park North Central Illinois Wesleyan Elmhurst Wheaton Carthage North Park North Central Illinois Wesleyan Elmhurst Wheaton Carthage North Park North Central Illinois Wesleyan Elmhurst   | 24<br>14<br>28<br>7<br>14<br>7<br>0<br>35<br>0<br>17<br>0<br>16<br>28<br>0<br>13<br>24<br>7<br>0   | 65<br>27<br>58<br>41<br>58<br>34<br>14<br>2003<br>15<br>0<br>27<br>27<br>20<br>48<br>24<br>28<br>56<br>27<br>2004<br>38<br>29<br>23<br>42<br>35<br>30<br>24<br>49<br>10<br>38<br>20<br>21<br>10<br>10<br>10<br>10<br>10<br>10<br>10<br>10<br>10<br>10<br>10<br>10<br>10   | North Central Illinois Wesleyan North Park Millikin Elmhurst Carthage Wheaton  - (7-3) UW-Stevens Point Central of Iowa UW-Platteville North Central Illinois Wesleyan North Park Millikin Elmhurst Carthage Wheaton  - (7-3) Central of Iowa Upper Iowa Upper Iowa Upper Iowa Upper Iowa Um-Platteville North Park Carthage Illinois Wesleyan Millikin Elmhurst North Central Wheaton  - (10-2) / CHAMPIONS & NCAA /AYOFFS   | 0<br>10<br>8<br>8<br>14<br>0<br>28<br>38<br>19<br>3<br>26<br>7<br>17<br>17<br>22<br>21<br>20<br>28<br>7<br>28<br>25<br>10<br>0<br>28<br>17<br>27<br>31<br>39<br>DIVISION   |  |
| 36 Dayton  1988 - (10-2) CCIW CHAMPIONS & NCAA III SEMIFINALS 45 Lake Forest 21 Elmhurst 27 North Park 21 Carroll 30 Wheaton 28 Illinois Wesleyan 35 Carthage 14 Millikin 41 North Central NCAA PLAYOFFS 25 Adrian 28 Wittenberg 17 Central (2 OT)  1989 - (8-2) NCAA DIVISION III PLAYOF 34 Lake Forest 37 Elmhurst 48 North Park 24 Carroll 24 Wheaton 10 Illinois Wesleyan 48 Carthage 8 Millikin 17 North Central NCAA PLAYOFFS 12 Millikin  1990 - (8-2) CCIW CHAMPIONS & NCAA III PLAYOFS 37 North Central 11 Minnesota-Morris 21 Minnesota-Morris 21 Minnesota-Morris 21 Elmhurst   | 38  DIVISION  6 7 0 24 13 6 0 12 6 7 14 23  FFS 0 0 0 7 7 20 7 6 33 6 21  DIVISION  12 16 0             | 1999<br>1995<br>121<br>35<br>124<br>47<br>53<br>336<br>27<br>24<br>1996<br>14<br>49<br>12<br>18<br>52<br>39<br>7<br>40<br>27<br>1997<br>CCIV<br>30<br>51<br>21<br>28<br>28<br>22<br>21<br>21<br>21<br>21<br>21<br>21<br>21<br>21<br>21<br>21<br>21<br>21   | 5-99: 34-13 in five y - (6-3) UW-Platteville Adrian Illinois Wesleyan North Central North Park Elmhurst Millikin Wheaton Carthage 6- (5-4) Wartburg Benedictine Wheaton Carthage North Park North Central Illinois Wesleyan Elmhurst Millikin 7- (7-2) V CHAMPIONS Wartburg (OT) Benedictine Wheaton Carthage North Park North Central Illinois Wesleyan Elmhurst Millikin 7- (7-2) V CHAMPIONS Wartburg (OT) Benedictine Wheaton Carthage North Park North Central Illinois Wesleyan Elmhurst Millikin 8- (7-2) Hope UW-Platteville   | 24<br>14<br>28<br>7<br>14<br>7<br>0<br>35<br>0<br>17<br>0<br>16<br>28<br>0<br>13<br>24<br>7<br>0<br>33<br>0<br>16<br>21<br>3<br>14<br>21<br>3<br>14<br>0   | 65<br>27<br>58<br>41<br>58<br>34<br>14<br>2003<br>15<br>0<br>27<br>27<br>20<br>48<br>28<br>56<br>27<br>20<br>48<br>28<br>56<br>27<br>20<br>48<br>49<br>10<br>38<br>2005<br>CCIW<br>III Pl<br>42<br>45<br>55<br>55<br>65<br>65<br>65<br>65<br>65<br>65<br>65<br>65<br>65<br>65<br>65                               | North Central Illinois Wesleyan North Park Millikin Elmhurst Carthage Wheaton - (7-3) UW-Stevens Point Central of Iowa UW-Platteville North Central Illinois Wesleyan North Park Millikin Elmhurst Carthage Wheaton - (7-3) Central of Iowa Upper Iowa Upper Iowa Upper Iowa UW-Platteville North Park Carthage Illinois Wesleyan Millikin Elmhurst North Central Wheaton - (10-2) ( CHAMPIONS & NCAA AYOFFS Central of Iowa Catholic University UW-Platteville North Park  | 0<br>10<br>8<br>14<br>0<br>28<br>38<br>19<br>3<br>26<br>7<br>17<br>17<br>17<br>12<br>22<br>21<br>20<br>28<br>25<br>10<br>0<br>28<br>17<br>27<br>31<br>39<br>DIVISION   |  |
| 36 Dayton  1988 - (10-2) CCIW CHAMPIONS & NCAA III SEMIFINALS 45 Lake Forest 21 Elmhurst 27 North Park 21 Carroll 30 Wheaton 28 Illinois Wesleyan 35 Carthage 14 Millikin 41 North Central NCAA PLAYOFFS 25 Adrian 28 Wittenberg 17 Central (2 OT)  1989 - (8-2) NCAA DIVISION III PLAYOF 34 Lake Forest 37 Elmhurst 48 North Park 24 Carroll 24 Wheaton 10 Illinois Wesleyan 48 Carthage 8 Millikin 17 North Central NCAA PLAYOFFS 12 Millikin  1990 - (8-2) CCIW CHAMPIONS & NCAA III PLAYOFFS 37 North Central 21 Minnesota-Morris 41 Elmhurst 43 North Park  | 38  DIVISION  6 7 0 24 13 6 0 12 6 7 14 23  FFS 0 0 0 7 7 6 33 6 21  DIVISION  12 16 0 0                | 1999<br>1995<br>121<br>35<br>122<br>47<br>53<br>35<br>36<br>27<br>24<br>1996<br>14<br>49<br>12<br>18<br>52<br>7<br>40<br>27<br>1997<br>CCIV<br>30<br>51<br>28<br>42<br>2<br>2<br>50<br>18  | 5-99: 34-13 in five y - (6-3) UW-Platteville Adrian Illinois Wesleyan North Central North Park Elmhurst Millikin Wheaton Carthage 5- (5-4) Wartburg Benedictine Wheaton Carthage North Park North Central Illinois Wesleyan Elmhurst Millikin 7- (7-2) V CHAMPIONS Wartburg (OT) Benedictine Wheaton Carthage North Park North Central Illinois Wesleyan Elmhurst Millikin 7- (7-2) V CHAMPIONS Wartburg (OT) Benedictine Wheaton Carthage North Park North Central Illinois Wesleyan Elmhurst Millikin 3- (7-2) Hope UW-Platteville Millikin (OT)   | 24<br>14<br>28<br>7<br>14<br>7<br>0<br>35<br>0<br>17<br>0<br>16<br>28<br>0<br>13<br>24<br>7<br>0<br>33<br>0<br>16<br>21<br>3<br>14<br>24<br>7<br>0   | 65<br>27<br>58<br>41<br>58<br>41<br>2003<br>15<br>0<br>27<br>27<br>20<br>48<br>24<br>28<br>56<br>27<br>2004<br>38<br>29<br>23<br>42<br>35<br>30<br>24<br>49<br>10<br>38<br>20<br>56<br>27<br>27<br>27<br>27<br>27<br>28<br>29<br>29<br>29<br>29<br>29<br>29<br>29<br>29<br>29<br>29<br>29<br>29<br>29             | North Central Illinois Wesleyan North Park Millikin Elmhurst Carthage Wheaton - (7-3) UW-Stevens Point Central of Iowa UW-Platteville North Central Illinois Wesleyan North Park Millikin Elmhurst Carthage Wheaton - (7-3) Central of Iowa UW-Platteville North Park Carthage Illinois Wesleyan Millikin Elmhurst Carthage Illinois Wesleyan Millikin Elmhurst North Central Wheaton - (10-2) / CHAMPIONS & NCAA AYOFFS Central of Iowa Catholic University UW-Platteville North Park Carthage   | 0<br>10<br>8<br>8<br>14<br>0<br>28<br>38<br>19<br>3<br>26<br>7<br>17<br>17<br>22<br>21<br>20<br>28<br>7<br>28<br>25<br>10<br>0<br>0<br>28<br>17<br>27<br>27<br>31<br>39<br>DIVISION  |  |
| 36 Dayton  1988 - (10-2) CCIW CHAMPIONS & NCAA III SEMIFINALS 45 Lake Forest 21 Elmhurst 27 North Park 21 Carroll 30 Wheaton 28 Illinois Wesleyan 35 Carthage 14 Millikin 41 North Central NCAA PLAYOFFS 25 Adrian 28 Wittenberg 17 Central (2 OT)  1989 - (8-2) NCAA DIVISION III PLAYOF 34 Lake Forest 37 Elmhurst 48 North Park 24 Carroll 24 Wheaton 10 Illinois Wesleyan 48 Carthage 8 Millikin 17 North Central NCAA PLAYOFFS 12 Millikin  1990 - (8-2) CCIW CHAMPIONS & NCAA III PLAYOFFS 12 Millikin  1990 - (8-2) CCIW CHAMPIONS & NCAA III PLAYOFFS 37 North Central 21 Minnesota-Morris 41 Elmhurst 43 North Park 43 North Park   | 38  DIVISION  6 7 0 24 13 6 0 12 6 7 14 23  FS 0 0 7 7 20 7 6 33 6 21  DIVISION  12 16 0 0 14           | 1999<br>1995<br>121<br>35<br>127<br>47<br>53<br>336<br>27<br>24<br>1996<br>14<br>49<br>12<br>18<br>52<br>39<br>7<br>40<br>27<br>1997<br>CCIV<br>30<br>51<br>128<br>42<br>25<br>18<br>42<br>18<br>42<br>16<br>16<br>16<br>16<br>16<br>16<br>16<br>16<br>16<br>16<br>16<br>16<br>16                  | 5-99: 34-13 in five y - (6-3) UW-Platteville Adrian Illinois Wesleyan North Central North Park Elmhurst Millikin Wheaton Carthage 6- (5-4) Wartburg Benedictine Wheaton Carthage North Park North Central Illinois Wesleyan Elmhurst Millikin 7- (7-2) V CHAMPIONS Wartburg (OT) Benedictine Wheaton Carthage North Park North Central Illinois Wesleyan Elmhurst Millikin 7- (7-2) V CHAMPIONS Wartburg (OT) Benedictine Wheaton Carthage North Park North Central Illinois Wesleyan Elmhurst Millikin 3- (7-2) Hope UW-Platteville Millikin (OT) Illinois Wesleyan   | 24<br>14<br>28<br>7<br>14<br>7<br>0<br>35<br>0<br>17<br>0<br>16<br>28<br>0<br>13<br>24<br>7<br>0<br>33<br>0<br>16<br>21<br>3<br>14<br>24<br>7<br>0   | 65<br>27<br>58<br>41<br>58<br>34<br>14<br>2003<br>15<br>0<br>27<br>20<br>48<br>24<br>28<br>56<br>27<br>2004<br>38<br>29<br>23<br>42<br>35<br>30<br>24<br>49<br>10<br>38<br>24<br>49<br>10<br>38<br>24<br>49<br>10<br>38<br>49<br>10<br>49<br>49<br>49<br>49<br>49<br>49<br>49<br>49<br>49<br>49<br>49<br>49<br>49 | North Central Illinois Wesleyan North Park Millikin Elmhurst Carthage Wheaton - (7-3) UW-Stevens Point Central of Iowa UW-Platteville North Central Illinois Wesleyan North Park Millikin Elmhurst Carthage Wheaton - (7-3) Central of Iowa UW-Platteville North Park Millikin Elmhurst Carthage UW-Platteville North Park Carthage Illinois Wesleyan Millikin Elmhurst North Central Wheaton - (10-2) / CHAMPIONS & NCAA AYOFFS Central of Iowa Catholic University UW-Platteville North Park Cathage Illinois Wesleyan Millikin Elmhurst North Central Wheaton - (10-2) / CHAMPIONS & NCAA AYOFFS Central of Iowa Catholic University UW-Platteville North Park Carthage Illinois Wesleyan  | 0<br>10<br>8<br>8<br>14<br>0<br>28<br>38<br>19<br>3<br>26<br>7<br>17<br>17<br>22<br>21<br>20<br>28<br>7<br>28<br>25<br>10<br>0<br>28<br>17<br>27<br>31<br>39<br>DIVISION<br>25<br>14<br>6<br>0<br>15   |  |
| 36 Dayton  1988 - (10-2) CCIW CHAMPIONS & NCAA III SEMIFINALS 45 Lake Forest 21 Elmhurst 27 North Park 21 Carroll 30 Wheaton 28 Illinois Wesleyan 35 Carthage 14 Millikin 41 North Central NCAA PLAYOFFS 25 Adrian 28 Wittenberg 17 Central (2 OT)  1989 - (8-2) NCAA DIVISION III PLAYOF 34 Lake Forest 37 Elmhurst 48 North Park 24 Carroll 24 Wheaton 10 Illinois Wesleyan 48 Carthage 8 Millikin 17 North Central NCAA PLAYOFFS 12 Millikin 1990 - (8-2) CCIW CHAMPIONS & NCAA III PLAYOFFS 37 North Central NCAA PLAYOFFS 37 North Central 11 PLAYOFFS 37 North Central 21 Minnesota-Morris 41 Elmhurst 43 North Park 43 North Park 44 Carroll 45 Carroll 46 Carroll 47 CARMPIONS & NCAA 48 CARTHAGE 48 MILLIKIN 49 O - (8-2) CCIW CHAMPIONS & NCAA 48 CARTHAGE 49 MILLIKIN 49 O - (8-2) CCIW CHAMPIONS & NCAA 49 CARTHAGE 40 MILLIKIN 41 MILLIKIN 42 MILLIKIN 43 NORTH PARK 44 NORTHAGE 45 NORTHAGE 46 NCAA 47 NORTHAGE 47 NORTHAGE 48 NORTHAGE 49 NORTHAGE 40 NORTHAGE 41 EIMHURST 41 NORTHAGE 41 EIMHURST 42 NORTHAGE 41 EIMHURST 43 NORTHAGE 41 EIMHURST 43 NORTHAGE 41 EIMHURST 43 NORTHAGE 41 EIMHURST 43 NORTHAGE 44 Wheaton | 38  DIVISION  6 7 0 24 13 6 0 12 6 7 14 23  FFS 0 0 7 7 20 7 6 33 6 21  DIVISION  12 16 0 0 0 14 7      | 1999<br>1995<br>121<br>47<br>53<br>35<br>36<br>27<br>24<br>1996<br>14<br>49<br>12<br>18<br>52<br>39<br>7<br>40<br>27<br>1997<br>CCIV<br>30<br>51<br>21<br>28<br>42<br>22<br>50<br>18<br>1998<br>1998<br>1998<br>1998<br>1998<br>1998<br>1998   | 5-99: 34-13 in five y i - (6-3) UW-Platteville Adrian Illinois Wesleyan North Central North Park Elmhurst Millikin Wheaton Carthage i - (5-4) Wartburg Benedictine Wheaton Carthage North Park North Central Illinois Wesleyan Elmhurst Millikin V - (7-2) V CHAMPIONS Wartburg (OT) Benedictine Wheaton Carthage North Park North Central Illinois Wesleyan Elmhurst Millikin S - (7-2) V CHAMPIONS Wartburg (OT) Benedictine Wheaton Carthage North Park North Central Illinois Wesleyan Elmhurst Millikin S - (7-2) Hope UW-Platteville Millikin (OT) Illinois Wesleyan Elmhurst Elmhurst Elmhurst Millikin (OT) Illinois Wesleyan Elmhurst Elmhurst  | 24<br>14<br>28<br>7<br>14<br>7<br>0<br>35<br>0<br>17<br>0<br>16<br>28<br>0<br>13<br>24<br>7<br>0<br>33<br>0<br>16<br>21<br>3<br>14<br>28<br>14<br>0<br>0   | 65<br>27<br>58<br>41<br>58<br>34<br>14<br>2003<br>15<br>0<br>27<br>27<br>20<br>48<br>56<br>27<br>20<br>48<br>56<br>27<br>20<br>48<br>29<br>23<br>49<br>10<br>38<br>20<br>55<br>49<br>10<br>38<br>49<br>11<br>49<br>49<br>49<br>49<br>49<br>49<br>49<br>49<br>49<br>49<br>49<br>49<br>49                           | North Central Illinois Wesleyan North Park Millikin Elmhurst Carthage Wheaton  - (7-3) UW-Stevens Point Central of Iowa UW-Platteville North Central Illinois Wesleyan North Park Millikin Elmhurst Carthage Wheaton  - (7-3) Central of Iowa Uy-Platteville North Park Millikin Elmhurst Carthage UW-Platteville North Park Carthage Illinois Wesleyan Millikin Elmhurst North Central Wheaton  - (10-2) / CHAMPIONS & NCAA AYOFFS Central of Iowa Catholic University UW-Platteville North Park Carthage Illinois Wesleyan Millikin Elmhurst North Central Wheaton  - (10-2) / CHAMPIONS & NCAA AYOFFS Central of Iowa Catholic University UW-Platteville North Park Carthage Illinois Wesleyan Millikin Elmhurst North Central UW-Platteville North Park Carthage                                  | 0<br>10<br>8<br>14<br>0<br>28<br>38<br>19<br>3<br>26<br>7<br>17<br>17<br>17<br>12<br>22<br>21<br>20<br>28<br>25<br>10<br>0<br>28<br>17<br>27<br>31<br>39<br>DIVISION   |  |
| 36 Dayton  1988 - (10-2) CCIW CHAMPIONS & NCAA III SEMIFINALS 45 Lake Forest 21 Elmhurst 27 North Park 21 Carroll 30 Wheaton 28 Illinois Wesleyan 35 Carthage 14 Millikin 41 North Central NCAA PLAYOFFS 25 Adrian 28 Wittenberg 17 Central (2 OT)  1989 - (8-2) NCAA DIVISION III PLAYOF 34 Lake Forest 37 Elmhurst 48 North Park 24 Carroll 24 Wheaton 10 Illinois Wesleyan 48 Carthage 8 Millikin 17 North Central NCAA PLAYOFFS 12 Millikin  1990 - (8-2) CCIW CHAMPIONS & NCAA III PLAYOFFS 37 North Central NCAA PLAYOFFS 37 North Central 1990 - (8-2) CCIW CHAMPIONS & NCAA III PLAYOFFS 37 North Central 21 Minnesota-Morris 41 Elmhurst 43 North Park 10 Carroll 24 Wheaton 21 Illinois Wesleyan   | 38  DIVISION  6 7 0 24 13 6 0 12 6 7 14 23  FFS 0 0 7 7 6 33 6 21  DIVISION  12 16 0 0 14 7 0           | 1999<br>1995<br>21<br>35<br>12<br>47<br>53<br>35<br>36<br>27<br>24<br>1996<br>14<br>49<br>12<br>18<br>52<br>39<br>7<br>40<br>27<br>1997<br>CCIV<br>30<br>51<br>28<br>42<br>2<br>2<br>18<br>42<br>2<br>39<br>40<br>27<br>40<br>40<br>40<br>40<br>40<br>40<br>40<br>40<br>40<br>40<br>40<br>40<br>40 | 5-99: 34-13 in five y - (6-3) UW-Platteville Adrian Illinois Wesleyan North Central North Park Elmhurst Millikin Wheaton Carthage 6- (5-4) Wartburg Benedictine Wheaton Carthage North Park North Central Illinois Wesleyan Elmhurst Millikin - (7-2) V CHAMPIONS Wartburg (OT) Benedictine Wheaton Carthage North Park North Central Illinois Wesleyan Elmhurst Millikin - (7-2) UCHAMPIONS Wartburg (OT) Benedictine Wheaton Carthage North Park North Central Illinois Wesleyan Elmhurst Millikin 3- (7-2) Hope UW-Platteville Millikin (OT) Illinois Wesleyan Elmhurst North Central   | 24<br>14<br>28<br>7<br>14<br>7<br>0<br>35<br>0<br>17<br>0<br>16<br>28<br>0<br>13<br>24<br>7<br>0<br>13<br>24<br>7<br>0<br>16<br>21<br>3<br>14<br>28<br>14<br>0   | 65<br>27<br>58<br>41<br>58<br>41<br>50<br>27<br>20<br>27<br>20<br>48<br>24<br>28<br>56<br>27<br>20<br>24<br>38<br>42<br>35<br>30<br>24<br>49<br>10<br>38<br>20<br>55<br>7<br>41<br>41<br>42<br>45<br>56<br>7<br>41<br>41<br>41<br>41<br>41<br>41<br>41<br>41<br>41<br>41<br>41<br>41<br>41                        | North Central Illinois Wesleyan North Park Millikin Elmhurst Carthage Wheaton - (7-3) UW-Stevens Point Central of Iowa UW-Platteville North Central Illinois Wesleyan North Park Millikin Elmhurst Carthage Wheaton - (7-3) Central of Iowa UW-Platteville North Park Millikin Elmhurst Carthage Illinois Wesleyan Millikin Elmhurst North Park Carthage Illinois Wesleyan Millikin Elmhurst North Central Wheaton - (10-2) / CHAMPIONS & NCAA AYOFFS Central of Iowa Catholic University UW-Platteville North Park Carthage Illinois Wesleyan Millikin Elmhurst North Central Wheaton  | 0<br>10<br>8<br>8<br>14<br>0<br>28<br>38<br>19<br>3<br>26<br>7<br>17<br>17<br>22<br>21<br>20<br>28<br>7<br>28<br>25<br>10<br>0<br>0<br>28<br>17<br>27<br>27<br>27<br>28<br>27<br>28<br>28<br>29<br>20<br>20<br>20<br>20<br>20<br>20<br>20<br>20<br>20<br>20<br>20<br>20<br>20                        |  |
| 36 Dayton  1988 - (10-2) CCIW CHAMPIONS & NCAA III SEMIFINALS 45 Lake Forest 21 Elmhurst 27 North Park 21 Carroll 30 Wheaton 28 Illinois Wesleyan 35 Carthage 14 Millikin 41 North Central NCAA PLAYOFFS 25 Adrian 28 Wittenberg 17 Central (2 OT)  1989 - (8-2) NCAA DIVISION III PLAYOF 34 Lake Forest 37 Elmhurst 48 North Park 24 Carroll 24 Wheaton 10 Illinois Wesleyan 48 Carthage 8 Millikin 17 North Central NCAA PLAYOFFS 12 Millikin  1990 - (8-2) CCIW CHAMPIONS & NCAA III PLAYOFFS 12 Millikin  1990 - (8-2) CCIW CHAMPIONS & NCAA III PLAYOFFS 37 North Central 21 Minnesota-Morris 41 Elmhurst 43 North Park 43 North Park 44 Wheaton 21 Illinois Wesleyan 48 Carthage   | 38  DIVISION  6 7 0 24 13 6 0 12 6 7 14 23  FS 0 0 7 7 20 7 6 33 6 21  DIVISION  12 16 0 0 14 7 0 0 0   | 1999<br>1995<br>121<br>35<br>122<br>47<br>53<br>336<br>27<br>24<br>1996<br>149<br>12<br>18<br>52<br>39<br>7<br>40<br>27<br>1997<br>20<br>10<br>10<br>10<br>10<br>10<br>10<br>10<br>10<br>10<br>10<br>10<br>10<br>10  | 5-99: 34-13 in five y - (6-3) UW-Platteville Adrian Illinois Wesleyan North Central North Park Elmhurst Millikin Wheaton Carthage 6- (5-4) Wartburg Benedictine Wheaton Carthage North Park North Central Illinois Wesleyan Elmhurst Millikin 7- (7-2) V CHAMPIONS Wartburg (0T) Benedictine Wheaton Carthage North Park North Central Illinois Wesleyan Elmhurst Millikin 7- (7-2) V CHAMPIONS Wartburg (0T) Benedictine Wheaton Carthage North Park North Central Illinois Wesleyan Elmhurst Millikin B - (7-2) Hope UW-Platteville Millikin (0T) Illinois Wesleyan Elmhurst North Central North Central Illinois Wesleyan Elmhurst North Central North Park   | 24<br>14<br>28<br>7<br>14<br>7<br>0<br>35<br>0<br>17<br>0<br>16<br>28<br>0<br>13<br>24<br>7<br>0<br>33<br>0<br>16<br>21<br>3<br>14<br>24<br>7<br>0<br>0  | 65<br>27<br>58<br>41<br>58<br>34<br>14<br>2003<br>15<br>0<br>27<br>27<br>20<br>48<br>24<br>28<br>56<br>27<br>2004<br>38<br>29<br>23<br>35<br>30<br>24<br>49<br>10<br>38<br>20<br>21<br>21<br>21<br>21<br>21<br>21<br>21<br>21<br>21<br>21<br>21<br>21<br>21   | North Central Illinois Wesleyan North Park Millikin Elmhurst Carthage Wheaton - (7-3) UW-Stevens Point Central of Iowa UW-Platteville North Central Illinois Wesleyan North Park Millikin Elmhurst Carthage Wheaton - (7-3) Central of Iowa Uy-Platteville North Park Millikin Elmhurst Carthage Illinois Wesleyan Millikin Elmhurst North Central Wheaton - (10-2) (CHAMPIONS & NCAA AYOFFS Central of Iowa Catholic University UW-Platteville North Park Carthage Illinois Wesleyan Millikin Elmhurst North Central Wheaton - (10-2) Illinois Wesleyan Millikin Elmhurst North Park Catholic University UW-Platteville North Park Carthage Illinois Wesleyan Millikin Elmhurst North Central  | 0<br>10<br>8<br>8<br>14<br>0<br>28<br>38<br>19<br>3<br>26<br>7<br>17<br>17<br>22<br>21<br>20<br>28<br>25<br>10<br>0<br>28<br>17<br>27<br>31<br>39<br>DIVISION<br>25<br>26<br>14<br>6<br>0<br>15<br>0<br>42<br>17   |  |
| 36 Dayton  1988 - (10-2) CCIW CHAMPIONS & NCAA III SEMIFINALS 45 Lake Forest 21 Elmhurst 27 North Park 21 Carroll 30 Wheaton 28 Illinois Wesleyan 35 Carthage 14 Millikin 41 North Central NCAA PLAYOFFS 25 Adrian 28 Wittenberg 17 Central (2 OT)  1989 - (8-2) NCAA DIVISION III PLAYOF 34 Lake Forest 37 Elmhurst 48 North Park 24 Carroll 24 Wheaton 10 Illinois Wesleyan 48 Carthage 8 Millikin 17 North Central NCAA PLAYOFFS 12 Millikin  1990 - (8-2) CCIW CHAMPIONS & NCAA III PLAYOFFS 37 North Central NCAA PLAYOFFS 37 North Central 1 Minesota-Morris 41 Elmhurst 43 North Park 43 North Park 44 Carroll 24 Wheaton 10 Illinois Wesleyan 48 Carthage 48 Illinois Wesleyan 49 Carroll 21 Minesota-Morris 21 Elmhurst 41 Elmhurst 42 Wheaton 23 North Park 34 North Park 35 North Central 26 North Central 27 Millikin 28 Carthage 38 Carthage 39 Carthage 30 North Park 30 Carthage 31 Millikin  | 38  DIVISION  6 7 0 24 13 6 0 12 6 7 14 23  FFS 0 0 7 7 6 33 6 21  DIVISION  12 16 0 0 14 7 0           | 1999<br>1995<br>121<br>35<br>127<br>47<br>53<br>35<br>36<br>27<br>24<br>1996<br>14<br>49<br>12<br>18<br>52<br>39<br>7<br>40<br>27<br>1997<br>CCIV<br>30<br>51<br>21<br>28<br>28<br>22<br>42<br>25<br>18<br>1996<br>21<br>21<br>21<br>21<br>21<br>21<br>21<br>21<br>21<br>21<br>21<br>21<br>21      | 5-99: 34-13 in five y i - (6-3) UW-Platteville Adrian Illinois Wesleyan North Central North Park Elmhurst Millikin Wheaton Carthage i - (5-4) Wartburg Benedictine Wheaton Carthage North Park North Central Illinois Wesleyan Elmhurst Millikin V - (7-2) V CHAMPIONS Wartburg (OT) Benedictine Wheaton Carthage North Park North Central Illinois Wesleyan Elmhurst Millikin S - (7-2) Hope UW-Platteville Millikin (OT) Illinois Wesleyan Elmhurst Millikin S - (7-2) Hope UW-Platteville Millikin (OT) Illinois Wesleyan Elmhurst North Central North Park North Central | 24<br>14<br>28<br>7<br>14<br>7<br>0<br>35<br>0<br>17<br>0<br>16<br>28<br>0<br>13<br>24<br>7<br>0<br>33<br>0<br>16<br>21<br>3<br>14<br>28<br>14<br>0<br>0<br>14<br>0<br>0<br>14<br>0<br>0<br>16<br>16<br>17<br>18<br>18<br>18<br>18<br>18<br>18<br>18<br>18<br>18<br>18<br>18<br>18<br>18 | 65<br>27<br>58<br>41<br>58<br>34<br>14<br>2003<br>15<br>0<br>27<br>20<br>48<br>24<br>28<br>527<br>2004<br>38<br>29<br>23<br>42<br>35<br>30<br>24<br>49<br>10<br>38<br>20<br>52<br>47<br>47<br>49<br>49<br>40<br>40<br>40<br>40<br>40<br>40<br>40<br>40<br>40<br>40<br>40<br>40<br>40                              | North Central Illinois Wesleyan North Park Millikin Elmhurst Carthage Wheaton  - (7-3) UW-Stevens Point Central of Iowa UW-Platteville North Central Illinois Wesleyan North Park Millikin Elmhurst Carthage Wheaton  - (7-3) Central of Iowa UW-Platteville North Park Millikin Elmhurst Carthage UW-Platteville North Park Carthage Illinois Wesleyan Millikin Elmhurst North Central Wheaton  - (10-2) / CHAMPIONS & NCAA AYOFFS Central of Iowa Catholic University UW-Platteville North Park Carthage Illinois Wesleyan Millikin Elmhurst North Central Wheaton  - (10-2) / CHAMPIONS & NCAA AYOFFS Central of Iowa Catholic University UW-Platteville North Park Carthage Illinois Wesleyan Millikin Elmhurst North Central Wheaton   | 0<br>10<br>8<br>8<br>14<br>0<br>28<br>38<br>19<br>3<br>26<br>7<br>17<br>17<br>22<br>21<br>20<br>28<br>7<br>28<br>25<br>10<br>0<br>0<br>28<br>17<br>27<br>27<br>27<br>28<br>27<br>28<br>28<br>29<br>20<br>20<br>20<br>20<br>20<br>20<br>20<br>20<br>20<br>20<br>20<br>20<br>20                        |  |
| 36 Dayton  1988 - (10-2) CCIW CHAMPIONS & NCAA III SEMIFINALS 45 Lake Forest 21 Elmhurst 27 North Park 21 Carroll 30 Wheaton 28 Illinois Wesleyan 35 Carthage 14 Millikin 41 North Central NCAA PLAYOFFS 25 Adrian 28 Wittenberg 17 Central (2 OT)  1989 - (8-2) NCAA DIVISION III PLAYOF 34 Lake Forest 37 Elmhurst 48 North Park 24 Carroll 24 Wheaton 10 Illinois Wesleyan 48 Carthage 8 Millikin 17 North Central NCAA PLAYOFFS 12 Millikin  1990 - (8-2) CCIW CHAMPIONS & NCAA III PLAYOFFS 37 North Central NCAA PLAYOFFS 37 North Central 1990 - (8-2) CCIW CHAMPIONS & NCAA III PLAYOFFS 37 North Central 1990 - (8-2) CCIW CHAMPIONS & NCAA III PLAYOFFS 37 North Central 21 Minnesota-Morris 41 Elmhurst 43 North Park 10 Carroll 24 Wheaton 21 Illinois Wesleyan 48 Carthage 17 Millikin NCAA PLAYOFFS  | 38  DIVISION  6 7 0 24 13 6 0 12 6 7 14 23  FFS 0 0 0 7 7 6 33 6 21  DIVISION  12 16 0 0 14 7 0 0 12 16 | 1999<br>1995<br>121<br>35<br>122<br>47<br>53<br>336<br>27<br>24<br>1996<br>149<br>12<br>18<br>52<br>39<br>7<br>40<br>27<br>1997<br>20<br>10<br>10<br>10<br>10<br>10<br>10<br>10<br>10<br>10<br>10<br>10<br>10<br>10  | 5-99: 34-13 in five y - (6-3) UW-Platteville Adrian Illinois Wesleyan North Central North Park Elmhurst Millikin Wheaton Carthage 6- (5-4) Wartburg Benedictine Wheaton Carthage North Park North Central Illinois Wesleyan Elmhurst Millikin 7- (7-2) V CHAMPIONS Wartburg (0T) Benedictine Wheaton Carthage North Park North Central Illinois Wesleyan Elmhurst Millikin 7- (7-2) V CHAMPIONS Wartburg (0T) Benedictine Wheaton Carthage North Park North Central Illinois Wesleyan Elmhurst Millikin B - (7-2) Hope UW-Platteville Millikin (0T) Illinois Wesleyan Elmhurst North Central North Central Illinois Wesleyan Elmhurst North Central North Park   | 24<br>14<br>28<br>7<br>14<br>7<br>0<br>35<br>0<br>17<br>0<br>16<br>28<br>0<br>13<br>24<br>7<br>0<br>33<br>0<br>16<br>21<br>3<br>14<br>24<br>7<br>0<br>0  | 65<br>27<br>58<br>41<br>58<br>41<br>50<br>27<br>20<br>48<br>24<br>28<br>56<br>27<br>20<br>48<br>29<br>23<br>42<br>35<br>30<br>24<br>49<br>10<br>38<br>20<br>57<br>41<br>21<br>45<br>57<br>41<br>41<br>41<br>41<br>41<br>41<br>41<br>41<br>41<br>41<br>41<br>41<br>41  | North Central Illinois Wesleyan North Park Millikin Elmhurst Carthage Wheaton - (7-3) UW-Stevens Point Central of Iowa UW-Platteville North Central Illinois Wesleyan North Park Millikin Elmhurst Carthage Wheaton - (7-3) Central of Iowa UW-Platteville North Park Millikin Elmhurst Carthage Wheaton - (7-3) Central of Iowa Upper Iowa UW-Platteville North Park Carthage Illinois Wesleyan Millikin Elmhurst North Central Wheaton - (10-2) / CHAMPIONS & NCAA AYOFFS Central of Iowa Catholic University UW-Platteville North Park Carthage Illinois Wesleyan Millikin Elmhurst North Central Wheaton IllinoiFFS | 0<br>10<br>8<br>8<br>14<br>0<br>28<br>38<br>19<br>3<br>26<br>7<br>17<br>17<br>22<br>21<br>20<br>28<br>7<br>28<br>25<br>10<br>0<br>0<br>28<br>17<br>27<br>31<br>39<br>DIVISION<br>25<br>16<br>0<br>17<br>17<br>27<br>27<br>28<br>28<br>28<br>28<br>28<br>28<br>28<br>28<br>28<br>28<br>28<br>28<br>28 |  |
| 36 Dayton  1988 - (10-2) CCIW CHAMPIONS & NCAA III SEMIFINALS 45 Lake Forest 21 Elmhurst 27 North Park 21 Carroll 30 Wheaton 28 Illinois Wesleyan 35 Carthage 14 Millikin 41 North Central NCAA PLAYOFFS 25 Adrian 28 Wittenberg 17 Central (2 OT)  1989 - (8-2) NCAA DIVISION III PLAYOF 34 Lake Forest 37 Elmhurst 48 North Park 24 Carroll 24 Wheaton 10 Illinois Wesleyan 48 Carthage 8 Millikin 17 North Central NCAA PLAYOFFS 12 Millikin  1990 - (8-2) CCIW CHAMPIONS & NCAA III PLAYOFFS 37 North Central NCAA PLAYOFFS 37 North Central 1 Minesota-Morris 41 Elmhurst 43 North Park 43 North Park 44 Carroll 24 Wheaton 10 Illinois Wesleyan 48 Carthage 48 Illinois Wesleyan 49 Carroll 21 Minesota-Morris 21 Elmhurst 41 Elmhurst 42 Wheaton 23 North Park 34 North Park 35 North Central 26 North Central 27 Millikin 28 Carthage 38 Carthage 39 Carthage 30 North Park 30 Carthage 31 Millikin  | 38  DIVISION  6 7 0 24 13 6 0 12 6 7 14 23  FS 0 0 7 7 20 7 6 33 6 21  DIVISION  12 16 0 0 14 7 0 0 0   | 1999<br>1995<br>121<br>35<br>127<br>47<br>53<br>35<br>36<br>27<br>24<br>1996<br>14<br>49<br>12<br>18<br>52<br>39<br>7<br>40<br>27<br>1997<br>CCIV<br>30<br>51<br>21<br>28<br>28<br>22<br>42<br>25<br>18<br>1996<br>21<br>21<br>21<br>21<br>21<br>21<br>21<br>21<br>21<br>21<br>21<br>21<br>21      | 5-99: 34-13 in five y i - (6-3) UW-Platteville Adrian Illinois Wesleyan North Central North Park Elmhurst Millikin Wheaton Carthage i - (5-4) Wartburg Benedictine Wheaton Carthage North Park North Central Illinois Wesleyan Elmhurst Millikin V - (7-2) V CHAMPIONS Wartburg (OT) Benedictine Wheaton Carthage North Park North Central Illinois Wesleyan Elmhurst Millikin S - (7-2) Hope UW-Platteville Millikin (OT) Illinois Wesleyan Elmhurst Millikin S - (7-2) Hope UW-Platteville Millikin (OT) Illinois Wesleyan Elmhurst North Central North Park North Central | 24<br>14<br>28<br>7<br>14<br>7<br>0<br>35<br>0<br>17<br>0<br>16<br>28<br>0<br>13<br>24<br>7<br>0<br>33<br>0<br>16<br>21<br>3<br>14<br>28<br>14<br>0<br>0<br>14<br>0<br>0<br>14<br>0<br>0<br>16<br>16<br>17<br>18<br>18<br>18<br>18<br>18<br>18<br>18<br>18<br>18<br>18<br>18<br>18<br>18 | 65<br>27<br>58<br>41<br>58<br>41<br>50<br>27<br>20<br>48<br>24<br>28<br>56<br>27<br>20<br>48<br>29<br>23<br>42<br>35<br>30<br>24<br>49<br>10<br>38<br>20<br>57<br>41<br>21<br>45<br>57<br>41<br>41<br>41<br>41<br>41<br>41<br>41<br>41<br>41<br>41<br>41<br>41<br>41  | North Central Illinois Wesleyan North Park Millikin Elmhurst Carthage Wheaton  - (7-3) UW-Stevens Point Central of Iowa UW-Platteville North Central Illinois Wesleyan North Park Millikin Elmhurst Carthage Wheaton  - (7-3) Central of Iowa UW-Platteville North Park Millikin Elmhurst Carthage UW-Platteville North Park Carthage Illinois Wesleyan Millikin Elmhurst North Central Wheaton  - (10-2) / CHAMPIONS & NCAA AYOFFS Central of Iowa Catholic University UW-Platteville North Park Carthage Illinois Wesleyan Millikin Elmhurst North Central Wheaton  - (10-2) / CHAMPIONS & NCAA AYOFFS Central of Iowa Catholic University UW-Platteville North Park Carthage Illinois Wesleyan Millikin Elmhurst North Central Wheaton   | 0<br>10<br>8<br>8<br>14<br>0<br>28<br>38<br>19<br>3<br>26<br>7<br>17<br>17<br>22<br>21<br>20<br>28<br>25<br>10<br>0<br>28<br>17<br>27<br>31<br>39<br>DIVISION<br>25<br>26<br>14<br>6<br>0<br>15<br>0<br>42<br>17   |  |

### **AUGUSTANA COLLEGE AND BOB READE**


When Bob Reade assumed the reins of the Augustana College football program in the spring of 1979 few people in the administration of the Lutheran school near the banks of the Mississippi River in Rock Island, Illinois could have predicted the success which was going to become synonymous with the Vikings on the gridiron. A look at his past history, however, would have given a pretty good indication that the father of 11 children - he had nine when he took the job - knew how to build a powerful program.

He left behind a powerhouse at J.D. Darnall High School in Geneseo, Illinois where he compiled a record of 146-21-4 in 17 years with the Maple Leafs. His teams had just won three straight Illinois Class 3A championships from 1976-78 and from 1965-71 the Leafs rolled up what was then a state record 52 game unbeaten streak.

In 16 years at Augustana, the success never stopped as Reade compiled a record of 146-21-1 overall and 112-12-1 in the College Conference of Illinois & Wisconsin. His teams were in the NCAA Division III playoffs 11 times, including a national record 10 straight appearances from 1981-90. The Vikings won four straight NCAA Division III national titles from 1983-86. His legendary senior class of 1987 that was anchored by College Football Hall of Famer Lynn Thomsen on defense and spearheaded by Brad Price on offense, went through its entire career without a loss. That bunch compiled a record of 49-0-1 and had a hand in all four national championships. Augustana won 12 CCIW titles during Reade's time on the sidelines, including eight straight from 1981-88.

In January of 1998 he was awarded the prestigious Amos Alonzo Stagg Award by the American Football Coaches Association and in August of that same year was enshrined in the College Football Hall of Fame in South Bend, Indiana.

He won four straight national "Kodak Coach of the Year" awards as picked by the AFCA and was chosen CCIW "Coach of the Year" nine times. Starting with the first game of the 1983 season and ending with the second round of the 1987 playoffs, Augustana put together a streak of 60 games in a row without a loss (there was a 0-0 tie with Elmhurst to open the 1986 season) which still is an NCAA Division III record.



Bob Reade's coaching career at Augustana College spanned 16 years from 1979-94 and he won 146 games while losing just 23 and tieing one...His winning percentage of .867 is the second highest in college football history, trailing only Knute Rockne's mark of .881 (105-12-5 from 1918-30 at Notre Dame)...He won four straight "National Coach of the Year" awards.

It is also the second longest in NCAA history, regardless of division. His teams won 37 games in a row from the start of 1983 until that tie with Elmhurst and that winning streak was an NCAA Division III record until Mount Union broke it in 1999. It still is the sixth longest in NCAA history, again regardless of division.

His success with the Vikings football program put the Augustana name in front of the national media in an unheard of fashion for a Division III institution. The Vikings appeared on network television seven straight years from 1981-87 and nearly every major newspaper in the country from the Dallas Morning News to the New York Times ran features on the team's exploits. At the 1986 homecoming game the small and cramped press box at Ericson Field had reporters from USA Today, the Dallas Morning News and New York Newsday covering the Vikings and their remarkable run of success. The Wall Street Journal and Rolling Stone Magazine both ran features on the Vikings and Reade also managed to find time to write a book "Coaching Football Successfully" that was completed in the fall of 1983.

His formula for success was simple, but effective. Run the football and play good, hard-nosed

defense. A reporter for the Detroit News once wrote this about the Vikings following a 34-10 blowout of Hope in the 1986 playoffs. "Run down to the railroad tracks and wait for the 7:15 train heading into the city and then step in front of it. You would have about as good a chance as the Dutchmen did yesterday as the steamrollering express that is known as the Augustana Vikings football team ran roughshod over Hope here in Holland."

During his career the Blue & Gold - wearing the trademark jerseys with the long vertical stripes down the sleeves - would routinely average 300 yards per game rushing and give up less than 10 points per contest. His Vikings compiled a 76-7 record at home during his career, with three of those losses coming in the first season back in 1979. 11 times during his tenure Reade's team went undefeated at home. He retired in 1995 with a CCIW home field-winning streak of 18 straight dating back to a 33-8 loss to Millikin on November 4, 1989.

A total of 37 Vikings earned NCAA Division III All-American honors since Reade took over prior to the 1979 season, compared to just 11 in the school's previous years of football that began in 1893. He coached 10 Academic All-Americans and 106 players earned CCIW first team honors in his 16 years. 13 times a Viking was named the league's MVP.

He became the first coach in college football history to win 100 games in his first 10 years as a head coach when the Vikings beat Adrian 25-7 in the first round of the 1988 NCAA playoffs. During the decade of the 1980's, Augustana put together a remarkable record of 103-10-1 for a winning percentage of .908 which is the best single decade mark ever recorded in college football. His teams were always known for playing better as the season progressed, as evidenced by his record of 44-6 during the month of November.

| BOB READE'S RECO | ORD AT AUGUSTANA |
|------------------|------------------|
| O) (ED 41.1      | COTIAL           |

|   |        | OVI | =RA   | LL |       | CCI | w  |   |       |        |                 |
|---|--------|-----|-------|----|-------|-----|----|---|-------|--------|-----------------|
|   | YEAR   | W   | <br>L | T  | .PCT  | W   | L  | Т | .PCT  | CCIW   | NCAA PLAYOFFS   |
|   | 1979   | 6   | 3     | 0  | .667  | 5   | 3  | 0 | .625  | Fourth |                 |
|   | 1980   | 6   | 3     | 0  | .667  | 5   | 3  | 0 | .625  | Third  |                 |
|   | 1981   | 9   | 1     | 0  | .900  | 8   | 0  | 0 | 1.000 | FIRST  | Quarterfinals   |
|   | 1982   | 11  | 1     | 0  | .917  | 8   | 0  | 0 | 1.000 | FIRST  | Stagg Bowl      |
|   | 1983   | 12  | 0     | 0  | 1.000 | 8   | 0  | 0 | 1.000 | FIRST  | National Champs |
|   | 1984   | 12  | 0     | 0  | 1.000 | 8   | 0  | 0 | 1.000 | FIRST  | National Champs |
|   | 1985   | 13  | 0     | 0  | 1.000 | 8   | 0  | 0 | 1.000 | FIRST  | National Champs |
|   | 1986   | 12  | 0     | 1  | .958  | 7   | 0  | 1 | .938  | FIRST  | National Champs |
|   | 1987   | 10  | 1     | 0  | .909  | 8   | 0  | 0 | 1.000 | FIRST  | Quarterfinals   |
|   | 1988   | 10  | 2     | 0  | .833  | 7   | 1  | 0 | .875  | FIRST  | Semifinals      |
|   | 1989   | 8   | 2     | 0  | .800  | 7   | 1  | 0 | .875  | Second | First Round     |
|   | 1990   | 8   | 2     | 0  | .800  | 7   | 1  | 0 | .875  | FIRST  | First Round     |
|   | 1991   | 8   | 1     | 0  | .889  | 7   | 1  | 0 | .875  | FIRST  |                 |
|   | 1992   | 6   | 3     | 0  | .667  | 6   | 1  | 0 | .857  | Second |                 |
|   | 1993   | 7   | 2     | 0  | .778  | 7   | 0  | 0 | 1.000 | FIRST  |                 |
|   | 1994   | 8   | 2     | 0  | .800  | 6   | 1  | 0 | .857  | FIRST  | First Round     |
|   | CAREER | 146 | 23    | 1  | .867  | 112 | 12 | 1 | .900  |        |                 |
| ı |        |     |       |    |       |     |    |   |       |        |                 |

# YEAR BY YEAR SERIES RECORD WITH 2009 OPPONENTS AUGUSTANA vs. COE AUGUSTANA vs. ELMHURST

**YEAR** 

SERIES RECORD: Coe 3, Augustana 2 (through 2008 season)

| YEAR              | SCORE (Running Record) | SITE |
|-------------------|------------------------|------|
| 1903              | COE 6, AUG 1 (0-1)     | NA   |
| 1904              | AUG 22, COE 0 (1-1)    | NA   |
| 1945              | COE 27, AUG 0 (1-2)    | NA   |
| 19 <del>4</del> 6 | COE 7, AUG 6 (1-3)     | NA   |
| 2008              | AUG 21, COE 6 (2-3)    | Home |

**SERIES NOTES:** In 2008 this series resumed after a 62 year hiatus and Augustana picked up a 21-6 victory in the opening game of the season.

### **AUGUSTANA vs. GREENVILLE**

SERIES RECORD: 1-0

**YEAR** SCORE (Running Record) SITE 2008 AUG 30, GREENVILLE 0 (1-0) Home

**SERIES NOTES:** Augustana won the first meeting with Greenville with a 30-0 win over the Panthers.

## AUGUSTANA vs. WISCONSIN-PLATTEVILLE

SERIES RECORD: Augustana 8, UW-Platteville 4 (through 2008 season)

| YEAR | SCORE (Running Record) | SITE |
|------|------------------------|------|
| 1994 | AUG 34, UWP 24 (1-0)   | Home |
| 1995 | UWP 24, AUG 21 (1-1)   | Away |
| 1998 | AUG 16, UWP 14 (2-1)   | Away |
| 1999 | AUG 31, UWP 6 (3-1)    | Home |
| 2000 | AUG 32, UWP 3 (4-1)    | Away |
| 2001 | AUG 23, UWP 0 (5-1)    | Home |
| 2002 | Cancelled              | Away |
| 2003 | AUG 27, UWP 26 (6-1)   | Home |
| 2004 | UWP 25, AUG 23 (6-2)   | Away |
| 2005 | AUG 45, UWP 14 (7-2)   | Home |
| 2006 | UWP 24, AUG 7 (7-3)    | Away |
| 2007 | AUG 34, UWP 24 (8-3)   | Home |
| 2008 | UWP 13, AUG 9 (8-4)    | Away |

**SERIES NOTES:** After losing the 2004 game on a field goal on the game's final play, Augustana rolled to an easy 45-14 win in 2005...In 2004 the Pioneers snapped a five game losing streak to the Vikings with a field goal on the final play of the game giving them a 25-23 victory...In 2003 Mike Clark set an NCAA Division III record with a 53 yard field goal as time expired as Augustana beat Wisconsin-Platteville 27-26 in 2003...Clark's kick is the longest game-winning field goal in NCAA Division III history...The 2002 matchup between these two teams with very contradictory styles was cancelled due to lightning...The game was delayed after three periods of play by a relentless storm...An hour and a half later, with no let up in sight, the game was finally called and officially ruled a no contest... The Vikings were leading 21-14 when play was interrupted.

SERIES RECORD: Augustana 50, Elmhurst 3 with one tie (through the 2008 season)

SCORE (Running Record)

SITE

| 1948 AUG 44, ELM 7 (2-0) Home 1949 AUG 54, ELM 0 (3-0) Away 1950 ELM 7, AUG 6 (3-1) Rockford, IL 1951 AUG 14, ELM 0 (4-1) Away 1952 AUG 14, ELM 6 (5-1) Home 1953 AUG 20, ELM 6 (6-1) Away 1954 AUG 26, ELM 12 (7-1) Home 1955 AUG 37, ELM 7 (8-1) Away 1956 AUG 49, ELM 0 (9-1) Home 1957 AUG 20, ELM 12 (10-1) Away 1958 AUG 42, ELM 0 (11-1) Home 1959 AUG 60, ELM 0 (12-1) Away 1968 AUG 41, ELM 14 (13-1) Away 1969 AUG 17, ELM 0 (14-1) Home 1970 ELM 37, AUG 13 (14-2) Away 1971 AUG 22, ELM 6 (15-2) Home 1972 AUG 32, ELM 6 (15-2) Home 1973 AUG 30, ELM 6 (17-2) Home 1974 AUG 45, ELM 19 (18-2) Away 1975 AUG 69, ELM 14 (19-2) Home 1976 AUG 49, ELM 19 (21-2) Home 1977 AUG 41, ELM 19 (21-2) Home 1978 AUG 61, ELM 13 (22-2) Away 1977 AUG 41, ELM 19 (21-2) Home 1980 AUG 22, ELM 14 (23-3) Home 1980 AUG 22, ELM 14 (23-3) Home 1980 AUG 22, ELM 16 (26-3) Home 1981 AUG 35, ELM 8 (24-3) Home 1982 AUG 27, ELM 24 (25-3) Away 1983 AUG 23, ELM 24 (25-3) Away 1983 AUG 23, ELM 0 (27-3) Away 1984 AUG 21, ELM 0 (27-3) Away 1985 AUG 35, ELM 0 (28-3) Home 1986 AUG 21, ELM 0 (27-3) Away 1987 AUG 38, ELM 16 (26-3) Home 1988 AUG 21, ELM 0 (27-3) Away 1987 AUG 38, ELM 16 (26-3) Home 1980 AUG 22, ELM 14 (33-3) Home 1980 AUG 22, ELM 14 (33-3) Home 1981 AUG 35, ELM 0 (32-3-1) Home 1982 AUG 37, ELM 0 (32-3-1) Home 1993 AUG 41, ELM 0 (32-3-1) Home 1994 AUG 37, ELM 0 (33-3-1) Home 1995 AUG 38, ELM 17 (30-3-1) Away 1987 AUG 38, ELM 0 (33-3-1) Home 1990 AUG 41, ELM 0 (32-3-1) Away 1991 AUG 62, ELM 0 (33-3-1) Home 1992 AUG 46, ELM 14 (34-3-1) Home 1993 AUG 46, ELM 14 (39-3-1) Home 1994 AUG 37, ELM 0 (33-3-1) Home 1995 AUG 35, ELM 0 (40-3-1) Home 1990 AUG 40, ELM 7 (30-3-1) Away 1997 AUG 50, ELM 14 (39-3-1) Home 1990 AUG 40, ELM 0 (32-3-1) Home 1990 AUG 40, ELM 0 (32-3-1) Home 1991 AUG 40, ELM 17 (38-3-1) Home 1992 AUG 40, ELM 14 (34-3-1) Home 1993 AUG 40, ELM 14 (34-3-1) Home 1994 AUG 38, ELM 17 (49-3-1) Home 1995 AUG 38, ELM 0 (44-3-1) Home 2004 AUG 49, ELM 27 (46-3-1) Away 2005 AUG 48, ELM 14 (48-3-1) Away 2006 AUG 28, ELM 17 (49-3-1) Home                   | 1947 | AUG 21, ELM 6 (1-0)     | Home |
|--|------|-------------------------|------|
| 1950 ELM 7, AUG 6 (3-1) Rockford, IL 1951 AUG 14, ELM 0 (4-1) Away 1952 AUG 14, ELM 6 (5-1) Home 1953 AUG 20, ELM 6 (6-1) Away 1954 AUG 26, ELM 12 (7-1) Home 1955 AUG 37, ELM 7 (8-1) Away 1956 AUG 49, ELM 0 (9-1) Home 1957 AUG 20, ELM 12 (10-1) Away 1958 AUG 42, ELM 0 (11-1) Home 1959 AUG 60, ELM 0 (12-1) Away 1968 AUG 41, ELM 14 (13-1) Away 1969 AUG 17, ELM 0 (14-1) Home 1970 ELM 37, AUG 13 (14-2) Away 1971 AUG 22, ELM 6 (15-2) Home 1972 AUG 32, ELM 22 (16-2) Away 1973 AUG 30, ELM 6 (17-2) Home 1974 AUG 45, ELM 19 (18-2) Home 1975 AUG 69, ELM 14 (19-2) Home 1976 AUG 49, ELM 6 (20-2) Away 1977 AUG 41, ELM 19 (21-2) Home 1978 AUG 16, ELM 13 (22-2) Away 1979 ELM 28, AUG 6 (22-3) Home 1980 AUG 27, ELM 8 (24-3) Home 1981 AUG 35, ELM 8 (24-3) Home 1982 AUG 27, ELM 8 (24-3) Home 1984 AUG 21, ELM 0 (27-3) Away 1985 AUG 38, ELM 0 (28-3) Home 1986 AUG 37, ELM 0 (31-3-1) Home 1987 AUG 38, ELM 0 (31-3-1) Home 1988 AUG 21, ELM 0 (33-3-1) Home 1989 AUG 34, ELM 0 (33-3-1) Home 1990 AUG 41, ELM 0 (33-3-1) Home 1991 AUG 62, ELM 0 (33-3-1) Home 1992 AUG 37, ELM 0 (31-3-1) Home 1993 AUG 46, ELM 13 (35-3-1) Away 1989 AUG 37, ELM 0 (31-3-1) Home 1990 AUG 41, ELM 0 (33-3-1) Home 1991 AUG 62, ELM 0 (33-3-1) Home 1992 AUG 46, ELM 13 (35-3-1) Away 1994 AUG 34, ELM 6 (36-3-1) Home 1995 AUG 35, ELM 7 (30-3-1) Away 1996 AUG 40, ELM 7 (30-3-1) Away 1997 AUG 40, ELM 14 (34-3-1) Home 1990 AUG 41, ELM 0 (32-3-1) Away 1991 AUG 62, ELM 0 (31-3-1) Home 1992 AUG 46, ELM 14 (34-3-1) Home 1993 AUG 46, ELM 14 (34-3-1) Home 1994 AUG 34, ELM 6 (36-3-1) Home 1995 AUG 35, ELM 0 (40-3-1) Away 1996 AUG 40, ELM 7 (38-3-1) Away 1997 AUG 50, ELM 14 (39-3-1) Away 1998 AUG 22, ELM 0 (40-3-1) Home 1990 AUG 40, ELM 7 (38-3-1) Away 1991 AUG 62, ELM 0 (40-3-1) Home 1992 AUG 40, ELM 7 (38-3-1) Away 1994 AUG 34, ELM 6 (36-3-1) Home 1995 AUG 35, ELM 0 (44-3-1) Home 1997 AUG 50, ELM 14 (34-3-1) Home 1998 AUG 22, ELM 0 (44-3-1) Home 1900 AUG 49, ELM 31 (42-3-1) Away 2001 AUG 62, ELM 0 (44-3-1) Home 2002 AUG 58, ELM 10 (44-3-1) Home                                      |      |                         |      |
| 1950 ELM 7, AUG 6 (3-1) Rockford, IL 1951 AUG 14, ELM 0 (4-1) Away 1952 AUG 14, ELM 6 (5-1) Home 1953 AUG 20, ELM 6 (6-1) Away 1954 AUG 26, ELM 12 (7-1) Home 1955 AUG 37, ELM 7 (8-1) Away 1956 AUG 49, ELM 0 (9-1) Home 1957 AUG 20, ELM 12 (10-1) Away 1958 AUG 42, ELM 0 (11-1) Home 1959 AUG 60, ELM 0 (12-1) Away 1968 AUG 41, ELM 14 (13-1) Away 1969 AUG 17, ELM 0 (14-1) Home 1970 ELM 37, AUG 13 (14-2) Away 1971 AUG 22, ELM 6 (15-2) Home 1972 AUG 32, ELM 22 (16-2) Away 1973 AUG 30, ELM 6 (17-2) Home 1974 AUG 45, ELM 19 (18-2) Home 1975 AUG 69, ELM 14 (19-2) Home 1976 AUG 49, ELM 6 (20-2) Away 1977 AUG 41, ELM 19 (21-2) Home 1978 AUG 16, ELM 13 (22-2) Away 1979 ELM 28, AUG 6 (22-3) Home 1980 AUG 27, ELM 8 (24-3) Home 1981 AUG 35, ELM 8 (24-3) Home 1982 AUG 27, ELM 8 (24-3) Home 1984 AUG 21, ELM 0 (27-3) Away 1985 AUG 38, ELM 0 (28-3) Home 1986 AUG 37, ELM 0 (31-3-1) Home 1987 AUG 38, ELM 0 (31-3-1) Home 1988 AUG 21, ELM 0 (33-3-1) Home 1989 AUG 34, ELM 0 (33-3-1) Home 1990 AUG 41, ELM 0 (33-3-1) Home 1991 AUG 62, ELM 0 (33-3-1) Home 1992 AUG 37, ELM 0 (31-3-1) Home 1993 AUG 46, ELM 13 (35-3-1) Away 1989 AUG 37, ELM 0 (31-3-1) Home 1990 AUG 41, ELM 0 (33-3-1) Home 1991 AUG 62, ELM 0 (33-3-1) Home 1992 AUG 46, ELM 13 (35-3-1) Away 1994 AUG 34, ELM 6 (36-3-1) Home 1995 AUG 35, ELM 7 (30-3-1) Away 1996 AUG 40, ELM 7 (30-3-1) Away 1997 AUG 40, ELM 14 (34-3-1) Home 1990 AUG 41, ELM 0 (32-3-1) Away 1991 AUG 62, ELM 0 (31-3-1) Home 1992 AUG 46, ELM 14 (34-3-1) Home 1993 AUG 46, ELM 14 (34-3-1) Home 1994 AUG 34, ELM 6 (36-3-1) Home 1995 AUG 35, ELM 0 (40-3-1) Away 1996 AUG 40, ELM 7 (38-3-1) Away 1997 AUG 50, ELM 14 (39-3-1) Away 1998 AUG 22, ELM 0 (40-3-1) Home 1990 AUG 40, ELM 7 (38-3-1) Away 1991 AUG 62, ELM 0 (40-3-1) Home 1992 AUG 40, ELM 7 (38-3-1) Away 1994 AUG 34, ELM 6 (36-3-1) Home 1995 AUG 35, ELM 0 (44-3-1) Home 1997 AUG 50, ELM 14 (34-3-1) Home 1998 AUG 22, ELM 0 (44-3-1) Home 1900 AUG 49, ELM 31 (42-3-1) Away 2001 AUG 62, ELM 0 (44-3-1) Home 2002 AUG 58, ELM 10 (44-3-1) Home                                      | 1949 |                         |      |
| 1951 AUG 14, ELM 0 (4-1) Away 1952 AUG 14, ELM 6 (5-1) Home 1953 AUG 20, ELM 6 (6-1) Away 1954 AUG 26, ELM 12 (7-1) Home 1955 AUG 37, ELM 7 (8-1) Away 1956 AUG 49, ELM 0 (9-1) Home 1957 AUG 20, ELM 12 (10-1) Away 1958 AUG 42, ELM 0 (11-1) Home 1959 AUG 60, ELM 0 (12-1) Away 1968 AUG 41, ELM 14 (13-1) Home 1970 ELM 37, AUG 13 (14-2) Away 1971 AUG 22, ELM 6 (15-2) Home 1972 AUG 32, ELM 22 (16-2) Away 1973 AUG 30, ELM 6 (17-2) Home 1974 AUG 45, ELM 19 (18-2) Home 1975 AUG 69, ELM 14 (19-2) Home 1976 AUG 49, ELM 6 (20-2) Away 1977 AUG 41, ELM 19 (21-2) Home 1978 AUG 16, ELM 13 (22-2) Away 1979 ELM 28, AUG 6 (22-3) Home 1980 AUG 22, ELM 14 (23-3) Away 1981 AUG 35, ELM 8 (24-3) Home 1982 AUG 27, ELM 8 (24-3) Home 1984 AUG 21, ELM 0 (27-3) Away 1985 AUG 35, ELM 0 (28-3) Home 1986 AUG 35, ELM 0 (28-3) Home 1987 AUG 38, ELM 3 (29-3-1) Home 1988 AUG 21, ELM 0 (31-3-1) Home 1990 AUG 41, ELM 0 (33-3-1) Home 1991 AUG 62, ELM 0 (31-3-1) Home 1992 AUG 37, ELM 0 (31-3-1) Home 1993 AUG 46, ELM 13 (35-3-1) Away 1989 AUG 37, ELM 0 (31-3-1) Home 1990 AUG 41, ELM 0 (33-3-1) Home 1991 AUG 62, ELM 0 (31-3-1) Home 1992 AUG 46, ELM 14 (34-3-1) Home 1993 AUG 49, ELM 6 (36-3-1) Home 1994 AUG 34, ELM 6 (36-3-1) Home 1995 AUG 35, ELM 0 (31-3-1) Home 1996 AUG 49, ELM 13 (35-3-1) Away 1997 AUG 50, ELM 0 (31-3-1) Home 1999 AUG 40, ELM 7 (30-3-1) Away 1990 AUG 40, ELM 7 (30-3-1) Away 1991 AUG 62, ELM 0 (40-3-1) Home 1992 AUG 40, ELM 7 (38-3-1) Home 1993 AUG 40, ELM 7 (38-3-1) Away 1994 AUG 34, ELM 6 (36-3-1) Home 1995 AUG 35, ELM 0 (40-3-1) Away 1996 AUG 40, ELM 7 (38-3-1) Away 1997 AUG 50, ELM 14 (34-3-1) Away 1998 AUG 22, ELM 0 (40-3-1) Home 1990 AUG 40, ELM 7 (38-3-1) Away 1991 AUG 62, ELM 0 (44-3-1) Away 1992 AUG 40, ELM 7 (38-3-1) Away 1993 AUG 40, ELM 7 (38-3-1) Away 1994 AUG 34, ELM 6 (36-3-1) Home 1995 AUG 35, ELM 0 (44-3-1) Away 1900 AUG 49, ELM 31 (42-3-3-1) Away 1901 AUG | 1950 | ELM 7, AUG 6 (3-1) Ro   |      |
| 1952 AUG 14, ELM 6 (5-1) Home 1953 AUG 20, ELM 6 (6-1) Away 1954 AUG 26, ELM 12 (7-1) Home 1955 AUG 37, ELM 7 (8-1) Away 1956 AUG 49, ELM 0 (9-1) Home 1957 AUG 20, ELM 12 (10-1) Away 1958 AUG 42, ELM 0 (11-1) Home 1959 AUG 60, ELM 0 (12-1) Away 1968 AUG 41, ELM 14 (13-1) Away 1969 AUG 17, ELM 0 (14-1) Home 1970 ELM 37, AUG 13 (14-2) Away 1971 AUG 22, ELM 6 (15-2) Home 1972 AUG 32, ELM 22 (16-2) Away 1973 AUG 30, ELM 6 (17-2) Home 1974 AUG 45, ELM 19 (18-2) Away 1975 AUG 69, ELM 14 (19-2) Home 1976 AUG 49, ELM 6 (20-2) Away 1977 AUG 41, ELM 19 (21-2) Home 1978 AUG 16, ELM 13 (22-2) Home 1978 AUG 62, ELM 6 (62-3) Home 1980 AUG 22, ELM 24 (25-3) Home 1980 AUG 22, ELM 14 (23-3) Away 1981 AUG 35, ELM 8 (24-3) Home 1982 AUG 27, ELM 26 (25-3) Home 1984 AUG 21, ELM 0 (27-3) Away 1985 AUG 35, ELM 0 (28-3) Home 1986 AUG 0, ELM 0 - tie (28-3-1) Away 1987 AUG 38, ELM 0 (31-3-1) Home 1988 AUG 21, ELM 0 (31-3-1) Home 1990 AUG 41, ELM 0 (31-3-1) Home 1991 AUG 62, ELM 0 (33-3-1) Home 1992 AUG 46, ELM 13 (35-3-1) Away 1994 AUG 37, ELM 0 (31-3-1) Home 1995 AUG 37, ELM 0 (31-3-1) Home 1990 AUG 41, ELM 0 (33-3-1) Home 1991 AUG 62, ELM 0 (33-3-1) Home 1992 AUG 46, ELM 13 (35-3-1) Away 1994 AUG 37, ELM 0 (40-3-1) Home 1995 AUG 38, ELM 7 (37-3-1) Away 1996 AUG 40, ELM 6 (64-3-1) Away 1997 AUG 50, ELM 14 (39-3-1) Home 1999 AUG 40, ELM 6 (41-3-1) Away 1996 AUG 40, ELM 6 (41-3-1) Away 1997 AUG 50, ELM 14 (39-3-1) Away 1998 AUG 22, ELM 0 (40-3-1) Home 1999 AUG 40, ELM 6 (41-3-1) Away 1998 AUG 22, ELM 0 (40-3-1) Home 1999 AUG 40, ELM 6 (41-3-1) Away 2001 AUG 62, ELM 0 (43-3-1) Home 2002 AUG 58, ELM 0 (44-3-1) Home 2003 AUG 28, ELM 14 (48-3-1) Home 2004 AUG 28, ELM 14 (48-3-1) Home 2005 AUG 28, ELM 14 (48-3-1) Home 2006 AUG 28, ELM 14 (48-3-1) Home  |      |                         |      |
| 1953 AUG 20, ELM 6 (6-1) Away 1954 AUG 26, ELM 12 (7-1) Home 1955 AUG 37, ELM 7 (8-1) Away 1956 AUG 49, ELM 0 (9-1) Home 1957 AUG 20, ELM 12 (10-1) Away 1958 AUG 42, ELM 0 (11-1) Home 1959 AUG 60, ELM 0 (12-1) Away 1968 AUG 41, ELM 14 (13-1) Away 1969 AUG 17, ELM 0 (14-1) Home 1970 ELM 37, AUG 13 (14-2) Away 1971 AUG 22, ELM 6 (15-2) Home 1972 AUG 30, ELM 6 (17-2) Home 1973 AUG 30, ELM 6 (17-2) Home 1974 AUG 45, ELM 19 (18-2) Away 1975 AUG 69, ELM 14 (19-2) Home 1976 AUG 49, ELM 6 (20-2) Away 1977 AUG 41, ELM 19 (21-2) Home 1978 AUG 61, ELM 13 (22-2) Away 1979 ELM 28, AUG 6 (22-3) Home 1980 AUG 22, ELM 14 (23-3) Away 1981 AUG 35, ELM 8 (24-3) Home 1982 AUG 27, ELM 24 (25-3) Away 1983 AUG 23, ELM 16 (26-3) Home 1984 AUG 21, ELM 0 (27-3) Away 1985 AUG 35, ELM 0 (28-3) Home 1986 AUG 0, ELM 0 - tie (28-3-1) Away 1987 AUG 38, ELM 0 (31-3-1) Home 1988 AUG 21, ELM 0 (31-3-1) Home 1990 AUG 41, ELM 0 (31-3-1) Home 1991 AUG 62, ELM 0 (33-3-1) Home 1992 AUG 46, ELM 13 (35-3-1) Away 1994 AUG 34, ELM 6 (36-3-1) Home 1995 AUG 35, ELM 6 (36-3-1) Home 1990 AUG 41, ELM 0 (31-3-1) Home 1991 AUG 62, ELM 0 (33-3-1) Home 1992 AUG 46, ELM 14 (34-3-1) Home 1993 AUG 46, ELM 13 (35-3-1) Away 1994 AUG 37, ELM 0 (40-3-1) Home 1995 AUG 38, ELM 7 (37-3-1) Away 1996 AUG 40, ELM 6 (641-3-1) Away 1997 AUG 50, ELM 14 (39-3-1) Away 1998 AUG 37, ELM 0 (40-3-1) Home 1999 AUG 40, ELM 6 (41-3-1) Away 1994 AUG 34, ELM 6 (36-3-1) Home 1995 AUG 35, ELM 14 (39-3-1) Away 1996 AUG 40, ELM 6 (41-3-1) Away 1997 AUG 50, ELM 14 (39-3-1) Away 1998 AUG 22, ELM 0 (40-3-1) Home 1999 AUG 40, ELM 6 (41-3-1) Away 1998 AUG 28, ELM 10 (44-3-1) Home 1900 AUG 49, ELM 31 (42-3-1) Away 2001 AUG 62, ELM 0 (43-3-1) Home 2002 AUG 58, ELM 0 (44-3-1) Home 2003 AUG 28, ELM 14 (48-3-1) Home 2004 AUG 28, ELM 14 (48-3-1) Home 2005 AUG 28, ELM 14 (48-3-1) Home  | 1952 |                         |      |
| 1954 AUG 26, ELM 12 (7-1) Home 1955 AUG 37, ELM 7 (8-1) Away 1956 AUG 49, ELM 0 (9-1) Home 1957 AUG 20, ELM 12 (10-1) Away 1958 AUG 42, ELM 0 (11-1) Home 1959 AUG 60, ELM 0 (12-1) Away 1968 AUG 41, ELM 14 (13-1) Away 1969 AUG 17, ELM 0 (14-1) Home 1970 ELM 37, AUG 13 (14-2) Away 1971 AUG 22, ELM 6 (15-2) Home 1972 AUG 32, ELM 6 (15-2) Home 1973 AUG 30, ELM 6 (17-2) Home 1974 AUG 45, ELM 19 (18-2) Home 1975 AUG 69, ELM 14 (19-2) Home 1976 AUG 49, ELM 6 (20-2) Away 1977 AUG 41, ELM 19 (21-2) Home 1978 AUG 16, ELM 13 (22-2) Away 1979 ELM 28, AUG 6 (22-3) Home 1980 AUG 22, ELM 8 (24-3) Home 1981 AUG 35, ELM 8 (24-3) Home 1982 AUG 27, ELM 16 (26-3) Home 1984 AUG 21, ELM 0 (27-3) Away 1985 AUG 35, ELM 0 (28-3) Home 1986 AUG 0, ELM 0 - tie (28-3-1) Home 1987 AUG 38, ELM 3 (29-3-1) Home 1988 AUG 37, ELM 0 (31-3-1) Home 1990 AUG 41, ELM 0 (31-3-1) Home 1991 AUG 62, ELM 0 (33-3-1) Home 1992 AUG 46, ELM 14 (34-3-1) Home 1993 AUG 46, ELM 14 (34-3-1) Home 1994 AUG 34, ELM 6 (36-3-1) Home 1995 AUG 35, ELM 7 (30-3-1) Away 1996 AUG 40, ELM 0 (31-3-1) Home 1997 AUG 62, ELM 0 (31-3-1) Home 1999 AUG 40, ELM 6 (36-3-1) Home 1990 AUG 41, ELM 6 (36-3-1) Home 1991 AUG 62, ELM 0 (31-3-1) Home 1992 AUG 46, ELM 14 (34-3-1) Home 1993 AUG 40, ELM 6 (41-3-1) Away 1994 AUG 34, ELM 6 (36-3-1) Home 1995 AUG 35, ELM 0 (40-3-1) Home 1997 AUG 50, ELM 14 (39-3-1) Away 1998 AUG 22, ELM 0 (40-3-1) Home 1990 AUG 40, ELM 6 (41-3-1) Away 1994 AUG 38, ELM 0 (40-3-1) Home 1995 AUG 38, ELM 0 (40-3-1) Home 1990 AUG 40, ELM 6 (41-3-1) Away 1994 AUG 38, ELM 0 (40-3-1) Home 1995 AUG 38, ELM 0 (40-3-1) Home 1990 AUG 40, ELM 6 (41-3-1) Away 1991 AUG 62, ELM 0 (40-3-1) Home 1990 AUG 40, ELM 6 (41-3-1) Away 1991 AUG 62, ELM 0 (40-3-1) Home 1990 AUG 40, ELM 6 (41-3-1) Away 1991 AUG 62, ELM 0 (40-3-1) Home 1900 AUG 49, ELM 31 (42-3-1) Away 2001 AUG 28, ELM 14 (48-3-1) Away 2001 AUG 28, ELM 14 (48-3-1) Away 2002 AUG 48, ELM 14 (48-3-1) Away 2004 AUG 28, ELM 14 (48-3-1 |      |                         |      |
| 1955 AUG 37, ELM 7 (8-1) Away 1956 AUG 49, ELM 0 (9-1) Home 1957 AUG 20, ELM 12 (10-1) Away 1958 AUG 42, ELM 0 (11-1) Home 1959 AUG 60, ELM 0 (12-1) Away 1968 AUG 41, ELM 14 (13-1) Away 1969 AUG 17, ELM 0 (14-1) Home 1970 ELM 37, AUG 13 (14-2) Away 1971 AUG 22, ELM 6 (15-2) Home 1972 AUG 32, ELM 6 (15-2) Home 1973 AUG 30, ELM 6 (17-2) Home 1974 AUG 45, ELM 19 (18-2) Away 1975 AUG 69, ELM 14 (19-2) Home 1976 AUG 49, ELM 6 (20-2) Away 1977 AUG 41, ELM 19 (21-2) Home 1978 AUG 16, ELM 13 (22-2) Away 1979 ELM 28, AUG 6 (22-3) Home 1980 AUG 22, ELM 14 (23-3) Away 1981 AUG 35, ELM 8 (24-3) Home 1982 AUG 27, ELM 24 (25-3) Away 1983 AUG 23, ELM 16 (26-3) Home 1984 AUG 21, ELM 0 (27-3) Away 1985 AUG 35, ELM 0 (28-3) Home 1986 AUG 0, ELM 0 - tie (28-3-1) Away 1987 AUG 38, ELM 3 (29-3-1) Home 1988 AUG 37, ELM 0 (31-3-1) Home 1990 AUG 41, ELM 0 (31-3-1) Home 1990 AUG 41, ELM 0 (31-3-1) Home 1990 AUG 41, ELM 0 (33-3-1) Home 1991 AUG 62, ELM 0 (33-3-1) Home 1992 AUG 46, ELM 14 (34-3-1) Home 1993 AUG 46, ELM 14 (34-3-1) Home 1994 AUG 34, ELM 6 (36-3-1) Home 1995 AUG 35, ELM 7 (37-3-1) Away 1996 AUG 40, ELM 0 (31-3-1) Home 1997 AUG 62, ELM 0 (31-3-1) Home 1999 AUG 40, ELM 6 (41-3-1) Away 1994 AUG 50, ELM 14 (39-3-1) Home 1995 AUG 35, ELM 0 (40-3-1) Home 1997 AUG 50, ELM 14 (39-3-1) Home 1999 AUG 40, ELM 6 (41-3-1) Away 1998 AUG 22, ELM 0 (40-3-1) Home 1999 AUG 40, ELM 6 (41-3-1) Away 1998 AUG 22, ELM 0 (40-3-1) Home 1990 AUG 40, ELM 6 (41-3-1) Away 1991 AUG 62, ELM 0 (40-3-1) Home 1990 AUG 40, ELM 6 (41-3-1) Away 1991 AUG 62, ELM 0 (40-3-1) Home 1990 AUG 40, ELM 6 (41-3-1) Away 1991 AUG 62, ELM 0 (40-3-1) Home 1990 AUG 40, ELM 6 (41-3-1) Away 1901 AUG 62, ELM 0 (40-3-1) Home 1902 AUG 58, ELM 0 (40-3-1) Home 1903 AUG 28, ELM 14 (48-3-1) Away 2000 AUG 28, ELM 0 (40-3-1) Home   |      |                         | •    |
| 1956 AUG 49, ELM 0 (9-1) Home 1957 AUG 20, ELM 12 (10-1) Away 1958 AUG 42, ELM 0 (11-1) Home 1959 AUG 60, ELM 0 (12-1) Away 1968 AUG 41, ELM 14 (13-1) Away 1969 AUG 17, ELM 0 (14-1) Home 1970 ELM 37, AUG 13 (14-2) Away 1971 AUG 22, ELM 6 (15-2) Home 1972 AUG 32, ELM 22 (16-2) Away 1973 AUG 30, ELM 6 (17-2) Home 1974 AUG 45, ELM 19 (18-2) Away 1975 AUG 69, ELM 14 (19-2) Home 1976 AUG 49, ELM 6 (20-2) Away 1977 AUG 41, ELM 19 (21-2) Home 1978 AUG 16, ELM 13 (22-2) Away 1979 ELM 28, AUG 6 (22-3) Home 1980 AUG 22, ELM 8 (24-3) Home 1981 AUG 35, ELM 8 (24-3) Home 1982 AUG 27, ELM 24 (25-3) Away 1983 AUG 23, ELM 16 (26-3) Home 1984 AUG 21, ELM 0 (27-3) Away 1985 AUG 35, ELM 0 (28-3) Home 1986 AUG 0, ELM 0 - tie (28-3-1) Away 1987 AUG 38, ELM 3 (29-3-1) Home 1988 AUG 21, ELM 0 (31-3-1) Home 1990 AUG 41, ELM 0 (32-3-1) Home 1990 AUG 41, ELM 0 (32-3-1) Home 1990 AUG 41, ELM 0 (32-3-1) Home 1991 AUG 62, ELM 0 (33-3-1) Home 1992 AUG 46, ELM 14 (34-3-1) Home 1993 AUG 46, ELM 14 (34-3-1) Home 1994 AUG 34, ELM 6 (36-3-1) Home 1995 AUG 35, ELM 7 (30-3-1) Home 1990 AUG 41, ELM 0 (32-3-1) Home 1991 AUG 62, ELM 0 (33-3-1) Home 1992 AUG 46, ELM 14 (34-3-1) Home 1993 AUG 46, ELM 14 (34-3-1) Home 1994 AUG 34, ELM 6 (36-3-1) Home 1995 AUG 35, ELM 7 (38-3-1) Home 1996 AUG 40, ELM 6 (41-3-1) Home 1997 AUG 50, ELM 14 (39-3-1) Home 1999 AUG 40, ELM 6 (41-3-1) Away 1991 AUG 62, ELM 0 (43-3-1) Home 1992 AUG 46, ELM 14 (34-3-1) Home 1993 AUG 40, ELM 6 (41-3-1) Away 1994 AUG 38, ELM 10 (42-3-1) Away 1995 AUG 38, ELM 0 (44-3-1) Home 1900 AUG 49, ELM 10 (43-3-1) Home 1900 AUG 49, ELM 10 (43-3-1) Home 1900 AUG 40, ELM 6 (41-3-1) Away 1901 AUG 62, ELM 0 (43-3-1) Home 1902 AUG 58, ELM 0 (44-3-1) Home 1903 AUG 49, ELM 20 (44-3-1) Home 1904 AUG 28, ELM 14 (48-3-1) Away 2005 AUG 64, ELM 42 (47-3-1) Home   |      | AUG 37, ELM 7 (8-1)     |      |
| 1957 AUG 20, ELM 12 (10-1) Away 1958 AUG 42, ELM 0 (11-1) Home 1959 AUG 60, ELM 0 (12-1) Away 1968 AUG 41, ELM 14 (13-1) Away 1969 AUG 17, ELM 0 (14-1) Home 1970 ELM 37, AUG 13 (14-2) Away 1971 AUG 22, ELM 6 (15-2) Home 1972 AUG 32, ELM 22 (16-2) Away 1973 AUG 30, ELM 6 (17-2) Home 1974 AUG 45, ELM 19 (18-2) Home 1975 AUG 69, ELM 14 (19-2) Home 1976 AUG 49, ELM 6 (20-2) Away 1977 AUG 41, ELM 19 (21-2) Home 1978 AUG 61, ELM 13 (22-2) Away 1979 ELM 28, AUG 6 (22-3) Home 1980 AUG 22, ELM 14 (23-3) Away 1981 AUG 35, ELM 8 (24-3) Home 1982 AUG 27, ELM 24 (25-3) Away 1983 AUG 23, ELM 16 (26-3) Home 1984 AUG 21, ELM 0 (27-3) Away 1985 AUG 35, ELM 0 (28-3) Home 1986 AUG 0, ELM 0 - tie (28-3-1) Away 1987 AUG 38, ELM 3 (29-3-1) Home 1988 AUG 21, ELM 7 (30-3-1) Away 1989 AUG 37, ELM 0 (31-3-1) Home 1990 AUG 41, ELM 0 (32-3-1) Away 1991 AUG 62, ELM 0 (33-3-1) Home 1992 AUG 46, ELM 13 (35-3-1) Away 1991 AUG 62, ELM 0 (33-3-1) Home 1992 AUG 46, ELM 14 (34-3-1) Home 1993 AUG 46, ELM 14 (34-3-1) Home 1994 AUG 34, ELM 6 (36-3-1) Home 1995 AUG 35, ELM 7 (37-3-1) Away 1996 AUG 40, ELM 7 (38-3-1) Home 1997 AUG 62, ELM 0 (40-3-1) Home 1999 AUG 40, ELM 6 (41-3-1) Away 1999 AUG 40, ELM 6 (41-3-1) Away 1999 AUG 40, ELM 6 (41-3-1) Away 1990 AUG 49, ELM 14 (39-3-1) Away 1991 AUG 62, ELM 0 (40-3-1) Home 1992 AUG 49, ELM 14 (39-3-1) Away 1994 AUG 38, ELM 31 (42-3-1) Away 1995 AUG 38, ELM 10 (44-3-1) Home 1990 AUG 40, ELM 6 (41-3-1) Away 1991 AUG 62, ELM 0 (40-3-1) Home 1992 AUG 40, ELM 6 (41-3-1) Away 1994 AUG 38, ELM 10 (44-3-1) Home 1905 AUG 38, ELM 10 (44-3-1) Home 1906 AUG 28, ELM 10 (44-3-1) Home 1907 AUG 62, ELM 0 (40-3-1) Home 1908 AUG 49, ELM 20 (44-3-1) Home 1909 AUG 40, ELM 6 (41-3-1) Away 1900 AUG 49, ELM 20 (44-3-1) Home   |      | AUG 49, ELM 0 (9-1)     | •    |
| 1958 AUG 42, ELM 0 (11-1) Home 1959 AUG 60, ELM 0 (12-1) Away 1968 AUG 41, ELM 14 (13-1) Home 1970 ELM 37, AUG 13 (14-2) Away 1971 AUG 22, ELM 6 (15-2) Home 1972 AUG 32, ELM 22 (16-2) Away 1973 AUG 30, ELM 6 (17-2) Home 1974 AUG 45, ELM 19 (18-2) Away 1975 AUG 69, ELM 14 (19-2) Home 1976 AUG 49, ELM 6 (20-2) Away 1977 AUG 41, ELM 19 (21-2) Home 1978 AUG 61, ELM 19 (21-2) Home 1978 AUG 61, ELM 13 (22-2) Away 1979 ELM 28, AUG 6 (22-3) Home 1980 AUG 22, ELM 8 (24-3) Home 1980 AUG 27, ELM 24 (25-3) Away 1981 AUG 35, ELM 8 (24-3) Home 1982 AUG 27, ELM 0 (27-3) Away 1983 AUG 23, ELM 16 (26-3) Home 1984 AUG 21, ELM 0 (27-3) Away 1985 AUG 35, ELM 0 (28-3) Home 1986 AUG 0, ELM 0 - tie (28-3-1) Away 1987 AUG 38, ELM 3 (29-3-1) Home 1998 AUG 37, ELM 0 (31-3-1) Home 1990 AUG 41, ELM 0 (32-3-1) Away 1991 AUG 62, ELM 0 (33-3-1) Home 1992 AUG 46, ELM 13 (35-3-1) Away 1994 AUG 34, ELM 6 (36-3-1) Home 1993 AUG 46, ELM 14 (34-3-1) Home 1993 AUG 46, ELM 14 (34-3-1) Home 1994 AUG 34, ELM 6 (36-3-1) Home 1995 AUG 35, ELM 7 (37-3-1) Away 1996 AUG 40, ELM 7 (38-3-1) Away 1997 AUG 62, ELM 0 (40-3-1) Home 1999 AUG 40, ELM 6 (41-3-1) Away 1999 AUG 40, ELM 6 (41-3-1) Away 1999 AUG 40, ELM 6 (41-3-1) Away 1990 AUG 49, ELM 14 (39-3-1) Away 1991 AUG 62, ELM 0 (40-3-1) Home 1992 AUG 49, ELM 14 (39-3-1) Away 1993 AUG 28, ELM 0 (40-3-1) Home 1994 AUG 28, ELM 0 (40-3-1) Home 1995 AUG 38, ELM 0 (40-3-1) Home 1990 AUG 49, ELM 31 (42-3-1) Away 1994 AUG 38, ELM 0 (44-3-1) Home 1995 AUG 38, ELM 0 (44-3-1) Home 1990 AUG 49, ELM 14 (39-3-1) Away 1994 AUG 28, ELM 0 (40-3-1) Home 1995 AUG 38, ELM 0 (40-3-1) Home 1990 AUG 40, ELM 6 (41-3-1) Away 1991 AUG 62, ELM 0 (40-3-1) Home 1992 AUG 40, ELM 6 (41-3-1) Away 1994 AUG 38, ELM 14 (48-3-1) Away 1995 AUG 38, ELM 14 (48-3-1) Away 1996 AUG 49, ELM 27 (46-3-1) Away 1997 AUG 58, ELM 14 (48-3-1) Away 1900 AUG 49, ELM 31 (42-3-1) Away 1900 AUG 49, ELM 40 (44-3-1) Home  |      |                         |      |
| 1959 AUG 60, ELM 0 (12-1) Away 1968 AUG 41, ELM 14 (13-1) Away 1969 AUG 17, ELM 0 (14-1) Home 1970 ELM 37, AUG 13 (14-2) Away 1971 AUG 22, ELM 6 (15-2) Home 1972 AUG 32, ELM 22 (16-2) Away 1973 AUG 30, ELM 6 (17-2) Home 1974 AUG 45, ELM 19 (18-2) Away 1975 AUG 69, ELM 14 (19-2) Home 1976 AUG 49, ELM 6 (20-2) Away 1977 AUG 41, ELM 19 (21-2) Home 1978 AUG 16, ELM 13 (22-2) Away 1979 ELM 28, AUG 6 (22-3) Home 1980 AUG 22, ELM 14 (23-3) Home 1980 AUG 22, ELM 14 (23-3) Home 1982 AUG 35, ELM 8 (24-3) Home 1982 AUG 27, ELM 24 (25-3) Away 1983 AUG 23, ELM 16 (26-3) Home 1984 AUG 21, ELM 0 (27-3) Away 1985 AUG 35, ELM 0 (28-3) Home 1986 AUG 0, ELM 0 - tie (28-3-1) Away 1987 AUG 38, ELM 3 (29-3-1) Home 1988 AUG 21, ELM 7 (30-3-1) Home 1990 AUG 41, ELM 0 (31-3-1) Home 1991 AUG 62, ELM 0 (31-3-1) Home 1992 AUG 46, ELM 14 (34-3-1) Home 1993 AUG 46, ELM 14 (34-3-1) Home 1994 AUG 34, ELM 6 (36-3-1) Home 1995 AUG 35, ELM 6 (41-3-1) Away 1996 AUG 40, ELM 7 (37-3-1) Away 1997 AUG 50, ELM 14 (39-3-1) Home 1999 AUG 40, ELM 6 (41-3-1) Away 1998 AUG 22, ELM 0 (40-3-1) Home 1999 AUG 40, ELM 6 (41-3-1) Away 1998 AUG 22, ELM 0 (40-3-1) Home 1999 AUG 40, ELM 6 (41-3-1) Away 1998 AUG 22, ELM 0 (40-3-1) Home 1999 AUG 40, ELM 6 (41-3-1) Away 1998 AUG 22, ELM 0 (40-3-1) Home 1999 AUG 40, ELM 6 (41-3-1) Away 1998 AUG 22, ELM 0 (40-3-1) Home 1999 AUG 40, ELM 6 (41-3-1) Away 1998 AUG 22, ELM 0 (40-3-1) Home 1999 AUG 40, ELM 6 (41-3-1) Away 1900 AUG 49, ELM 31 (42-3-1) Away 2001 AUG 62, ELM 0 (40-3-1) Home 1900 AUG 49, ELM 31 (42-3-1) Away 2001 AUG 62, ELM 0 (40-3-1) Home 2002 AUG 58, ELM 0 (40-3-1) Home 2003 AUG 28, ELM 14 (48-3-1) Away 2004 AUG 49, ELM 27 (46-3-1) Away 2005 AUG 64, ELM 42 (47-3-1) Home  |      |                         |      |
| 1968 AUG 41, ELM 14 (13-1) Away 1969 AUG 17, ELM 0 (14-1) Home 1970 ELM 37, AUG 13 (14-2) Away 1971 AUG 22, ELM 6 (15-2) Home 1972 AUG 32, ELM 22 (16-2) Away 1973 AUG 30, ELM 6 (17-2) Home 1974 AUG 45, ELM 19 (18-2) Away 1975 AUG 69, ELM 14 (19-2) Home 1976 AUG 49, ELM 6 (20-2) Away 1977 AUG 41, ELM 19 (21-2) Home 1978 AUG 16, ELM 13 (22-2) Away 1979 ELM 28, AUG 6 (22-3) Home 1980 AUG 22, ELM 14 (23-3) Home 1981 AUG 35, ELM 8 (24-3) Home 1982 AUG 27, ELM 24 (25-3) Away 1983 AUG 23, ELM 16 (26-3) Home 1984 AUG 21, ELM 0 (27-3) Away 1985 AUG 35, ELM 0 (28-3) Home 1986 AUG 0, ELM 0 - tie (28-3-1) Away 1987 AUG 38, ELM 3 (29-3-1) Home 1988 AUG 21, ELM 7 (30-3-1) Away 1989 AUG 37, ELM 0 (31-3-1) Home 1990 AUG 41, ELM 0 (32-3-1) Away 1991 AUG 62, ELM 0 (33-3-1) Home 1990 AUG 41, ELM 0 (32-3-1) Away 1991 AUG 62, ELM 0 (33-3-1) Home 1992 AUG 46, ELM 14 (34-3-1) Home 1993 AUG 46, ELM 14 (34-3-1) Home 1994 AUG 34, ELM 6 (36-3-1) Home 1995 AUG 35, ELM 7 (37-3-1) Away 1996 AUG 40, ELM 6 (41-3-1) Away 1997 AUG 50, ELM 14 (39-3-1) Home 1999 AUG 40, ELM 6 (41-3-1) Away 1999 AUG 40, ELM 7 (38-3-1) Home 1999 AUG 40, ELM 6 (41-3-1) Away 1900 AUG 49, ELM 31 (42-3-1) Away 2001 AUG 62, ELM 0 (40-3-1) Home 1990 AUG 40, ELM 6 (41-3-1) Away 2001 AUG 62, ELM 0 (40-3-1) Home 1902 AUG 58, ELM 0 (40-3-1) Home 1903 AUG 40, ELM 6 (41-3-1) Away 2004 AUG 28, ELM 14 (48-3-1) Away 2005 AUG 64, ELM 42 (47-3-1) Home   |      |                         |      |
| 1969 AUG 17, ELM 0 (14-1) Home 1970 ELM 37, AUG 13 (14-2) Away 1971 AUG 22, ELM 6 (15-2) Home 1972 AUG 32, ELM 22 (16-2) Away 1973 AUG 30, ELM 6 (17-2) Home 1974 AUG 45, ELM 19 (18-2) Away 1975 AUG 69, ELM 14 (19-2) Home 1976 AUG 49, ELM 6 (20-2) Away 1977 AUG 41, ELM 19 (21-2) Home 1978 AUG 16, ELM 13 (22-2) Away 1979 ELM 28, AUG 6 (22-3) Home 1980 AUG 22, ELM 14 (23-3) Away 1981 AUG 35, ELM 8 (24-3) Home 1982 AUG 27, ELM 24 (25-3) Away 1983 AUG 23, ELM 16 (26-3) Home 1984 AUG 21, ELM 0 (27-3) Away 1985 AUG 35, ELM 0 (28-3) Home 1986 AUG 0, ELM 0 - tie (28-3-1) Away 1987 AUG 38, ELM 3 (29-3-1) Home 1988 AUG 21, ELM 0 (33-3-1) Home 1990 AUG 41, ELM 0 (33-3-1) Home 1990 AUG 41, ELM 0 (33-3-1) Home 1991 AUG 62, ELM 0 (33-3-1) Home 1992 AUG 46, ELM 14 (34-3-1) Home 1993 AUG 46, ELM 14 (34-3-1) Home 1994 AUG 34, ELM 6 (36-3-1) Home 1995 AUG 35, ELM 7 (37-3-1) Away 1996 AUG 40, ELM 7 (38-3-1) Home 1997 AUG 50, ELM 14 (39-3-1) Home 1999 AUG 40, ELM 7 (38-3-1) Home 1999 AUG 40, ELM 7 (38-3-1) Home 1999 AUG 40, ELM 14 (39-3-1) Home 1999 AUG 40, ELM 6 (41-3-1) Away 1998 AUG 22, ELM 0 (40-3-1) Home 1999 AUG 40, ELM 6 (41-3-1) Away 1998 AUG 22, ELM 0 (40-3-1) Home 1999 AUG 40, ELM 6 (41-3-1) Away 2000 AUG 49, ELM 31 (42-3-1) Away 2001 AUG 62, ELM 0 (43-3-1) Home 2002 AUG 58, ELM 0 (44-3-1) Home 2003 AUG 28, ELM 0 (44-3-1) Away 2004 AUG 28, ELM 14 (24-3-1) Away 2005 AUG 64, ELM 42 (47-3-1) Home 2006 AUG 28, ELM 14 (48-3-1) Away 2007 AUG 28, ELM 14 (48-3-1) Away 2007 AUG 28, ELM 14 (48-3-1) Away 2007 AUG 28, ELM 14 (48-3-1) Away  |      | AUG 41. FLM 14 (13-1)   |      |
| 1970 ELM 37, AUG 13 (14-2) Away 1971 AUG 22, ELM 6 (15-2) Home 1972 AUG 32, ELM 6 (15-2) Home 1973 AUG 30, ELM 6 (17-2) Home 1974 AUG 45, ELM 19 (18-2) Away 1975 AUG 69, ELM 14 (19-2) Home 1976 AUG 49, ELM 6 (20-2) Away 1977 AUG 41, ELM 19 (21-2) Home 1978 AUG 16, ELM 13 (22-2) Away 1979 ELM 28, AUG 6 (22-3) Home 1980 AUG 22, ELM 14 (23-3) Away 1981 AUG 35, ELM 8 (24-3) Home 1982 AUG 27, ELM 24 (25-3) Away 1983 AUG 23, ELM 16 (26-3) Home 1984 AUG 21, ELM 0 (27-3) Away 1985 AUG 35, ELM 0 (28-3) Home 1986 AUG 0, ELM 0 - tie (28-3-1) Away 1987 AUG 38, ELM 3 (29-3-1) Home 1988 AUG 21, ELM 0 (31-3-1) Home 1990 AUG 41, ELM 0 (31-3-1) Home 1990 AUG 41, ELM 0 (32-3-1) Home 1990 AUG 41, ELM 0 (33-3-1) Home 1991 AUG 62, ELM 0 (33-3-1) Home 1992 AUG 46, ELM 14 (34-3-1) Home 1993 AUG 46, ELM 14 (34-3-1) Home 1994 AUG 34, ELM 6 (36-3-1) Home 1995 AUG 35, ELM 7 (37-3-1) Away 1996 AUG 40, ELM 6 (41-3-1) Home 1997 AUG 50, ELM 14 (39-3-1) Home 1999 AUG 40, ELM 6 (41-3-1) Home 1999 AUG 40, ELM 6 (41-3-1) Away 1998 AUG 22, ELM 0 (40-3-1) Home 1999 AUG 40, ELM 6 (41-3-1) Away 1998 AUG 22, ELM 0 (40-3-1) Home 1999 AUG 40, ELM 6 (41-3-1) Away 1998 AUG 22, ELM 0 (40-3-1) Home 1999 AUG 40, ELM 6 (41-3-1) Away 1900 AUG 49, ELM 31 (42-3-1) Away 1901 AUG 62, ELM 0 (43-3-1) Home 1902 AUG 58, ELM 0 (43-3-1) Away 1903 AUG 28, ELM 14 (38-3-1) Away 2004 AUG 28, ELM 14 (48-3-1) Away 2005 AUG 28, ELM 14 (48-3-1) Away 2006 AUG 28, ELM 14 (48-3-1) Away 2007 AUG 28, ELM 14 (48-3-1) Home   |      |                         | -    |
| 1971 AUG 22, ELM 6 (15-2) Home 1972 AUG 32, ELM 22 (16-2) Away 1973 AUG 30, ELM 6 (17-2) Home 1974 AUG 45, ELM 19 (18-2) Away 1975 AUG 69, ELM 14 (19-2) Home 1976 AUG 49, ELM 6 (20-2) Away 1977 AUG 41, ELM 19 (21-2) Home 1978 AUG 16, ELM 13 (22-2) Away 1979 ELM 28, AUG 6 (22-3) Home 1980 AUG 22, ELM 14 (23-3) Away 1981 AUG 35, ELM 8 (24-3) Home 1982 AUG 27, ELM 24 (25-3) Away 1983 AUG 23, ELM 16 (26-3) Home 1984 AUG 21, ELM 0 (27-3) Away 1985 AUG 35, ELM 0 (28-3) Home 1986 AUG 0, ELM 0 - tie (28-3-1) Away 1987 AUG 38, ELM 3 (29-3-1) Home 1988 AUG 21, ELM 0 (31-3-1) Home 1990 AUG 41, ELM 0 (32-3-1) Home 1990 AUG 41, ELM 0 (32-3-1) Home 1990 AUG 41, ELM 0 (33-3-1) Home 1991 AUG 62, ELM 0 (33-3-1) Home 1992 AUG 46, ELM 14 (34-3-1) Home 1993 AUG 34, ELM 6 (36-3-1) Home 1994 AUG 34, ELM 6 (36-3-1) Home 1995 AUG 35, ELM 7 (37-3-1) Away 1996 AUG 40, ELM 7 (38-3-1) Home 1997 AUG 50, ELM 14 (39-3-1) Home 1999 AUG 40, ELM 6 (41-3-1) Away 1998 AUG 22, ELM 0 (40-3-1) Home 1999 AUG 40, ELM 6 (41-3-1) Away 1998 AUG 22, ELM 0 (40-3-1) Home 1999 AUG 40, ELM 6 (41-3-1) Away 1900 AUG 49, ELM 31 (42-3-1) Away 1901 AUG 62, ELM 0 (43-3-1) Home 1902 AUG 64, ELM 14 (39-3-1) Away 1903 AUG 28, ELM 0 (44-3-1) Home 1904 AUG 38, ELM 0 (44-3-1) Away 1905 AUG 28, ELM 0 (44-3-1) Away 1906 AUG 28, ELM 14 (48-3-1) Away 2001 AUG 28, ELM 14 (48-3-1) Away 2005 AUG 64, ELM 42 (47-3-1) Home   |      |                         |      |
| 1972 AUG 32, ELM 22 (16-2) Away 1973 AUG 30, ELM 6 (17-2) Home 1974 AUG 45, ELM 19 (18-2) Away 1975 AUG 69, ELM 14 (19-2) Home 1976 AUG 49, ELM 6 (20-2) Away 1977 AUG 41, ELM 19 (21-2) Home 1978 AUG 16, ELM 13 (22-2) Away 1979 ELM 28, AUG 6 (22-3) Home 1980 AUG 22, ELM 14 (23-3) Away 1981 AUG 35, ELM 8 (24-3) Home 1982 AUG 27, ELM 24 (25-3) Away 1983 AUG 23, ELM 16 (26-3) Home 1984 AUG 27, ELM 0 (27-3) Away 1985 AUG 35, ELM 0 (28-3) Home 1986 AUG 0, ELM 0 - tie (28-3-1) Away 1987 AUG 38, ELM 3 (29-3-1) Home 1988 AUG 21, ELM 0 (31-3-1) Home 1998 AUG 37, ELM 0 (31-3-1) Home 1990 AUG 41, ELM 0 (32-3-1) Home 1990 AUG 41, ELM 0 (32-3-1) Home 1991 AUG 62, ELM 0 (33-3-1) Home 1992 AUG 46, ELM 14 (34-3-1) Home 1993 AUG 46, ELM 14 (34-3-1) Home 1994 AUG 34, ELM 6 (36-3-1) Home 1995 AUG 35, ELM 7 (37-3-1) Away 1996 AUG 40, ELM 6 (41-3-1) Home 1997 AUG 50, ELM 14 (39-3-1) Home 1999 AUG 40, ELM 6 (41-3-1) Away 1998 AUG 22, ELM 0 (40-3-1) Home 1999 AUG 40, ELM 6 (41-3-1) Away 1991 AUG 62, ELM 0 (43-3-1) Home 1992 AUG 49, ELM 31 (42-3-1) Away 1994 AUG 38, ELM 0 (44-3-1) Home 1995 AUG 38, ELM 0 (44-3-1) Home 1990 AUG 40, ELM 6 (41-3-1) Away 1991 AUG 62, ELM 0 (43-3-1) Home 1992 AUG 40, ELM 6 (41-3-1) Away 1994 AUG 38, ELM 10 (44-3-1) Home 1995 AUG 38, ELM 10 (44-3-1) Home 1990 AUG 40, ELM 6 (41-3-1) Away 1991 AUG 62, ELM 0 (43-3-1) Home 1992 AUG 40, ELM 6 (41-3-1) Away 1994 AUG 38, ELM 10 (44-3-1) Home 1995 AUG 40, ELM 6 (41-3-1) Away 1996 AUG 40, ELM 6 (41-3-1) Away 1997 AUG 62, ELM 0 (43-3-1) Home 1999 AUG 40, ELM 6 (41-3-1) Away 1900 AUG 49, ELM 21 (44-3-1) Home 1900 AUG 49, ELM 21 (44-3-1) Home 1900 AUG 49, ELM 21 (44-3-1) Home 1900 AUG 28, ELM 10 (44-3-1) Home  |      | AUG 22 FLM 6 (15-2)     |      |
| 1973 AUG 30, ELM 6 (17-2) Home 1974 AUG 45, ELM 19 (18-2) Away 1975 AUG 69, ELM 14 (19-2) Home 1976 AUG 49, ELM 6 (20-2) Away 1977 AUG 41, ELM 19 (21-2) Home 1978 AUG 16, ELM 13 (22-2) Away 1979 ELM 28, AUG 6 (22-3) Home 1980 AUG 22, ELM 14 (23-3) Away 1981 AUG 35, ELM 8 (24-3) Home 1982 AUG 27, ELM 24 (25-3) Home 1983 AUG 23, ELM 16 (26-3) Home 1984 AUG 21, ELM 0 (27-3) Away 1985 AUG 35, ELM 0 (28-3) Home 1986 AUG 0, ELM 0 - tie (28-3-1) Away 1987 AUG 38, ELM 3 (29-3-1) Home 1988 AUG 21, ELM 0 (31-3-1) Home 1990 AUG 41, ELM 0 (32-3-1) Away 1991 AUG 62, ELM 0 (33-3-1) Home 1992 AUG 46, ELM 14 (34-3-1) Home 1993 AUG 46, ELM 13 (35-3-1) Away 1994 AUG 34, ELM 6 (36-3-1) Home 1995 AUG 35, ELM 7 (37-3-1) Away 1996 AUG 40, ELM 7 (38-3-1) Home 1997 AUG 62, ELM 0 (40-3-1) Home 1999 AUG 40, ELM 6 (41-3-1) Home 1999 AUG 49, ELM 14 (39-3-1) Away 1998 AUG 22, ELM 0 (40-3-1) Home 1999 AUG 49, ELM 0 (40-3-1) Home 1999 AUG 49, ELM 14 (39-3-1) Away 1998 AUG 28, ELM 0 (44-3-1) Home 2002 AUG 58, ELM 0 (43-3-1) Home 2003 AUG 28, ELM 0 (44-3-1) Home 2004 AUG 49, ELM 27 (46-3-1) Away 2005 AUG 62, ELM 0 (44-3-1) Home 2006 AUG 28, ELM 14 (48-3-1) Away 2007 AUG 28, ELM 14 (48-3-1) Away   |      |                         |      |
| 1974 AUG 45, ELM 19 (18-2) Away 1975 AUG 69, ELM 14 (19-2) Home 1976 AUG 49, ELM 6 (20-2) Away 1977 AUG 41, ELM 19 (21-2) Home 1978 AUG 16, ELM 13 (22-2) Away 1979 ELM 28, AUG 6 (22-3) Home 1980 AUG 22, ELM 14 (23-3) Away 1981 AUG 35, ELM 8 (24-3) Home 1982 AUG 27, ELM 24 (25-3) Away 1983 AUG 23, ELM 16 (26-3) Home 1984 AUG 21, ELM 0 (27-3) Away 1985 AUG 35, ELM 0 (28-3) Home 1986 AUG 0, ELM 0 - tie (28-3-1) Away 1987 AUG 38, ELM 3 (29-3-1) Home 1988 AUG 21, ELM 0 (31-3-1) Home 1998 AUG 37, ELM 0 (31-3-1) Home 1990 AUG 41, ELM 0 (32-3-1) Away 1991 AUG 62, ELM 0 (33-3-1) Home 1992 AUG 46, ELM 14 (34-3-1) Home 1993 AUG 46, ELM 13 (35-3-1) Home 1994 AUG 34, ELM 6 (36-3-1) Home 1995 AUG 35, ELM 7 (37-3-1) Away 1996 AUG 40, ELM 7 (38-3-1) Home 1997 AUG 50, ELM 14 (39-3-1) Home 1998 AUG 22, ELM 0 (40-3-1) Home 1999 AUG 40, ELM 7 (38-3-1) Home 1999 AUG 40, ELM 7 (38-3-1) Home 1999 AUG 40, ELM 7 (38-3-1) Home 1999 AUG 40, ELM 6 (41-3-1) Away 1998 AUG 22, ELM 0 (40-3-1) Home 1999 AUG 49, ELM 31 (42-3-1) Away 1998 AUG 28, ELM 0 (44-3-1) Home 2000 AUG 49, ELM 31 (42-3-1) Away 2001 AUG 62, ELM 0 (43-3-1) Home 2002 AUG 58, ELM 0 (44-3-1) Home 2004 AUG 49, ELM 27 (46-3-1) Away 2005 AUG 64, ELM 42 (47-3-1) Home 2006 AUG 28, ELM 14 (48-3-1) Away 2007 AUG 28, ELM 14 (48-3-1) Away  |      |                         | -    |
| 1975 AUG 69, ELM 14 (19-2) Home 1976 AUG 49, ELM 6 (20-2) Away 1977 AUG 41, ELM 19 (21-2) Home 1978 AUG 16, ELM 13 (22-2) Away 1979 ELM 28, AUG 6 (22-3) Home 1980 AUG 22, ELM 14 (23-3) Home 1981 AUG 35, ELM 8 (24-3) Home 1982 AUG 27, ELM 24 (25-3) Away 1983 AUG 23, ELM 16 (26-3) Home 1984 AUG 21, ELM 0 (27-3) Away 1985 AUG 35, ELM 0 (28-3) Home 1986 AUG 0, ELM 0 - tie (28-3-1) Home 1987 AUG 38, ELM 3 (29-3-1) Home 1988 AUG 21, ELM 7 (30-3-1) Home 1998 AUG 37, ELM 0 (31-3-1) Home 1990 AUG 41, ELM 0 (32-3-1) Away 1991 AUG 62, ELM 0 (33-3-1) Home 1992 AUG 46, ELM 14 (34-3-1) Home 1993 AUG 46, ELM 13 (35-3-1) Away 1994 AUG 34, ELM 6 (36-3-1) Home 1995 AUG 35, ELM 7 (37-3-1) Away 1996 AUG 40, ELM 7 (38-3-1) Home 1997 AUG 50, ELM 14 (39-3-1) Home 1998 AUG 22, ELM 0 (40-3-1) Home 1999 AUG 40, ELM 6 (41-3-1) Away 1998 AUG 22, ELM 0 (40-3-1) Home 1999 AUG 40, ELM 6 (41-3-1) Away 1999 AUG 40, ELM 6 (41-3-1) Away 1900 AUG 49, ELM 31 (42-3-1) Away 2001 AUG 62, ELM 0 (43-3-1) Home 2002 AUG 58, ELM 0 (44-3-1) Home 2003 AUG 28, ELM 0 (44-3-1) Away 2004 AUG 49, ELM 27 (46-3-1) Away 2005 AUG 64, ELM 42 (47-3-1) Home 2006 AUG 28, ELM 14 (48-3-1) Away 2007 AUG 28, ELM 14 (48-3-1) Away   |      |                         |      |
| 1976 AUG 49, ELM 6 (20-2) Away 1977 AUG 41, ELM 19 (21-2) Home 1978 AUG 16, ELM 13 (22-2) Away 1979 ELM 28, AUG 6 (22-3) Home 1980 AUG 22, ELM 14 (23-3) Away 1981 AUG 35, ELM 8 (24-3) Home 1982 AUG 27, ELM 24 (25-3) Away 1983 AUG 23, ELM 16 (26-3) Home 1984 AUG 21, ELM 0 (27-3) Away 1985 AUG 35, ELM 0 (28-3) Home 1986 AUG 0, ELM 0 - tie (28-3-1) Away 1987 AUG 38, ELM 3 (29-3-1) Home 1988 AUG 21, ELM 7 (30-3-1) Away 1989 AUG 37, ELM 0 (31-3-1) Home 1990 AUG 41, ELM 0 (32-3-1) Away 1991 AUG 62, ELM 0 (33-3-1) Home 1992 AUG 46, ELM 14 (34-3-1) Home 1993 AUG 46, ELM 13 (35-3-1) Away 1994 AUG 34, ELM 6 (36-3-1) Home 1995 AUG 35, ELM 7 (37-3-1) Away 1996 AUG 40, ELM 7 (38-3-1) Home 1997 AUG 50, ELM 14 (39-3-1) Home 1997 AUG 50, ELM 14 (39-3-1) Home 1999 AUG 40, ELM 6 (41-3-1) Away 1998 AUG 22, ELM 0 (40-3-1) Home 1999 AUG 40, ELM 6 (41-3-1) Away 2000 AUG 49, ELM 31 (42-3-1) Away 2001 AUG 62, ELM 0 (43-3-1) Home 2002 AUG 58, ELM 0 (44-3-1) Home 2003 AUG 28, ELM 0 (44-3-1) Away 2004 AUG 28, ELM 14 (28-3-1) Away 2005 AUG 64, ELM 42 (47-3-1) Home 2006 AUG 28, ELM 14 (48-3-1) Away 2007 AUG 28, ELM 14 (48-3-1) Away   |      |                         | •    |
| 1977 AUG 41, ELM 19 (21-2) Home 1978 AUG 16, ELM 13 (22-2) Away 1979 ELM 28, AUG 6 (22-3) Home 1980 AUG 22, ELM 14 (23-3) Away 1981 AUG 35, ELM 8 (24-3) Home 1982 AUG 27, ELM 24 (25-3) Away 1983 AUG 23, ELM 16 (26-3) Home 1984 AUG 21, ELM 0 (27-3) Away 1985 AUG 35, ELM 0 (28-3) Home 1986 AUG 0, ELM 0 - tie (28-3-1) Away 1987 AUG 38, ELM 3 (29-3-1) Home 1988 AUG 21, ELM 7 (30-3-1) Away 1989 AUG 37, ELM 0 (31-3-1) Home 1990 AUG 41, ELM 0 (32-3-1) Home 1990 AUG 41, ELM 0 (33-3-1) Home 1991 AUG 62, ELM 0 (33-3-1) Home 1992 AUG 46, ELM 14 (34-3-1) Home 1993 AUG 46, ELM 13 (35-3-1) Away 1994 AUG 34, ELM 6 (36-3-1) Home 1995 AUG 35, ELM 7 (37-3-1) Away 1996 AUG 40, ELM 7 (38-3-1) Home 1997 AUG 50, ELM 14 (39-3-1) Home 1998 AUG 40, ELM 6 (41-3-1) Home 1999 AUG 40, ELM 6 (41-3-1) Away 1998 AUG 22, ELM 0 (40-3-1) Home 1999 AUG 40, ELM 6 (41-3-1) Away 2000 AUG 49, ELM 31 (42-3-1) Away 2001 AUG 62, ELM 0 (43-3-1) Home 2002 AUG 58, ELM 0 (44-3-1) Home 2003 AUG 28, ELM 0 (44-3-1) Away 2004 AUG 28, ELM 14 (24-3-1) Away 2005 AUG 64, ELM 42 (47-3-1) Away 2006 AUG 28, ELM 14 (48-3-1) Away 2007 AUG 28, ELM 14 (48-3-1) Away  |      |                         |      |
| 1978 AUG 16, ELM 13 (22-2) Away 1979 ELM 28, AUG 6 (22-3) Home 1980 AUG 22, ELM 14 (23-3) Away 1981 AUG 35, ELM 8 (24-3) Home 1982 AUG 27, ELM 24 (25-3) Away 1983 AUG 23, ELM 16 (26-3) Home 1984 AUG 21, ELM 0 (27-3) Away 1985 AUG 35, ELM 0 (28-3) Home 1986 AUG 0, ELM 0 - tie (28-3-1) Away 1987 AUG 38, ELM 3 (29-3-1) Home 1988 AUG 21, ELM 0 (31-3-1) Home 1990 AUG 41, ELM 0 (31-3-1) Home 1990 AUG 41, ELM 0 (32-3-1) Home 1990 AUG 41, ELM 0 (33-3-1) Home 1991 AUG 62, ELM 0 (33-3-1) Home 1992 AUG 46, ELM 13 (35-3-1) Home 1993 AUG 46, ELM 14 (34-3-1) Home 1994 AUG 34, ELM 6 (36-3-1) Home 1995 AUG 35, ELM 7 (37-3-1) Away 1996 AUG 40, ELM 7 (38-3-1) Home 1997 AUG 50, ELM 14 (39-3-1) Home 1999 AUG 40, ELM 6 (41-3-1) Home 1900 AUG 49, ELM 31 (42-3-1) Away 1901 AUG 62, ELM 0 (40-3-1) Home 1902 AUG 58, ELM 0 (44-3-1) Home 2003 AUG 28, ELM 0 (44-3-1) Away 2004 AUG 49, ELM 27 (46-3-1) Away 2005 AUG 64, ELM 42 (47-3-1) Home 2006 AUG 28, ELM 14 (48-3-1) Away 2007 AUG 28, ELM 14 (48-3-1) Away 2007 AUG 28, ELM 14 (48-3-1) Away 2007 AUG 28, ELM 14 (48-3-1) Away   |      |                         | •    |
| 1979 ELM 28, AUG 6 (22-3) Home 1980 AUG 22, ELM 14 (23-3) Away 1981 AUG 35, ELM 8 (24-3) Home 1982 AUG 27, ELM 24 (25-3) Away 1983 AUG 23, ELM 16 (26-3) Home 1984 AUG 21, ELM 0 (27-3) Away 1985 AUG 35, ELM 0 (28-3) Home 1986 AUG 0, ELM 0 - tie (28-3-1) Away 1987 AUG 38, ELM 3 (29-3-1) Home 1988 AUG 21, ELM 7 (30-3-1) Away 1989 AUG 37, ELM 0 (31-3-1) Home 1990 AUG 41, ELM 0 (32-3-1) Home 1990 AUG 41, ELM 0 (32-3-1) Home 1991 AUG 62, ELM 0 (33-3-1) Home 1992 AUG 46, ELM 14 (34-3-1) Home 1993 AUG 46, ELM 13 (35-3-1) Away 1994 AUG 34, ELM 6 (36-3-1) Home 1995 AUG 35, ELM 7 (37-3-1) Away 1996 AUG 40, ELM 7 (38-3-1) Home 1997 AUG 50, ELM 14 (39-3-1) Home 1999 AUG 40, ELM 0 (40-3-1) Home 1999 AUG 40, ELM 0 (40-3-1) Home 1999 AUG 40, ELM 6 (41-3-1) Away 1998 AUG 22, ELM 0 (40-3-1) Home 1999 AUG 40, ELM 6 (41-3-1) Away 1900 AUG 49, ELM 31 (42-3-1) Away 2001 AUG 62, ELM 0 (43-3-1) Home 2002 AUG 58, ELM 0 (44-3-1) Home 2003 AUG 28, ELM 0 (44-3-1) Away 2004 AUG 49, ELM 42 (47-3-1) Away 2005 AUG 64, ELM 42 (47-3-1) Away 2006 AUG 28, ELM 14 (48-3-1) Away 2007 AUG 28, ELM 14 (48-3-1) Away 2007 AUG 28, ELM 14 (48-3-1) Away 2007 AUG 28, ELM 17 (49-3-1) Home   |      |                         |      |
| 1980 AUG 22, ELM 14 (23-3) Away 1981 AUG 35, ELM 8 (24-3) Home 1982 AUG 27, ELM 24 (25-3) Away 1983 AUG 23, ELM 16 (26-3) Home 1984 AUG 21, ELM 0 (27-3) Away 1985 AUG 35, ELM 0 (28-3) Home 1986 AUG 0, ELM 0 - tie (28-3-1) Away 1987 AUG 38, ELM 3 (29-3-1) Home 1988 AUG 21, ELM 7 (30-3-1) Home 1999 AUG 37, ELM 0 (31-3-1) Home 1990 AUG 41, ELM 0 (32-3-1) Home 1990 AUG 41, ELM 0 (32-3-1) Home 1991 AUG 62, ELM 0 (33-3-1) Home 1992 AUG 46, ELM 14 (34-3-1) Home 1993 AUG 46, ELM 13 (35-3-1) Away 1994 AUG 34, ELM 6 (36-3-1) Home 1995 AUG 35, ELM 7 (37-3-1) Away 1996 AUG 40, ELM 7 (38-3-1) Home 1997 AUG 50, ELM 14 (39-3-1) Home 1998 AUG 22, ELM 0 (40-3-1) Home 1999 AUG 40, ELM 6 (41-3-1) Away 1998 AUG 22, ELM 0 (40-3-1) Home 1999 AUG 40, ELM 6 (41-3-1) Away 1900 AUG 49, ELM 31 (42-3-1) Away 2001 AUG 62, ELM 0 (43-3-1) Home 2002 AUG 58, ELM 0 (44-3-1) Home 2003 AUG 28, ELM 14 (48-3-1) Away 2004 AUG 49, ELM 27 (46-3-1) Away 2005 AUG 64, ELM 42 (47-3-1) Home 2006 AUG 28, ELM 14 (48-3-1) Away 2007 AUG 28, ELM 17 (49-3-1) Home  |      | FIM 29 ALIC 6 (22-2)    |      |
| 1981 AUG 35, ELM 8 (24-3) Home 1982 AUG 27, ELM 24 (25-3) Away 1983 AUG 23, ELM 16 (26-3) Home 1984 AUG 21, ELM 0 (27-3) Away 1985 AUG 35, ELM 0 (28-3) Home 1986 AUG 0, ELM 0 - tie (28-3-1) Home 1987 AUG 38, ELM 3 (29-3-1) Home 1988 AUG 21, ELM 7 (30-3-1) Home 1989 AUG 37, ELM 0 (31-3-1) Home 1990 AUG 41, ELM 0 (32-3-1) Home 1990 AUG 41, ELM 0 (32-3-1) Home 1991 AUG 62, ELM 0 (33-3-1) Home 1992 AUG 46, ELM 13 (35-3-1) Home 1993 AUG 46, ELM 13 (35-3-1) Home 1994 AUG 37, ELM 6 (36-3-1) Home 1995 AUG 35, ELM 7 (37-3-1) Home 1996 AUG 40, ELM 6 (36-3-1) Home 1997 AUG 50, ELM 14 (39-3-1) Home 1998 AUG 22, ELM 0 (40-3-1) Home 1999 AUG 40, ELM 6 (41-3-1) Away 1998 AUG 22, ELM 0 (40-3-1) Home 1999 AUG 40, ELM 6 (41-3-1) Away 2000 AUG 49, ELM 31 (42-3-1) Away 2001 AUG 62, ELM 0 (43-3-1) Home 2002 AUG 58, ELM 0 (43-3-1) Home 2003 AUG 28, ELM 14 (48-3-1) Away 2004 AUG 28, ELM 14 (48-3-1) Away 2005 AUG 64, ELM 42 (47-3-1) Home 2006 AUG 28, ELM 14 (48-3-1) Away 2007 AUG 28, ELM 17 (49-3-1) Home  |      | ALIC 22 ELM 14 (22.2)   |      |
| 1982 AUG 27, ELM 24 (25-3) Away 1983 AUG 23, ELM 16 (26-3) Home 1984 AUG 21, ELM 0 (27-3) Away 1985 AUG 35, ELM 0 (28-3) Home 1986 AUG 0, ELM 0 - tie (28-3-1) Away 1987 AUG 38, ELM 3 (29-3-1) Home 1988 AUG 21, ELM 7 (30-3-1) Away 1989 AUG 37, ELM 0 (31-3-1) Home 1990 AUG 41, ELM 0 (32-3-1) Away 1991 AUG 62, ELM 0 (33-3-1) Home 1992 AUG 46, ELM 14 (34-3-1) Home 1993 AUG 46, ELM 13 (35-3-1) Home 1993 AUG 46, ELM 16 (36-3-1) Home 1995 AUG 35, ELM 7 (37-3-1) Away 1996 AUG 40, ELM 7 (38-3-1) Home 1997 AUG 50, ELM 14 (39-3-1) Home 1998 AUG 22, ELM 0 (40-3-1) Home 1999 AUG 40, ELM 6 (41-3-1) Away 1998 AUG 22, ELM 0 (40-3-1) Home 1999 AUG 40, ELM 6 (41-3-1) Away 2000 AUG 49, ELM 31 (42-3-1) Away 2001 AUG 62, ELM 0 (43-3-1) Home 2002 AUG 58, ELM 0 (43-3-1) Home 2003 AUG 28, ELM 14 (48-3-1) Away 2004 AUG 49, ELM 27 (46-3-1) Away 2005 AUG 64, ELM 42 (47-3-1) Home 2006 AUG 28, ELM 14 (48-3-1) Away 2007 AUG 28, ELM 17 (49-3-1) Home   |      | AUG 22, ELM 14 (23-3)   |      |
| 1983 AUG 23, ELM 16 (26-3) Home 1984 AUG 21, ELM 0 (27-3) Away 1985 AUG 35, ELM 0 (28-3) Home 1986 AUG 0, ELM 0 - tie (28-3-1) Away 1987 AUG 38, ELM 3 (29-3-1) Home 1988 AUG 21, ELM 7 (30-3-1) Home 1998 AUG 21, ELM 7 (30-3-1) Home 1990 AUG 41, ELM 0 (31-3-1) Home 1990 AUG 41, ELM 0 (32-3-1) Away 1991 AUG 62, ELM 0 (33-3-1) Home 1992 AUG 46, ELM 14 (34-3-1) Home 1993 AUG 46, ELM 13 (35-3-1) Home 1994 AUG 34, ELM 6 (36-3-1) Home 1995 AUG 35, ELM 7 (37-3-1) Away 1996 AUG 40, ELM 7 (38-3-1) Home 1997 AUG 50, ELM 14 (39-3-1) Home 1998 AUG 22, ELM 0 (40-3-1) Home 1999 AUG 40, ELM 6 (41-3-1) Away 1998 AUG 22, ELM 0 (40-3-1) Home 1999 AUG 40, ELM 6 (41-3-1) Away 2000 AUG 49, ELM 31 (42-3-1) Away 2001 AUG 62, ELM 0 (43-3-1) Home 2002 AUG 58, ELM 0 (44-3-1) Home 2003 AUG 28, ELM 31 (45-3-1) Away 2004 AUG 49, ELM 27 (46-3-1) Away 2005 AUG 64, ELM 42 (47-3-1) Home 2006 AUG 28, ELM 14 (48-3-1) Away 2007 AUG 28, ELM 7 (49-3-1) Home  |      |                         |      |
| 1984 AUG 21, ELM 0 (27-3) Away 1985 AUG 35, ELM 0 (28-3) Home 1986 AUG 0, ELM 0 - tie (28-3-1) Away 1987 AUG 38, ELM 3 (29-3-1) Home 1988 AUG 21, ELM 7 (30-3-1) Home 1998 AUG 37, ELM 0 (31-3-1) Home 1990 AUG 41, ELM 0 (32-3-1) Away 1991 AUG 62, ELM 0 (33-3-1) Home 1992 AUG 46, ELM 14 (34-3-1) Home 1993 AUG 46, ELM 13 (35-3-1) Away 1994 AUG 34, ELM 6 (36-3-1) Home 1995 AUG 35, ELM 7 (37-3-1) Away 1996 AUG 40, ELM 7 (38-3-1) Home 1997 AUG 50, ELM 14 (39-3-1) Home 1998 AUG 22, ELM 0 (40-3-1) Home 1999 AUG 40, ELM 6 (41-3-1) Away 1998 AUG 25, ELM 0 (40-3-1) Home 1999 AUG 40, ELM 6 (41-3-1) Away 1998 AUG 27, ELM 0 (43-3-1) Home 1999 AUG 49, ELM 31 (42-3-1) Away 1900 AUG 49, ELM 0 (44-3-1) Home 1901 AUG 62, ELM 0 (44-3-1) Home 1902 AUG 58, ELM 0 (44-3-1) Away 1903 AUG 28, ELM 31 (45-3-1) Away 1904 AUG 49, ELM 27 (46-3-1) Away 1905 AUG 64, ELM 42 (47-3-1) Home 1906 AUG 28, ELM 14 (48-3-1) Away 1907 AUG 28, ELM 7 (49-3-1) Home   |      |                         |      |
| 1985 AUG 35, ELM 0 (28-3) Home 1986 AUG 0, ELM 0 - tie (28-3-1) Away 1987 AUG 38, ELM 3 (29-3-1) Home 1988 AUG 21, ELM 7 (30-3-1) Away 1989 AUG 37, ELM 0 (31-3-1) Home 1990 AUG 41, ELM 0 (32-3-1) Home 1991 AUG 62, ELM 0 (33-3-1) Home 1992 AUG 46, ELM 14 (34-3-1) Home 1993 AUG 46, ELM 13 (35-3-1) Away 1994 AUG 34, ELM 6 (36-3-1) Home 1995 AUG 35, ELM 7 (37-3-1) Away 1996 AUG 40, ELM 7 (38-3-1) Home 1997 AUG 50, ELM 14 (39-3-1) Home 1997 AUG 50, ELM 14 (39-3-1) Home 1999 AUG 40, ELM 6 (41-3-1) Away 1998 AUG 22, ELM 0 (40-3-1) Home 1999 AUG 40, ELM 6 (41-3-1) Away 2000 AUG 49, ELM 31 (42-3-1) Away 2001 AUG 62, ELM 0 (43-3-1) Home 2002 AUG 58, ELM 0 (44-3-1) Home 2003 AUG 28, ELM 14 (39-3-1) Away 2004 AUG 49, ELM 31 (45-3-1) Away 2005 AUG 64, ELM 42 (47-3-1) Home 2006 AUG 28, ELM 14 (48-3-1) Away 2005 AUG 64, ELM 42 (47-3-1) Home 2006 AUG 28, ELM 14 (48-3-1) Away 2007 AUG 28, ELM 17 (49-3-1) Home  |      | AUG 23, ELM 10 (20-3)   |      |
| 1986 AUG 0, ELM 0 - tie (28-3-1) Away 1987 AUG 38, ELM 3 (29-3-1) Home 1988 AUG 21, ELM 7 (30-3-1) Away 1989 AUG 37, ELM 0 (31-3-1) Home 1990 AUG 41, ELM 0 (32-3-1) Home 1991 AUG 62, ELM 0 (33-3-1) Home 1992 AUG 46, ELM 14 (34-3-1) Home 1993 AUG 46, ELM 13 (35-3-1) Away 1994 AUG 34, ELM 6 (36-3-1) Home 1995 AUG 35, ELM 7 (37-3-1) Away 1996 AUG 40, ELM 7 (38-3-1) Home 1997 AUG 50, ELM 14 (39-3-1) Home 1999 AUG 40, ELM 6 (41-3-1) Home 1999 AUG 40, ELM 14 (39-3-1) Away 1998 AUG 22, ELM 0 (40-3-1) Home 1999 AUG 40, ELM 6 (41-3-1) Away 2000 AUG 49, ELM 31 (42-3-1) Away 2001 AUG 62, ELM 0 (43-3-1) Home 2002 AUG 58, ELM 0 (44-3-1) Home 2003 AUG 28, ELM 14 (48-3-1) Away 2004 AUG 49, ELM 27 (46-3-1) Away 2005 AUG 64, ELM 42 (47-3-1) Home 2006 AUG 28, ELM 14 (48-3-1) Away 2007 AUG 28, ELM 14 (48-3-1) Away 2007 AUG 28, ELM 17 (49-3-1) Home   |      |                         | •    |
| 1987 AUG 38, ELM 3 (29-3-1) Home 1988 AUG 21, ELM 7 (30-3-1) Away 1989 AUG 37, ELM 0 (31-3-1) Home 1990 AUG 41, ELM 0 (32-3-1) Away 1991 AUG 62, ELM 0 (33-3-1) Home 1992 AUG 46, ELM 14 (34-3-1) Home 1993 AUG 46, ELM 13 (35-3-1) Away 1994 AUG 34, ELM 6 (36-3-1) Home 1995 AUG 35, ELM 7 (37-3-1) Away 1996 AUG 40, ELM 7 (38-3-1) Home 1997 AUG 50, ELM 14 (39-3-1) Home 1999 AUG 40, ELM 0 (40-3-1) Home 1999 AUG 40, ELM 0 (41-3-1) Away 1998 AUG 22, ELM 0 (40-3-1) Home 1999 AUG 40, ELM 6 (31-3-1) Away 2000 AUG 49, ELM 31 (42-3-1) Away 2001 AUG 62, ELM 0 (43-3-1) Home 2002 AUG 58, ELM 0 (43-3-1) Home 2003 AUG 28, ELM 14 (48-3-1) Away 2004 AUG 49, ELM 27 (46-3-1) Away 2005 AUG 64, ELM 42 (47-3-1) Home 2006 AUG 28, ELM 14 (48-3-1) Away 2006 AUG 28, ELM 14 (48-3-1) Away 2007 AUG 28, ELM 17 (49-3-1) Home  |      |                         |      |
| 1988 AUG 21, ELM 7 (30-3-1) Away 1989 AUG 37, ELM 0 (31-3-1) Home 1990 AUG 41, ELM 0 (32-3-1) Away 1991 AUG 62, ELM 0 (33-3-1) Home 1992 AUG 46, ELM 14 (34-3-1) Home 1993 AUG 46, ELM 13 (35-3-1) Away 1994 AUG 34, ELM 6 (36-3-1) Home 1995 AUG 35, ELM 7 (37-3-1) Away 1996 AUG 40, ELM 7 (38-3-1) Home 1997 AUG 50, ELM 14 (39-3-1) Away 1998 AUG 22, ELM 0 (40-3-1) Home 1999 AUG 40, ELM 6 (41-3-1) Away 2000 AUG 49, ELM 31 (42-3-1) Away 2001 AUG 62, ELM 0 (43-3-1) Home 2002 AUG 58, ELM 0 (44-3-1) Home 2003 AUG 28, ELM 31 (45-3-1) Away 2004 AUG 49, ELM 27 (46-3-1) Away 2005 AUG 64, ELM 42 (47-3-1) Home 2006 AUG 28, ELM 14 (48-3-1) Away 2007 AUG 28, ELM 14 (48-3-1) Away 2007 AUG 28, ELM 17 (49-3-1) Home   |      |                         |      |
| 1989 AUG 37, ELM 0 (31-3-1) Home 1990 AUG 41, ELM 0 (32-3-1) Away 1991 AUG 62, ELM 0 (33-3-1) Home 1992 AUG 46, ELM 14 (34-3-1) Home 1993 AUG 46, ELM 13 (35-3-1) Away 1994 AUG 34, ELM 6 (36-3-1) Home 1995 AUG 35, ELM 7 (37-3-1) Home 1996 AUG 40, ELM 7 (38-3-1) Home 1997 AUG 50, ELM 14 (39-3-1) Home 1998 AUG 22, ELM 0 (40-3-1) Home 1999 AUG 40, ELM 6 (41-3-1) Away 2000 AUG 49, ELM 31 (42-3-1) Away 2001 AUG 62, ELM 0 (43-3-1) Home 2002 AUG 58, ELM 0 (44-3-1) Home 2003 AUG 28, ELM 31 (45-3-1) Away 2004 AUG 49, ELM 27 (46-3-1) Away 2005 AUG 64, ELM 42 (47-3-1) Home 2006 AUG 28, ELM 14 (48-3-1) Away 2007 AUG 28, ELM 14 (48-3-1) Away 2007 AUG 28, ELM 17 (49-3-1) Home  |      |                         |      |
| 1990 AUG 41, ELM 0 (32-3-1) Away 1991 AUG 62, ELM 0 (33-3-1) Home 1992 AUG 46, ELM 14 (34-3-1) Home 1993 AUG 46, ELM 13 (35-3-1) Away 1994 AUG 34, ELM 6 (36-3-1) Home 1995 AUG 35, ELM 7 (37-3-1) Home 1996 AUG 40, ELM 7 (38-3-1) Home 1997 AUG 50, ELM 14 (39-3-1) Home 1998 AUG 22, ELM 0 (40-3-1) Home 1999 AUG 40, ELM 6 (41-3-1) Away 2000 AUG 49, ELM 31 (42-3-1) Away 2001 AUG 62, ELM 0 (43-3-1) Home 2002 AUG 58, ELM 0 (44-3-1) Home 2003 AUG 28, ELM 31 (45-3-1) Away 2004 AUG 49, ELM 27 (46-3-1) Away 2005 AUG 64, ELM 42 (47-3-1) Home 2006 AUG 28, ELM 14 (48-3-1) Away 2007 AUG 28, ELM 14 (48-3-1) Away 2007 AUG 28, ELM 7 (49-3-1) Home  |      | AUG 27, ELM 7 (30-3-1)  | -    |
| 1991 AUG 62, ELM 0 (33-3-1) Home 1992 AUG 46, ELM 14 (34-3-1) Home 1993 AUG 46, ELM 13 (35-3-1) Away 1994 AUG 34, ELM 6 (36-3-1) Home 1995 AUG 35, ELM 7 (37-3-1) Away 1996 AUG 40, ELM 7 (38-3-1) Home 1997 AUG 50, ELM 14 (39-3-1) Home 1998 AUG 22, ELM 0 (40-3-1) Home 1999 AUG 40, ELM 6 (41-3-1) Away 2000 AUG 49, ELM 31 (42-3-1) Away 2001 AUG 62, ELM 0 (43-3-1) Home 2002 AUG 58, ELM 0 (44-3-1) Home 2003 AUG 28, ELM 31 (45-3-1) Away 2004 AUG 49, ELM 27 (46-3-1) Away 2005 AUG 64, ELM 42 (47-3-1) Home 2006 AUG 28, ELM 14 (48-3-1) Away 2006 AUG 28, ELM 14 (48-3-1) Away 2007 AUG 28, ELM 7 (49-3-1) Home   |      |                         |      |
| 1992 AUG 46, ELM 14 (34-3-1) Home 1993 AUG 46, ELM 13 (35-3-1) Away 1994 AUG 34, ELM 6 (36-3-1) Home 1995 AUG 35, ELM 7 (37-3-1) Away 1996 AUG 40, ELM 7 (38-3-1) Home 1997 AUG 50, ELM 14 (39-3-1) Home 1998 AUG 22, ELM 0 (40-3-1) Home 1999 AUG 40, ELM 6 (41-3-1) Away 2000 AUG 49, ELM 31 (42-3-1) Away 2001 AUG 62, ELM 0 (43-3-1) Home 2002 AUG 58, ELM 0 (44-3-1) Home 2003 AUG 28, ELM 31 (45-3-1) Away 2004 AUG 49, ELM 27 (46-3-1) Away 2005 AUG 64, ELM 42 (47-3-1) Home 2006 AUG 28, ELM 14 (48-3-1) Away 2007 AUG 28, ELM 14 (48-3-1) Away   |      |                         | -    |
| 1993 AUG 46, ELM 13 (35-3-1) Away 1994 AUG 34, ELM 6 (36-3-1) Home 1995 AUG 35, ELM 7 (37-3-1) Away 1996 AUG 40, ELM 7 (38-3-1) Home 1997 AUG 50, ELM 14 (39-3-1) Home 1999 AUG 40, ELM 6 (40-3-1) Home 1999 AUG 40, ELM 6 (41-3-1) Away 2000 AUG 49, ELM 31 (42-3-1) Away 2001 AUG 62, ELM 0 (43-3-1) Home 2002 AUG 58, ELM 0 (44-3-1) Home 2003 AUG 28, ELM 31 (45-3-1) Away 2004 AUG 49, ELM 27 (46-3-1) Away 2005 AUG 64, ELM 42 (47-3-1) Home 2006 AUG 28, ELM 14 (48-3-1) Away 2007 AUG 28, ELM 14 (48-3-1) Away   |      | AUG 62, ELM 0 (33-3-1)  |      |
| 1994 AUG 34, ELM 6 (36-3-1) Home<br>1995 AUG 35, ELM 7 (37-3-1) Away<br>1996 AUG 40, ELM 7 (38-3-1) Home<br>1997 AUG 50, ELM 14 (39-3-1) Away<br>1998 AUG 22, ELM 0 (40-3-1) Home<br>1999 AUG 40, ELM 6 (41-3-1) Away<br>2000 AUG 49, ELM 31 (42-3-1) Away<br>2001 AUG 62, ELM 0 (43-3-1) Home<br>2002 AUG 58, ELM 0 (44-3-1) Home<br>2003 AUG 28, ELM 31 (45-3-1) Away<br>2004 AUG 49, ELM 27 (46-3-1) Away<br>2005 AUG 64, ELM 42 (47-3-1) Home<br>2006 AUG 28, ELM 14 (48-3-1) Away<br>2007 AUG 28, ELM 7 (49-3-1) Home   |      | AUG 46, ELM 14 (34-3-1) |      |
| 1995 AUG 35, ELM 7 (37-3-1) Away 1996 AUG 40, ELM 7 (38-3-1) Home 1997 AUG 50, ELM 14 (39-3-1) Away 1998 AUG 22, ELM 0 (40-3-1) Home 1999 AUG 40, ELM 6 (41-3-1) Away 2000 AUG 49, ELM 31 (42-3-1) Away 2001 AUG 62, ELM 0 (43-3-1) Home 2002 AUG 58, ELM 0 (44-3-1) Home 2003 AUG 28, ELM 31 (45-3-1) Away 2004 AUG 49, ELM 27 (46-3-1) Away 2005 AUG 64, ELM 42 (47-3-1) Home 2006 AUG 28, ELM 14 (48-3-1) Away 2007 AUG 28, ELM 7 (49-3-1) Home   |      |                         | -    |
| 1996 AUG 40, ELM 7 (38-3-1) Home<br>1997 AUG 50, ELM 14 (39-3-1) Away<br>1998 AUG 22, ELM 0 (40-3-1) Home<br>1999 AUG 40, ELM 6 (41-3-1) Away<br>2000 AUG 49, ELM 31 (42-3-1) Home<br>2001 AUG 62, ELM 0 (43-3-1) Home<br>2002 AUG 58, ELM 0 (44-3-1) Home<br>2003 AUG 28, ELM 31 (45-3-1) Away<br>2004 AUG 49, ELM 27 (46-3-1) Away<br>2005 AUG 64, ELM 42 (47-3-1) Home<br>2006 AUG 28, ELM 14 (48-3-1) Away<br>2007 AUG 28, ELM 7 (49-3-1) Home   |      | AUG 34, ELM 6 (36-3-1)  |      |
| 1997 AUG 50, ELM 14 (39-3-1) Away<br>1998 AUG 22, ELM 0 (40-3-1) Home<br>1999 AUG 40, ELM 6 (41-3-1) Away<br>2000 AUG 49, ELM 31 (42-3-1) Away<br>2001 AUG 62, ELM 0 (43-3-1) Home<br>2002 AUG 58, ELM 0 (44-3-1) Home<br>2003 AUG 28, ELM 31 (45-3-1) Away<br>2004 AUG 49, ELM 27 (46-3-1) Away<br>2005 AUG 64, ELM 42 (47-3-1) Home<br>2006 AUG 28, ELM 14 (48-3-1) Away<br>2007 AUG 28, ELM 7 (49-3-1) Home   |      | AUG 35, ELM / (3/-3-1)  | •    |
| 1998 AUG 22, ELM 0 (40-3-1) Home<br>1999 AUG 40, ELM 6 (41-3-1) Away<br>2000 AUG 49, ELM 31 (42-3-1) Away<br>2001 AUG 62, ELM 0 (43-3-1) Home<br>2002 AUG 58, ELM 0 (44-3-1) Home<br>2003 AUG 28, ELM 31 (45-3-1) Away<br>2004 AUG 49, ELM 27 (46-3-1) Away<br>2005 AUG 64, ELM 42 (47-3-1) Home<br>2006 AUG 28, ELM 14 (48-3-1) Away<br>2007 AUG 28, ELM 7 (49-3-1) Home  |      | AUG 40, ELM / (38-3-1)  |      |
| 1999 AUG 40, ELM 6 (41-3-1) Away<br>2000 AUG 49, ELM 31 (42-3-1) Away<br>2001 AUG 62, ELM 0 (43-3-1) Home<br>2002 AUG 58, ELM 0 (44-3-1) Home<br>2003 AUG 28, ELM 31 (45-3-1) Away<br>2004 AUG 49, ELM 27 (46-3-1) Away<br>2005 AUG 64, ELM 42 (47-3-1) Home<br>2006 AUG 28, ELM 14 (48-3-1) Away<br>2007 AUG 28, ELM 7 (49-3-1) Home  |      |                         | •    |
| 2000       AUG 49, ELM 31 (42-3-1)       Away         2001       AUG 62, ELM 0 (43-3-1)       Home         2002       AUG 58, ELM 0 (44-3-1)       Home         2003       AUG 28, ELM 31 (45-3-1)       Away         2004       AUG 49, ELM 27 (46-3-1)       Away         2005       AUG 64, ELM 42 (47-3-1)       Home         2006       AUG 28, ELM 14 (48-3-1)       Away         2007       AUG 28, ELM 7 (49-3-1)       Home   |      |                         |      |
| 2001       AUG 62, ELM 0 (43-3-1)       Home         2002       AUG 58, ELM 0 (44-3-1)       Home         2003       AUG 28, ELM 31 (45-3-1)       Away         2004       AUG 49, ELM 27 (46-3-1)       Away         2005       AUG 64, ELM 42 (47-3-1)       Home         2006       AUG 28, ELM 14 (48-3-1)       Away         2007       AUG 28, ELM 7 (49-3-1)       Home   |      | AUG 40, ELM 6 (41-3-1)  |      |
| 2002       AUG 58, ELM 0 (44-3-1)       Home         2003       AUG 28, ELM 31 (45-3-1)       Away         2004       AUG 49, ELM 27 (46-3-1)       Away         2005       AUG 64, ELM 42 (47-3-1)       Home         2006       AUG 28, ELM 14 (48-3-1)       Away         2007       AUG 28, ELM 7 (49-3-1)       Home  |      | AUG 49, ELM 31 (42-3-1) |      |
| 2003       AUG 28, ELM 31 (45-3-1)       Away         2004       AUG 49, ELM 27 (46-3-1)       Away         2005       AUG 64, ELM 42 (47-3-1)       Home         2006       AUG 28, ELM 14 (48-3-1)       Away         2007       AUG 28, ELM 7 (49-3-1)       Home   |      | AUG 62, ELM 0 (43-3-1)  | Home |
| 2004 AUG 49, ELM 27 (46-3-1) Away<br>2005 AUG 64, ELM 42 (47-3-1) Home<br>2006 AUG 28, ELM 14 (48-3-1) Away<br>2007 AUG 28, ELM 7 (49-3-1) Home  |      | AUG 58, ELM 0 (44-3-1)  |      |
| 2005 AUG 64, ELM 42 (47-3-1) Home<br>2006 AUG 28, ELM 14 (48-3-1) Away<br>2007 AUG 28, ELM 7 (49-3-1) Home   | 2003 |                         |      |
| 2006 AUG 28, ELM 14 (48-3-1) Away<br>2007 AUG 28, ELM 7 (49-3-1) Home  |      | AUG 49, ELM 27 (46-3-1) |      |
| 2007 AUG 28, ELM 7 (49-3-1) Home   | 2005 |                         |      |
| 2007 AUG 28, ELM 7 (49-3-1) Home   |      |                         | Away |
| 2008 AUG 42, ELM 6 (50-3-1) Away   | 2007 | AUG 28, ELM 7 (49-3-1)  |      |
|  | 2008 | AUG 42, ELM 6 (50-3-1)  | Away |
|  |      |                         |      |

**SERIES NOTES:** Elmhurst has not beaten Augustana since a 28-6 win in Rock Island in 1979...Since that time the two teams have met 29 times with Augustana winning 28 and the 1986 game ending in a 0-0 tie...Overall, the Vikings hold a huge 50-3-1 lead in this series ...Augustana scored six shutouts against the Bluejays in eight meetings between 1984 and 1991.

#### **AUGUSTANA vs. WHEATON**

SERIES RECORD: Augustana 29, Wheaton 22 with two ties (through 2008 season)

| YEAR         | SCORE (Running Record)                               | SITE         |
|--------------|--|--------------|
| 1924         | AUG 3, WHE 0 (1-0)                                   | NA           |
| 1925         | AUG 21, WHE 0 (2-0)                                  | NA           |
| 1929         | AUG 6, WHE 6 - tie (2-0-1)                           | NA           |
| 1948         | WHE 13, AUG 0 (2-1-1)                                | Home         |
| 1952         | WHE 47, AUG 6 (2-2-1)                                | Away         |
| 1954         | WHE 46, AUG 6 (2-3-1)                                | Home         |
| 1955         | WHE 26, AUG 0 (2-4-1)                                |              |
| 1956         | WHE 33, AUG 12 (2-5-1)                               | Away<br>Home |
| 1957         | WHE 44, AUG 6 (2-6-1)                                | Away         |
| 1958         | WHE 67, AUG 12 (2-7-1)                               |              |
| 1959         | WHE 33, AUG 13 (2-8-1)                               | Home<br>Away |
| 1960         | AUG 19, WHE 19 (2-8-2)                               | Home         |
| 1968         | WHE 14, AUG 13 (2-9-2)                               | Away         |
| 1969         | AUG 28, WHE 0 (3-9-2)                                | Home         |
| 1970         | AUG 10, WHE 7 (4-9-2)                                | Home         |
| 1971         | AUG 42, WHE 23 (5-9-2)                               |              |
| 1971         | AUG 23, WHE 6 (6-9-2)                                | Away         |
| 1972         | AUG 23, WHE 14 (7-9-2)                               | Home         |
| 1973         | AUG 34, WHE 19 (8-9-2)                               | Away         |
|              | WHE 37, AUG 35 (8-10-2)                              | Home         |
| 1975<br>1976 | AUG 26, WHE 7 (9-10-2)                               | Away         |
|              | AUG 20, WITE / (9-10-2)                              | Home         |
| 1977         | WHE 34, AUG 29 (9-11-2)<br>WHE 27, AUG 3 (9-12-2)    | Away         |
| 1978         |  | Home         |
| 1979         | AUG 14, WHE 10 (10-12-2)                             | Away         |
| 1980         | AUG 20, WHE 15 (11-12-2)<br>AUG 17, WHE 7 (12-12-2)  | Home         |
| 1981         | AUG 17, WHE / (12-12-2)                              | Away         |
| 1982         | AUG 37, WHE 0 (13-12-2)                              | Home         |
| 1983         | AUG 47, WHE 12 (12-12-2)<br>AUG 45, WHE 14 (15-12-2) | Away         |
| 1984         | AUG 45, WHE 14 (15-12-2)                             | Home         |
| 1985         | AUG 26, WHE 14 (16-12-2)                             | Away         |
| 1986         | AUG 18, WHE 17 (17-12-2)<br>AUG 28, WHE 6 (18-12-2)  | Home         |
| 1987         | AUG 30, WHE 13 (19-12-2)                             | Away         |
| 1988         | AUG 30, WHE 13 (19-12-2)                             | Home         |
| 1989         | AUG 24, WHE 20 (20-12-2)                             | Away         |
| 1990         | AUG 24, WHE 7 (21-12-2)                              | Home         |
| 1991         | WHE 42, AUG 19 (21-13-2)                             | Away         |
| 1992         | AUG 20, WHE 15 (22-13-2)<br>AUG 14, WHE 6 (23-13-2)  | Home         |
| 1993         | AUG 14, WHE 0 (23-13-2)                              | Away         |
| 1994         | AUG 26, WHE 21 (24-13-2)                             | Home         |
| 1995         | WHE 35, AUG 27 (24-14-2)                             | Away         |
| 1996         | WHE 16, AUG 12 (24-15-2)                             | Home         |
| 1997         | AUG 21, WHE 16 (25-15-2)                             | Away         |
| 1998         | AUG 34, WHE 21 (26-15-2)                             | Home         |
| 1999         | AUG 31, WHE 19 (27-15-2)                             | Away         |
| 2000         | WHE 37, AUG 30 (27-16-2)                             | Home         |
| 2001         | WHE 34, AUG 32 (27-17-2)                             | Away         |
| 2002         | WHE 38, AUG 14 (27-18-2)<br>WHE 28, AUG 27 (27-19-2) | Away         |
| 2003         | WHE 20 ALC 20 (27-19-2)                              | Home         |
| 2004         | WHE 39, AUG 38 (27-20-2)                             | Home         |
| 2005         | AUG 28, WHE 7 (28-20-2)<br>AUG 17, WHE 14 (29-20-2)  | Away         |
| 2006<br>2007 |  | Home         |
| 2007         | WHE 28, AUG 24 (29-21-2)<br>WHE 26, AUG 14 (29-22-2) | Away         |
| 2000         | WIIL 20, AUG 14 (25-22-2)                            | Home         |
|              |  |              |

**SERIES NOTES:** Augustana leads this series 29-22-2....Wheaton won last year's meeting 26-14 in Rock Island...Wheaton led this series 9-2-2 after a 14-13 win in 1968 but since that time Augustana has victories in 27 of the last 40 games played...The 2000 game was a double overtime affair that allowed the Thunder to clinch a tie for the CCIW title on the final game of the season...In 2001 the Thunder scored on the final play of the game to hand the CCIW champion Vikings their only regular season loss...Both the 2003 and 2004 games were decided in the closing seconds.

### YEAR BY YEAR SERIES RECORD WITH 2009 OPPONENTS

YEAR

1928

1929

## AUGUSTANA vs. ILLINOIS WESLEYAN

SERIES RECORD: Illinois Wesleyan 39, Augustana 34 with one tie (through 2008 season)

| VEAD                | SCORE (Bunning Booked)                               | CITE                |
|---------------------|--|---------------------|
| <b>YEAR</b><br>1917 | SCORE (Running Record)<br>IWU 12, AUG 3 (0-1)        | <b>SITE</b><br>Away |
| 1919                | AUG 6, IWU 6 - tie (0-1-1)                           | Away                |
| 1920                | AUG 28, IWU 10 (1-1-1)                               | Home                |
| 1921                | AUG 14, IWU 0 (2-1-1)                                | Away                |
| 1922                | IWU 3, AUG 0 (2-2-1)                                 | Home                |
| 1923                | IWU 24, AUG 0 (2-3-1)                                | Away                |
| 1924<br>1925        | IWU 6, AUG 0 (2-4-1)<br>IWU 13, AUG 0 (2-5-1)        | Home<br>Away        |
| 1926                | AUG 7, IWU 6 (3-5-1)                                 | Away                |
| 1927                | IWU 19, AUG 0 (3-6-1)                                | Away                |
| 1928                | AUG 6, IWU 0 (4-6-1)                                 | NA ´                |
| 1929                | IWU 39, AUG 0 (4-7-1)                                | NA                  |
| 1946                | IWU 25, AUG 13 (4-8-1)                               | Away                |
| 1947                | IWU 9, AUG 0 (4-9-1)                                 | Away                |
| 1949<br>1950        | AUG 15, IWU 6 (5-9-1)<br>IWU 20, AUG 0 (5-10-1)      | Home<br>Away        |
| 1951                | IWU 13, AUG 12 (5-11-1)                              | Home                |
| 1952                | IWU 13, AUG 7 (5-12-1)                               | Away                |
| 1953                | IWU 19, AUG 13 (5-13-1)                              | Home                |
| 1954                | IWU 46, AUG 6 (5-14-1)                               | Away                |
| 1955                | IWU 14, AUG 0 (5-15-1)                               | Away                |
| 1956                | IWU 34, AUG 25 (5-16-1)<br>AUG 27, IWU 20 (6-16-1)   | Home                |
| 1957<br>1958        | IWU 8, AUG 6 (6-17-1)                                | Home<br>Home        |
| 1959                | IWU 6, AUG 2 (6-18-1)                                | Away                |
| 1960                | IWU 9, AUG 7 (6-19-1)                                | Home                |
| 1961                | AUG 21, IWU 13 (7-19-1)                              | Away                |
| 1962                | IWU 10, AUG 7 (7-20-1)                               | Home                |
| 1963                | IWU 21, AUG 10 (7-21-1)                              | Away                |
| 1964                | IWU 20, AUG 16 (7-22-1)                              | Home                |
| 1965<br>1966        | IWU 20, AUG 7 (7-23-1)<br>IWU 14, AUG 7 (7-24-1)     | Away<br>Home        |
| 1967                | IWU 17, AUG 3 (7-25-1)                               | Away                |
| 1968                | AUG 28, IWU 20 (8-25-1)                              | Home                |
| 1969                | AUG 35, IWU 34 (9-25-1)                              | Away                |
| 1970                | IWU 30, AUG 0 (9-26-1)                               | Away                |
| 1971                | AUG 14, IWU 7 (10-26-1)                              | Home                |
| 1972                | IWU 48, AUG 20 (10-27-1)                             | Away                |
| 1973<br>1974        | AUG 13, IWU 6 (11-27-1)<br>IWU 35, AUG 6 (11-28-1)   | Home<br>Away        |
| 1975                | AUG 14, IWU 13 (12-28-1)                             | Home                |
| 1976                | AUG 16, IWU 13 (13-28-1)                             | Away                |
| 1977                | IWU 12, AUG 3 (13-29-1)                              | Home                |
| 1978                | IWU 10, AUG 0 (13-30-1)                              | Away                |
| 1979                | IWU 20, AUG 12 (13-31-1)                             | Home                |
| 1980<br>1981        | IWU 15, AUG 0 (13-32-1)<br>AUG 25, IWU 3 (14-32-1)   | Away<br>Home        |
| 1981                | AUG 34, IWU 6 (15-32-1)                              | Away                |
| 1983                | AUG 21, IWU 16 (16-32-1)                             | Home                |
| 1984                | AUG 35, IWU 21 (17-32-1)                             | Away                |
| 1985                | AUG 30, IWU 7 (18-32-1)                              | Home                |
| 1986                | AUG 44, IWU 7 (19-32-1)                              | Away                |
| 1987                | AUG 53, IWU 0 (20-32-1)                              | Home                |
| 1988<br>1989        | AUG 28, IWU 6 (21-32-1)<br>AUG 10, IWU 7 (22-32-1)   | Away                |
| 1990                | AUG 21, IWU 0 (23-32-1)                              | Home<br>Away        |
| 1991                | AUG 38, IWU 35 (24-32-1)                             | Home                |
| 1992                | IWU 21, AUG 0 (24-33-1)                              | Away                |
| 1993                | AUG 10, IWU 7 (25-33-1)                              | Home                |
| 1994                | AUG 9, IWU 7 (26-33-1)                               | Away                |
| 1995                | IWU 28, AUG 12 (26-34-1)                             | Home                |
| 1996<br>1997        | IWU 24, AUG 7 (26-35-1)<br>IWU 28, AUG 2 (26-36-1)   | Away<br>Home        |
| 1998                | IWU 42, AUG 6 (26-37-1)                              | Away                |
| 1999                | AUG 41, IWU 0 (27-37-1)                              | Home                |
| 2000                | IWU 20, AUG 16 (27-38-1)                             | Home                |
| 2001                | AUG 14, IWU 7 (28-38-1)                              | Away                |
| 2002                | AUG 27, IWU 10 (29-38-1)                             | Home                |
| 2003<br>2004        | AUG 20, IWU 17 (30-38-1)<br>AUG 30, IWU 28 (31-38-1) | Away<br>Away        |
| 2007                | AGG 30, 100 20 (31-30-1)                             | Away                |

| 2005 | AUG 41, IWU 15 (32-38-1) | Home |
|------|--------------------------|------|
| 2006 | AUG 24, IWU 7 (33-38-1)  | Home |
| 2007 | IWU 22, AUG 19 (33-39-1) | Away |
| 2008 | AUG 21, IWU 13 (34-39-1) | Away |

**SERIES NOTES:** Illinois Wesleyan leads this series by a margin of 39-34-1...At one time Illinois Wesleyan led this series by a whopping 32-13-1 margin but 11 straight victories by Augustana trimmed the lead to 32-24-1 heading into the 1992 season...Since 1981 the Vikings have won 21 of the last 29 contests.

### **AUGUSTANA vs. CARTHAGE**

SERIES RECORD: Augustana 59, Carthage 14 with five ties (through 2008 season)

AUG 20, CART 6 (1-0)

AUG 14, CART 7 (2-0)

SCORE (Running Record) SITE

NA

NA

| 1020 | AUG 9, CART 7 (3-0)          | NIA  |
|------|------------------------------|------|
| 1930 | AUG 6, CART 6 #:- (2.0.1)    | NA   |
| 1931 | AUG 6, CART 6 tie (3-0-1)    | NA   |
| 1932 | AUG 13, CART 0 (4-0-1)       | NA   |
| 1933 | AUG 35, CART 0 (5-0-1)       | NA   |
| 1934 | AUG 41, CART 6 (6-0-1)       | NA   |
| 1935 | AUG 27, CART 3 (7-0-1)       | NA   |
| 1936 | AUG 33, CART 0 (8-0-1)       | NA   |
| 1937 | AUG 14, CART 6 (9-0-1)       | NA   |
| 1938 | AUG 7, CART 7 tie (9-0-2)    | NA   |
| 1939 | AUG 18, CART 0 (10-0-2)      | NA   |
| 1940 | AUG 0, CART 0 tie (10-0-3)   | NA   |
| 1941 | AUG 12, CART 12 tie (10-0-4) | NA   |
| 1942 | AUG 14, CART 6 (11-0-4)      | NA   |
| 1946 | AUG 13, CART 0 (12-0-4)      | Home |
| 1947 | AUG 13, CART 0 (13-0-4)      | Away |
| 1948 | CART 6, AUG 0 (13-1-4)       | Away |
| 1949 | AUG 21, CART 13 (14-1-4)     | Home |
| 1950 | AUG 33, CART 6 (15-1-4)      | Away |
| 1951 | AUG 40, CART 14 (16-1-4)     | Home |
| 1952 | CART 33, AUG 13 (16-2-4)     | Away |
| 1953 | AUG 31, CART 7 (17-2-4)      | Home |
| 1954 | AUG 18, CART 15 (18-2-4)     | Home |
| 1955 | CART 7, AUG 6 (18-3-4)       | Home |
| 1956 | CART 34, AUG 19 (18-4-4)     |      |
|      |                              | Away |
| 1957 | AUG 13, CART 0 (19-4-4)      | Home |
| 1958 | AUG 13, CART 6 (20-4-4)      | Away |
| 1959 | AUG 20, CART 7 (21-4-4)      | Home |
| 1960 | AUG 32, CART 18 (22-4-4)     | Away |
| 1961 | CART 33, AUG 13 (22-5-4)     | Home |
| 1962 | CART 35, AUG 27 (22-6-4)     | Home |
| 1963 | AUG 34, CART 7 (23-6-4)      | Away |
| 1964 | AUG 13, CART 6 (24-6-4)      | Home |
| 1965 | CART 21, AUG 14 (24-7-4)     | Away |
| 1966 | AUG 20, CART 0 (25-7-4)      | Home |
| 1967 | CART 47, AUG 35 (25-8-4)     | Away |
| 1968 | AUG 41, CART 36 (26-8-4)     | Home |
| 1969 | CART 32, AUG 6 (26-9-4)      | Away |
| 1970 | CART 35, AUG 0 (26-10-4)     | Home |
| 1971 | CART 40, AUG 14 (26-11-4)    | Away |
| 1972 | AUG 28, CART 26 (27-11-4)    | Home |
| 1973 | CART 32, AUG 8 (27-12-4)     | Away |
| 1974 | AUG 7, CART 7 tie (27-12-5)  | Home |
| 1975 | AUG 42, CART 15 (28-12-5)    | Away |
| 1976 | AUG 43, CART 35 (29-12-5)    | Home |
| 1977 | AUG 24, CART 21 (30-12-5)    | Away |
| 1978 | AUG 30, CART 21 (31-12-5)    | Home |
| 1979 | AUG 19, CART 18 (32-12-5)    | Away |
| 1980 | AUG 17, CART 14 (33-12-5)    | Home |
| 1981 | AUG 35, CART 7 (34-12-5)     | Away |
| 1982 | AUG 20, CART 0 (35-12-5)     | Home |
| 1983 | AUG 28, CART 7 (36-12-5)     | Away |
| 1984 | AUG 56, CART 7 (37-12-5)     | Home |
| 1985 | AUG 38, CART 8 (38-12-5)     | Away |
| 1986 | AUG 49, CART 0 (39-12-5)     | Home |
| 1987 | AUG 40, CART 6 (40-12-5)     | Away |
| 1907 | 700 TU, CAIN U (TU-12-3)     | Awdy |

| 1988 | AUG 35, CART 0 (41-12-5)  | Home |
|------|---------------------------|------|
| 1989 | AUG 48, CART 6 (42-12-5)  | Away |
| 1990 | AUG 48, CART 0 (43-12-5)  | Home |
| 1991 | AUG 31, CART 12 (44-12-5) | Away |
| 1992 | AUG 67, CART 6 (45-12-5)  | Away |
| 1993 | AUG 48, CART 0 (46-12-5)  | Home |
| 1994 | AUG 41, CART 6 (47-12-5)  | Away |
| 1995 | AUG 24, CART 0 (48-12-5)  | Home |
| 1996 | CART 28, AUG 18 (48-13-5) | Away |
| 1997 | AUG 28, CART 21 (49-13-5) | Home |
| 1998 | AUG 45, CART 6 (50-13-5)  | Away |
| 1999 | AUG 31, CART 9 (51-13-5)  | Home |
| 2000 | AUG 23, CART 14 (52-13-5) | Away |
| 2001 | AUG 41, CART 18 (53-13-5) | Home |
| 2002 | AUG 34, CART 28 (54-13-5) | Away |
| 2003 | AUG 56, CART 20 (55-13-5) | Home |
| 2004 | AUG 35, CART 0 (56-13-5)  | Home |
| 2005 | AUG 7, CART 0 (57-13-5)   | Away |
| 2006 | AUG 28, CART 14 (58-13-5) | Home |
| 2007 | CART 33, AUG 28 (58-14-5) | Away |
| 2008 | AUG 40, CART 16 (59-14-5) | Away |
|      |                           |      |

**SERIES NOTES:** Augustana holds a commanding lead in this series with 59 wins, 14 losses and five ties...Augustana has won 32 of the last 34 meetings between the two schools in the CCIW with ties to the Evangelical Lutheran Church of America...The two teams played to a 7-7 tie in 1974 and from 1974 through 1995 Augustana won 21 straight games...Carthage has not won a game in Rock Island since 1970 as the Vikings have stretched that streak to 18 straight...The series started in 1928 and in the first 17 games the Vikings won 13 times with four contests ending in ties...Carthage picked up its first win in 1948 by a count of 6-0.

## AUGUSTANA vs. NORTH CENTRAL

SERIES RECORD: Augustana 57, North Central 21 with one tie (through the 2008 season)

| YEAR              | SCORE (Running Record)    | SITE    |
|-------------------|---------------------------|---------|
| 1923              | NC 20, AUG 6 (0-1)        | NA      |
| 1924              | NC 12, AUG 6 (0-2)        | NA      |
| 1926              | AUG 20, NC 0 (1-2)        | NA      |
| 1927              | AUG 12, NC 0 (2-2)        | NA      |
| 1928              | AUG 20, NC 0 (3-2)        | NA      |
| 1929              | AUG wins by forfeit (4-2) | NA      |
| 1930              | NC 32, AUG 0 (4-3)        | NA      |
| 1931              | AUG 2, NC 0 (5-3)         | NA      |
| 1932              | AUG 7, NC 6 (6-3)         | NA      |
| 1933              | AUG 6, NC 6 - tie (6-3-1) | NA      |
| 1934              | AUG 14, NC 13 (7-3-1)     | NA      |
| 1935              | AUG 12, NC 0 (8-3-1)      | NA      |
| 1936              | NC 7, AUG 0 (8-4-1)       | NA      |
| 1937              | AUG 12, NC 6 (9-4-1)      | NA      |
| 1938              | NC 7, AUG 6 (9-5-1)       | NA      |
| 1939              | AUG 24, NC 7 (10-5-1)     | NA      |
| 1940              | AUG 20, NC 12 (11-5-1)    | NA      |
| 1941              | NC 9, AUG 6 (11-6-1)      | NA      |
| 1942              | AUG 13, NC 7 (12-6-1)     | NA      |
| 1946              | NC 18, AUG 0 (12-7-1)     | Away    |
| 19 <del>4</del> 8 | AUG 14, NC 7 (13-7-1)     | Away    |
| 19 <del>4</del> 9 | AUG 21, NC 7 (14-7-1)     | Home    |
| 1952              | AUG 26, NC 18 (15-7-1)    | Away    |
| 1953              | AUG 26, NC 20 (16-7-1)    | Home    |
| 1954              | AUG 14, NC 13 (17-7-1)    | Home    |
| 1955              | AUG 14, NC 7 (18-7-1)     | Home    |
| 1956              | NC 14, AUG 7 (18-8-1)     | Away    |
| 1957              | NC 26, AUG 0 (18-9-1)     | Home    |
| 1958              | NC 26, AUG 19 (18-10-1)   | Away    |
| 1959              | AUG 23, NC 7 (19-10-1)    | Home    |
| 1960              | AUG 13, NC 7 (20-10-1)    | Away    |
| 1961              | NC 23, AUG 16 (20-11-1)   | Home    |
|                   | 59 - 200                  | 9 SEASO |

### YEAR BY YEAR SERIES RECORD WITH 2009 OPPONENTS

| 1962  | NC 14, AUG 7 (20-12-1)       | Away      | 1955 | MIL 27, AUG 12 (4-11)                   | Home |
|---|------------------------------|-----------|------|---|------|
| 1963  | AUG 16, NC 13 (21-12-1)      | Home      | 1956 | MIL 30, AUG 26 (4-12)                   | Away |
| 1964  | AUG 6, NC 0 (22-12-1)        | Away      | 1957 | MIL 14, AUG 6 (4-13)                    | Home |
| 1965  | AUG 33, NC 20 (23-12-1)      | Home      | 1958 | MIL 20, AUG 6 (4-14)                    | Away |
| 1966  | AUG 10, NC 7 (24-12-1)       | Away      | 1959 | AUG 14, MIL 12 (5-14)                   | Home |
| 1967  | AUG 35, NC 20 (25-12-1)      | Home      | 1960 | MIL 38, AUG 14 (5-15)                   | Away |
| 1968  | AUG 47, NC 14 (26-12-1)      | Away      | 1961 | MIL 39, AUG 7 (5-16)                    | Home |
| 1969  | AUG 37, NC 13 (27-12-1)      | Home      | 1962 | AUG 14, MIL 13 (6-16)                   | Away |
| 1970  | AUG 35, NC 0 (28-12-1)       | Home      | 1963 | AUG 19, MIL 14 (7-16)                   | Home |
| 1971  | AUG 35, NC 12 (29-12-1)      | Away      | 1964 | AUG 17, MIL 14 (8-16)                   | Away |
| 1972  | AUG 37, NC 7 (30-12-1)       | Home      | 1965 | AUG 7, MIL 7 - tie (8-16-1)             | Home |
| 1973  | NC 30, AUG 22 (30-13-1)      | Away      | 1966 | AUG 13, MIL 7 (9-16-1)                  | Away |
| 1974  | AUG 42, NC 0 (31-13-1)       | Home      | 1967 | AUG 20, MIL 14 (10-16-1)                | Home |
| 1975  | NC 16, AUG 8 (31-14-1)       | Away      | 1968 | AUG 26, MIL 6 (11-16-1)                 | Away |
| 1976  | AUG 39, NC 35 (32-14-1)      | Home      | 1969 | AUG 17, MIL 0 (12-16-1)                 | Home |
| 1977  |                              | _         | 1970 |   | _    |
| 1978  | NC 13, AUG 3 (32-15-1)       | Away      | 1971 | MIL 20, AUG 10 (12-17-1)                | Away |
|   | NC 30, AUG 7 (32-16-1)       | Home      |      | AUG 20, MIL 0 (13-17-1)                 | Home |
| 1979  | AUG 10, NC 7 (33-16-1)       | Away      | 1972 | MIL 24, AUG 7 (13-18-1)                 | Away |
| 1980  | NC 24, AUG 16 (33-17-1)      | Home      | 1973 | AUG 56, MIL 41 (14-18-1)                | Home |
| 1981  | AUG 27, NC 7 (34-17-1)       | Away      | 1974 | MIL 35, AUG 28 (14-19-1)                | Away |
| 1982  | AUG 33, NC 6 (35-17-1)       | Home      | 1975 | AUG 21, MIL 20 (15-19-1)                | Home |
| 1983  | AUG 26, NC 6 (36-17-1)       | Away      | 1976 | MIL 19, AUG 7 (15-20-1)                 | Away |
| 1984  | AUG 28, NC 0 (37-17-1)       | Home      | 1977 | MIL 17, AUG 14 (15-21-1)                | Home |
| 1985  | AUG 28, NC 0 (38-17-1)       | Away      | 1978 | MIL 38, AUG 7 (15-22-1)                 | Away |
| 1986  | AUG 56, NC 0 (39-17-1)       | Home      | 1979 | MIL 16, AUG 7 (15-23-1)                 | Home |
| 1987  | AUG 28, NC 7 (40-17-1)       | Away      | 1980 | MIL 12, AUG 8 (15-24-1)                 | Away |
| 1988  | AUG 41, NC 6 (41-17-1)       | Home      | 1981 | AUG 31, MIL 0 (16-24-1)                 | Home |
| 1989  | AUG 17, NC 6 (42-17-1)       | Away      | 1982 | AUG 49, MIL 0 (17-24-1)                 | Away |
| 1990  | AUG 37, NC 12 (43-17-1)      | Home      | 1983 | AUG 35, MIL 14 (18-24-1)                | Home |
| 1991  | AUG 41, NC 0 (44-17-1)       | Away      | 1984 | AUG 19, MIL 16 (19-24-1)                | Away |
| 1992  | AUG 21, NC 0 (45-17-1)       | Away      | 1985 | AUG 9, MIL 3 (20-24-1)                  | Home |
| 1993  | AUG 59, NC 14 (46-17-1)      | Home      | 1986 | AUG 12, MIL 2 (21-24-1)                 | Away |
| 1994  | AUG 48, NC 0 (47-17-1)       | Away      | 1987 | AUG 48, MIL 14 (22-24-1)                | Home |
| 1995  | AUG 47, NC 7 (48-17-1)       | Home      | 1988 | AUG 14, MIL 12 (23-24-1)                | Away |
| 1996  | AUG 39, NC 13 (49-17-1)      | Away      | 1989 | MIL 33, AUG 8 (23-25-1)                 | Home |
| 1997  | AUG 42, NC 14 (50-17-1)      | Home      | 1989 | *MIL 21, AUG 12 (23-26-1)               | Away |
| 1998  | AUG 34, NC 14 (51-17-1)      | Away      |      | * - NCAA Division III Playoffs          | •    |
| 1999  | AUG 40, NC 14 (52-17-1)      | Home      | 1990 | AUG 17, MIL 12 (24-26-1)                | Away |
| 2000  | AUG 31, NC 8 (53-17-1)       | Home      | 1991 | AUG 26, MIL 0 (25-26-1)                 | Home |
| 2001  | AUG 23, NC 7 (54-17-1)       | Away      | 1992 | AUG 13, MIL 3 (26-26-1)                 | Away |
| 2002  | AUG 65, NC 0 (55-17-1)       | Away      | 1993 | AUG 54, MIL 30 (27-26-1)                | Home |
| 2003  | AUG 27, NC 7 (56-17-1)       | Home      | 1994 | MIL 21, AUG 12 (27-27-1)                | Away |
| 2004  | NC 31, AUG 10 (56-18-1)      | Away      | 1995 | AUG 36, MIL 0 (28-27-1)                 | Home |
| 2005  | AUG 20, NC 17 (57-18-1)      | Home      | 1996 | AUG 27, MIL 0 (29-27-1)                 | Away |
| 2006  | NC 27, AUG 0 (57-19-1)       | Away      | 1997 | AUG 18, MIL 0 (30-27-1)                 | Home |
| 2007  | NC 31, AUG 15 (57-20-1)      | Home      | 1998 | MIL 27, AUG 21 (30-28-1)                | Away |
| 2008  | NC 41, AUG 28 (57-21-1)      | Away      | 1999 | MIL 20, AUG 7 (30-29-1)                 | Home |
| 2000  | NC 41, A00 20 (37-21-1)      | Away      | 2000 | * |      |
| CEDIEC :  | NOTES: Augustana has demilie | atad this | 2000 | MIL 42, AUG 21 (30-30-1)                | Away |
| <b>SERIES NOTES:</b> Augustana has dominated this |                              |           |      | AUG 21, MIL 17 (31-30-1)                | Home |
| series throughout its history, leading 57-21-1    |                              |           | 2002 | AUG 41, MIL 14 (32-30-1)                | Home |
| North Central's last win before a 31-10 victory   |                              |           | 2003 | AUG 24, MIL 22 (33-30-1)                | Away |
| in 2004 came in 1980 by a score of 24-16          |                              |           | 2004 | AUG 24, MIL 17 (34-30-1)                | Home |

2005

2006

2007

2008

in 2004 came in 1980 by a score of 24-16... The Cardinals have won the last three games however.

### **AUGUSTANA vs. MILLIKIN**

SERIES RECORD: Augustana 38, Millikin 30 with one tie (through 2008 season)

| <b>YEAR</b> 1920 | SCORE (Running Record)<br>MIL 7, AUG 0 (0-1) | <b>SITE</b><br>Away |
|------------------|--|---------------------|
| 1921             | MIL 28, AUG 0 (0-2)                          | Home                |
| 1922             | MIL 18, AUG 0 (0-3)                          | Away                |
| 1923             | AUG 3, MIL 2 (1-3)                           | Home                |
| 1924             | MIL 20, AUG 0 (1-4)                          | Away                |
| 1925             | MIL 20, AUG 7 (1-5)                          | Home                |
| 1926             | MIL 34, AUG 0 (1-6)                          | Away                |
| 1936             | AUG 7, MIL 0 (2-6)                           | NA                  |
| 1937             | AUG 7, MIL 0 (3-6)                           | NA                  |
| 1948             | MIL 7, AUG 0 (3-7)                           | Away                |
| 1950             | MIL 20, AUG 0 (3-8)                          | Home                |
| 1951             | MIL 12, AUG 7 (3-9)                          | Away                |
| 1953             | AUG 32, MIL 14 (4-9)                         | Home                |
| 1954             | MIL 31, AUG 6 (4-10)                         | Away                |

SERIES NOTES: Augustana now leads the series 38-30-1 thanks to eight straight wins over the Big Blue...At one time the Big Blue led 24-15-1 following a 12-8 Millikin victory in 1980... Since then the two teams have met 29 times and Augustana has won 23 of those games... These two conference powerhouses have won or shared 30 league titles between them...This series began in 1920 with a 7-0 win by the Big Blue...Millikin won the first three meetings and six of the first seven...The Big Blue did turn the impressive trick of beating the Vikings twice in one season in 1989 - winning 33-8 in the regular season and 21-12 in the first round of the NCAA Division III playoffs.

AUG 23, MIL 0 (35-30-1)

AUG 34, MIL 23 (36-30-1)

AUG 44, MIL 7 (37-30-1)

AUG 34, MIL 13 (38-30-1)

Away

Away

Home

Home

## **AUGUSTANA vs. NORTH PARK**

SERIES RECORD: Augustana 46, North Park 2 (through 2008 season)

| YEAR | SCORE (Running Record) | SITE |
|------|------------------------|------|
| 1962 | AUG 22, NP 6 (1-0)     | Home |
| 1963 | AUG 26, NP 0 (2-0)     | Away |
| 1964 | AUG 45, NP 0 (3-0)     | Home |
| 1965 | AUG 20, NP 14 (4-0)    | Home |
| 1966 | AUG 19, NP 0 (5-0)     | Away |
| 1967 | AUG 13, NP 10 (6-0)    | Home |
| 1968 | NP 48, AUG 42 (6-1)    | Away |
| 1969 | AUG 20, NP 2 (7-1)     | Away |
| 1970 | AUG 38, NP 6 (8-1)     | Home |
| 1971 | NP 23, AUG 12 (8-2)    | Away |
| 1972 | AUG 21, NP 12 (9-2)    | Home |
| 1973 | AUG 21, NP 14 (10-2)   | Away |
| 1974 | AUG 38, NP 12 (11-2)   | Home |
| 1975 | AUG 20, NP 12 (12-2)   | Away |
| 1976 | AUG 27, NP 7 (13-2)    | Home |
| 1977 | AUG 24, NP 0 (14-2)    | Away |
| 1978 | AUG 34, NP 14 (15-2)   | Home |
| 1979 | AUG 19, NP 12 (16-2)   | Away |
| 1980 | AUG 23, NP 10 (17-2)   | Home |
| 1981 | AUG 38, NP 6 (18-2)    | Away |
| 1982 | AUG 35, NP 6 (19-2)    | Home |
| 1983 | AUG 35, NP 16 (20-2)   | Away |
| 1984 | AUG 47, NP 6 (21-2)    | Home |
| 1985 | AUG 21, NP 7 (22-2)    | Away |
| 1986 | AUG 55, NP 7 (23-2)    | Home |
| 1987 | AUG 69, NP 0 (24-2)    | Away |
| 1988 | AUG 27, NP 0 (25-2)    | Home |
| 1989 | AUG 48, NP 7 (26-2)    | Away |
| 1990 | AUG 43, NP 0 (27-2)    | Home |
| 1991 | AUG 41, NP 0 (28-2)    | Away |
| 1992 | AUG 35, NP 10 (29-2)   | Home |
| 1993 | AUG 21, NP 17 (30-2)   | Away |
| 1994 | AUG 48, NP 6 (31-2)    | Home |
| 1995 | AUG 53, NP 14 (32-2)   | Away |
| 1996 | AUG 52, NP 0 (33-2)    | Home |
| 1997 | AUG 28, NP 3 (34-2)    | Away |
| 1998 | AUG 41, NP 0 (35-2)    | Home |
| 1999 | AUG 30, NP 13 (36-2)   | Away |
| 2000 | AUG 36, NP 14 (37-2)   | Home |
| 2001 | AUG 23, NP 0 (38-2)    | Home |
| 2002 | AUG 58, NP 8 (39-2)    | Away |
| 2003 | AUG 48, NP 17 (40-2)   | Home |
| 2004 | AUG 35, NP 0 (41-2)    | Away |
| 2005 | AUG 50, NP 6 (42-2)    | Home |
| 2006 | AUG 31, NP 0 (43-2)    | Home |
| 2007 | AUG 35, NP 0 (44-2)    | Away |
| 2008 | AUG 52, NP 0 (45-2)    | Home |
|      |                        |      |

SERIES NOTES: Augustana has dominated this series between the two teams in the CCIW who share the Vikings nickname...Augustana leads 45-2 and has never lost a game to North Park in Rock Island with that streak now at 25... Augustana has won 37 straight overall in this series since a 23-12 North Park victory in 1971... In the last 25 games North Park has managed a total of just 135 points.

## THE VIKINGS RECORD IN THE FRIENDLY CONFINES OF ERICSON FIELD

Located in the far northeast corner of the Augustana College campus, Ericson Field is the football and track home of the Vikings. The stadium is named after Senator Charles J.A. Ericson who died in Boone, Iowa in 1910.

Charles Ericson was born in the Province of Calmer, Sweden, and moved to America (and Moline) when he was 12. Although he went to school in Moline, Charles hunted and fished in the area where the stadium that bears his name now stands. After moving from the Quad Cities when he was 19, he moved to Mineral Ridge, Iowa where he opened a general store and eventually helped organize the First National Bank of Boone in 1872.

He became interested in politics and in 1895 was elected as a state senator in Iowa. When he died in 1910, Ericson left Augustana College with 260 acres of farmland in Iowa that was also rich in coal. Then he added \$13,000.00 to help the school buy land for an athletic field.

He placed three conditions on his gift. The land was priced at \$26,000.00 and Mr. Ericson stipulated that Augustana College should raise the other \$13,000.00; that the tract of land at Fifth Avenue and 38th Street be purchased since he played there as a boy and that the field be named Ericson Athletic Field.

The school still uses the site as the home of its athletic teams. The stadium has seating for 3,500 spectators and there are locker room facilities under the south grandstand. During the summer of 1992, a new bright blue nine-lane track was installed from money raised mostly by donations from the Augustana College track alumni.

In the summer of 2002 a new synthetic turf was installed on the playing field and lights were added. The Ericson Stadium lockerrooms underwent an extensive renovation in the summer of 2003.

Obviously, the football Vikings enjoy playing at home as a 253-85-6 overall record down through the years indicates. That mark does include nine NCAA playoff games that were played at Rock Island Public Schools Stadium during the 1980's.

| YEAR         | W                               | L  | Ţ | .PCT          |
|--------------|---------------------------------|--|---|---------------|
|              |                                 | home re  |   |               |
| 1917         | 2                               | 0  | 0 | 1.000         |
| 1918         | 1                               | 1  | 0 | .500          |
| 1919         | 1                               | 0  | 1 | .750          |
| 1920         | 2                               | 0  | 0 | 1.000         |
| 1921         | 2                               | 1  | Ŏ | .667          |
| 1922         | 1                               | 4  | Ŏ | .200          |
| 1923         | 3                               | 1  | 0 | .750          |
| 1924         | 2                               |  | Õ | .500          |
| 1925         | 2                               | 2<br>2   | 0 | .500          |
| 1926         | 2                               | 1  | 0 | .667          |
| 1927         | 2<br>1<br>3<br>2<br>2<br>2      | 3  | 0 | .250          |
| 1928-33      | -                               | No home  | - | available     |
| 1934         | 5                               | 0  | 0 | 1.000         |
| 1935-42      | 5                               | No home  |   |               |
| 1943-44      |                                 | No footba  |   | u.u.u.b.c     |
| 1945         |                                 | No home  |   | available     |
| 1946         | 2                               | 2  | 0 | .500          |
| 1947         | 2<br>3<br>4<br>1<br>2<br>2      | 0  | 1 | .875          |
| 1948         | 3                               | 1  | 0 | .750          |
| 1949         | 4                               | 0  | 0 | 1.000         |
| 1950         | 1                               |  | 0 | .250          |
| 1951         | 5                               | 2  | Ŏ | .500          |
| 1952         | 2                               | 2  | Ŏ | .500          |
| 1953         | 4                               | Ō  | Ö | 1.000         |
| 1954         | 2                               | 2  | ő | .500          |
| 1955         | 1                               | 3  | Ö | .250          |
| 1956         | 1                               | 3  | 0 | .250          |
| 1957         | 3                               | 3  | 0 | .500          |
| 1958         | 1                               | 2  | 0 | .250          |
|              | 4                               | 0  | 0 |               |
| 1959<br>1960 | 1                               | 0  | 2 | 1.000<br>.400 |
|              |                                 | 2  |   |               |
| 1961         | 1                               | 3  | 0 | .250          |
| 1962         | 3                               | 3<br>2<br>0<br>2<br>3<br>3<br>3<br>0<br>2<br>3<br>2<br>0 | 0 | .600          |
| 1963         | 4                               |  | 0 | 1.000         |
| 1964         | 4                               | 1  | 0 | .800          |
| 1965         | 3                               | 0  | 1 | .875          |
| 1966         | 2                               | 2  | 0 | .500          |
| 1967         | 4                               | 1  | 0 | .800          |
| 1968         | 3                               | 1  | 0 | .750          |
| 1969         | 5                               | 0  | 0 | 1.000         |
| 1970         | 3                               | 1  | 0 | .750          |
| 1971         | 3<br>2<br>4<br>3<br>5<br>3<br>5 | 2  | 0 | .600          |
| 1972         | 5                               | 0  | 0 | 1.000         |

| 1973<br>1974<br>1975<br>1976*<br>1977<br>1978<br>1980<br>1981<br>1982*<br>1983**<br>1984*<br>1985***<br>1987*<br>1989<br>1990<br>1991<br>1992<br>1993<br>1994<br>1995<br>1996<br>1997<br>1998<br>1999*<br>2000<br>2001*<br>2002<br>2003<br>2004<br>2005*<br>2006* | 4 4 4 5 2 3 1 4 5 5 7 5 8 6 5 6 3 5 4 3 4 5 3 2 4 4 5 3 6 4 4 3 6 4 | 0<br>0<br>0<br>1<br>1<br>2<br>2<br>3<br>1<br>0<br>0<br>0<br>0<br>0<br>0<br>0<br>0<br>0<br>0<br>1<br>1<br>1<br>0<br>0<br>0<br>1<br>1<br>1<br>0<br>0<br>0<br>0<br>0<br>0<br>0<br>0<br>0<br>0<br>0<br>0<br>0<br>0<br>0<br>0<br>0<br>0<br>0<br>0 | 0<br>1<br>0<br>0<br>0<br>0<br>0<br>0<br>0<br>0<br>0<br>0<br>0<br>0<br>0<br>0<br>0<br>0<br>0<br>0 | 1.000<br>.900<br>1.000<br>.833<br>.500<br>.600<br>1.000<br>1.000<br>1.000<br>1.000<br>1.000<br>1.000<br>.750<br>.800<br>1.000<br>.750<br>.667<br>.667<br>1.000<br>1.000<br>.750<br>.833<br>.600<br>1.000 |  |  |
|---|---|--|--|--|--|--|
|   | 6   |  |  | .857   |  |  |
| 2006  | 4   | 1  | 0  | .800   |  |  |
| 2007  | 4   | 1  | 0  | .800   |  |  |
| 2008  | 4   | 1  | 0  | .800   |  |  |
| TOTALS  | 253   | 80   | 6  | .755   |  |  |
| * - Denotes NCAA playoff game   |   |  |  |  |  |  |





## **ALL TIME SERIES RECORDS**

| ALI   | LT                   | ΙM         | E S            | SERIES  | RECORDS   | Lake Forest<br>OPPONENT  | 10<br>W               | L                      | 2<br>T           | 1931 - 7-7 tie<br>FIRST  | 1989 - Aug 34-0<br>LAST  |
|---|----------------------|------------|----------------|---|---|--|-----------------------|------------------------|------------------|--|--|
| OPPONENT<br>Adrian  | W<br>4               |            | T<br>0         | FIRST<br>1983 - Aug 22-21                                       | LAST<br>1995 - Aug 35-14  | Lakeland<br>Only meeting between                               | 1<br>these tv         |                        | 0<br>was in :    | 2005 - Aug 49-22<br>2005 NCAA Division III p                           | playoffs.  |
| First two meetings cam<br>Albion                                    | ne in NCA            |            | n III Pla<br>0 | yoffs<br>1985 - Aug 26-10                                       | 1994 - Alb 28-21  | Lombard  | 2                     | 1                      | 0                | 1901 - Lom 35-0  | 1920 - Aug 20-3  |
|   |                      |            |                |   | h winner going on to win national champion-   | Loras  | 0                     | 2                      | 0                | 1992 - Lor 10-7 1993 -   |  |
| A.C. of PE  | 0                    | 0          | 1              | 1919 - 0-0 tie  |   | Luther<br>In 1979, Vikings rallied                             | 8<br>from 14          |                        | 0<br>for 28-     | 1949 - Lut 14-7 1979 -<br>14 victory in Bob Reade's                    | Aug 28-14<br>s first game as Augustana head coach  |
| Armour Tech   | 0                    | 1          | 0              | 1902 - Arm 11-5   |   | MacMurray  | 4                     | 0                      | 0                | 1986 - Aug 42-6  | 2007 - Aug 65-0  |
| Augustana (S.D.)  | 0                    | 2          | 0              | 1966 - Aug (S.D.) 26-0  | 1967 - Aug (S.D.) 24-23   | Manchester   | 2                     | 0                      | 0                | 1961 - Aug 14-6  | 1962 - Aug 14-7  |
| Baldwin Wallace<br>Victory was first ever N<br>time                 | 1<br>NCAA play       |            |                | 1982 - Aug 28-22<br>ikings and it came over                     | 2007 - BW 24-8<br>team ranked number one in the nation at the   | Millikin<br>In 1981 ABC Sports tel                             | 38<br>evised A        |                        | 1<br>'s 31-0     | 1920 - Mil 7-0<br>victory over Big Blue as <sub>l</sub>                | 2008 - Aug 34-13<br>part of its NCAA "Game of the Week" package  |
| Benedictine   | 5                    | 0          | 0              | 1981 - AUG 49-21  | 1997 - Aug 51-0   | Minnesota-Morris   | 2                     | 0                      | 0                | 1990 - Aug 21-6  | 1991 - Aug 41-8  |
| Bethany   | 1                    | 0          | 0              | 1937 - Aug 13-0   |   | Monmouth<br>1904 game ended in a                               | 16<br>6-6 tie a       |                        | 6<br>ast footl   | 1893 - Mon 14-12<br>ball game for Augustana                            | 1953 - Mon 14-0<br>until sport was reinstated in 1917  |
| Bradley<br>In three victories, Augi                                 | 3<br>ie outsco       |            | 0<br>ey 80-0;  | 1902 - Aug 27-0<br>in 11 losses the Viking                      | 1939 - Bra 14-0<br>s were outscored 266-6   | Mount Morris   | 2                     |                        | 0                | 1924 - MM 35-0   | 1926 - Aug 13-0  |
| Carroll (WI)<br>Former CCIW member                                  | 21<br>who end        |            |                | 1948 - Aug 12-7<br>'0 game regular season                       | 1991 - Aug 17-0<br>unbeaten streak in 1988 by score of 24-21  |  | es of sno             | Raiders ca<br>w was cl | eared fr         | om Rock Island Public So   | 2005 - MU 44-7<br>CAA Division III playoffs1985 game was<br>chools StadiumVikings lost in 1999 despite |
|   |                      | 6 was firs | t for Car      |   | 2008 - Aug 40-16<br>te 1973, breaking a 22 game Augustana win<br>on undefeated 9-0 season for legendary coach | Navy Pier  | 1                     |                        | 0                | 1951 - Aug 26-0  | 2000 1100 44 20  |
| H.V. "Shorty" Almquist  |                      | 0          | 0              | 200E Aug E2 26  |   | North Central<br>Field goal on final play                      | 57<br>of the g        |                        | 1<br>Vikings     | 1923 - Aug 20-6<br>2005 CCIW title                                     | 2008 - NCC 41-28   |
| Catholic Central (IA) Three of the eight gam                        | 1<br>4<br>nes in thi | 4          | 0              | 2005 - Aug 52-26<br>1930 - Cen 13-2<br>red in the NCAA Division | 2005 - Cen 25-24<br>n III Playoffs including 1984 Viking victory that   | North Park<br>Augustana's winning st                           | 45<br>reak is 3       |                        | 0<br>t since :   | 1962 - Aug 22-6<br>1971 & North Park has n                             | 2008 - Aug 52-0<br>ever won in Rock Island   |
| was for second straight   |                      | l title    |                |   | · · / - · · · · · · · · · · ·   | Ohio Wesleyan  | 0                     |                        | 0                | 1967 - OWU 35-14   | 1000 1 55 7  |
| Coe   | 2                    | 3          | 0              | 1903 - Coe 6-0  | 2008 - Aug 21-6   | Olivet Nazarene Palmer Chiropractic                            | 3                     |                        | 0                | 1963 - Aug 51-21<br>1922 - Pal 6-0                                     | 1983 - Aug 56-7  |
| Concordia (IL)  | 3                    | 0          | 0              | 1963 - Aug 41-6   | 1965 - Aug 17-7   | Parsons  | 2                     |                        | 0                | 1918 - Aug 19-0  | 1922 - Par 27-0  |
| Concordia (MN)<br>All-American defensive<br>fourth straight NCAA ti |                      |            |                | 1986 - Aug 41-7<br>back opening kickoff f                       | or touchdown in semi-final romp en route to   | Salisbury State<br>Lone meeting was in 1                       | 1                     | 0                      | 0                | 1986 - Aug 31-3  | a NCAA record fourth straight national champi-   |
| Cornell   | 3                    | 4          | 1              | 1904 - Aug 25-6   | 1953 - Cor 28-21  | onship<br>St. Ambrose  | 9                     | 11                     | 0                | 1893 - AUG 18-0  | 1980 - Aug 25-0  |
|   |                      | snapped a  | an NCAA        |   | 1990 - Day 24-14<br>aten streakAll four games between these<br>in Flyers Welcome Stadium14-13 Augustana       |  |                       | only mee               |                  | ween two Quad City sch   |  |
| victory in 1984 helped  |                      |            |                |   |   | St. John's   | 0                     |                        | 0                | 1976 - SJU 46-7  |  |
| Defiance<br>Vikings beat Defiance 5                                 | 1<br>54-14 in        | -          | 0<br>AA Playo  | 2001 - Aug 54-14<br>ffs for Jim Barnes first p                  | post season victory   | St. Lawrence   | a Augusta<br>1        |                        | ever N           | CAA playoff appearance<br>1982 - Aug 14-0                              |  |
| Detroit Tech  Drake   | 1                    |            | 0              | 1939 - Aug 12-6<br>1992 - Dra 39-19                             | 1993 - Dra 54-48  | Doug McCoy's NCAA pl<br>sent Vikings into 1982                 | ayoff red<br>Stagg Bo | ord 92 ya<br>owl       | ard inter        | ception return for touch   | down in game's final minute sealed victory that  |
|   |                      |            |                |   | oints in single game between two teams  | St. Norbert<br>Vikings scored in final                         | 1<br>minute to        |                        | 0<br>victory     | 1999 - Aug 39-32<br>in first round of 1999 NO                          | CAA Division III playoffs  |
| Dubuque   | 2                    | 0          | 0              | 1931 - Aug 38-0   | 1935 - Aug 21-0   | St. Viator   | 1                     | 0                      | 1                | 1919 - tie 7-7   | 1920 - Aug 6-0   |
| Elmhurst<br>Last Augustana loss wa                                  | 50<br>as in 197      |            |                | 1947 - Aug 21-6<br>1986 game was histor                         | 2008 - Aug 42-6<br>ic 0-0 tie that ended 37 game winning streak   |  |                       | oehind ef              |                  | 1983 - Aug 21-17<br>resulted in first nationa<br>Second meeting was in | 1984 - Aug 23-16<br>I championship when Norm Singbush grabbed<br>1984 semifinals                       |
|   | 3<br>m Barnes        | -          |                | 1922 - Eur 36-0<br>ead coach came in 2000                       | 2001 - Aug 50-7<br>game by score  | Upper Iowa   | 2                     | 0                      | 0                | 1953 - Aug 20-7  | 2004 - Aug 29-28   |
| of 40-6   |                      |            |                |   |   | Valparaiso   | 1                     | 4                      | 0                | 1942 - Aug 13-0  | 1971 - VU 14-13  |
| Fulton<br>Greenville  | 1                    | -          | 0              | 1903 - Aug 37-0<br>2008 - Aug 30-0                              |   | Wabash   | 0                     | 1                      | 1                | 1921 - Wab 7-0   | 1966 - Tie 0-0   |
| Hansen M.A.   | 1                    |            | -              | 1904 - Aug 45-0   |   | Wartburg<br>Knights won 33-30 in 1                             | 4<br>1997 in fi       |                        | 0<br>egular s    | 1931 - Aug 42-0<br>season overtime game fo                             | 1997 - War 33-30 (OT)<br>or Augustana  |
| Hedding<br>Vikings set school reco                                  | 1<br>ord for po      | 0          | 0              | 1920 - Aug 72-0   |   | West Georgia<br>Shutout loss was in 19                         | 0<br>82 Amos          |                        | 0<br>Stagg Bo    | 1982 - WG 14-0<br>wl   |  |
| Hiram<br>Lone meeting was first                                     | 1<br>round N         |            | 0              | 1987 - Aug 53-0   |   | Western Illinois   | 15                    | 5                      | 0                | 1917 - Aug 58-0  | 1941 - WIU 20-13   |
| Hope<br>1986 meeting was first                                      | 5                    | 0          | 0              | 1966 - Aug 6-0  | 1999 - Aug 34-33 (OT)<br>title  |  |                       | 005 to sn              |                  | 1924 - Aug 3-0<br>game losing streak in thi                            |  |
| Illinois College  | 8                    | 0          | 0              | 1922 - Aug 7-6  | 1952 - Aug 32   | William Penn   | 3                     |                        | 0                | 1933 - Aug 19-6  | 1961 - Aug 14-7  |
| Illinois Wesleyan   | 34                   | 39         | 1              | 1917 - IWU 12-3   | 7 points in eight games<br>2008 - Aug 21-13   | Wisconsin-LaCrosse<br>Vikings beat Indians fo<br>Wisc-Lutheran | 1<br>or right to<br>2 | advance                | 0<br>to 198<br>0 | 1983 - Aug 21-15<br>3 Stagg Bowl<br>2000 - Aug 64-3                    | 2001 - Aug 69-19   |
| Titans are only team in<br>Ithaca                                   | the CCI              |            | inning s       | eries record over Augus<br>1985 - Aug 20-7                      | itana   | Wis-Platteville  | 8                     |                        | 0                | 1994 - Aug 34-24   | 2001 - Aug 69-19<br>2008 - Wis 13-9  |
|   |                      |            |                |   | ICAA Division III national championship   | Wis-Stevens Point  | 0                     |                        | 0                | 2002 - SP 20-172003 -  |  |
| Iowa<br>Hawkeyes are only Big                                       | 1<br>10 oppo         |            |                | 1893 - Aug 6-0<br>ngs   | 1904 - Iowa 33-2  | Wittenberg   | 1                     | 0                      | 0                | 1988 - Aug 28-14   |  |
| Iowa Wesleyan<br>A 6-0 victory in 1934 w                            | 7<br>vas first g     |            |                | 1917 - Aug 35-6<br>a's first ever undefeate                     | 1945 - Aug 19-6<br>d season under the direction of Shorty Almquist  |  |                       |                        |                  |  |  |
| Kalamazoo   | 1                    | 1          | 0              | 1960 - Aug 21-7   | 1962 - Kal 21-7   |  |                       |                        |                  |  |  |
| Knox<br>Former longtime rivals                                      | 7<br>have not        |            |                | 1904 - Knox 13-0  | 1949 - Aug 20-13  |  |                       |                        |                  |  |  |
|   |                      |            |                |   |   |  |                       |                        |                  |  |  |

## COLLEGE FOOTBALL'S CONSECUTIVE WINNING SEASONS LIST

### **CCIW FOOTBALL SINCE 1980**

RECORD IN CCIW GAMES ONLY

|                  |       |           | TEAM RECORD (PCT)   |   |
|------------------|-------|-----------|---|---|
| ALL TIME LICT    |       |           | AUGUSTANA 184-34-1 (.842)   |   |
| ALL-TIME LIST    |       |           | Wheaton 143-76-1 (.652)   |   |
| SCHOOL           | YEARS | SPAN      | Millikin 132-84-1 (.611)  |   |
| Linfield         | 53    | 1956-2008 | Illinois Wesleyan 129-88-1 (.594)                                     |   |
| Harvard          | 42    | 1881-1923 | North Central 104-111-3 (.484)  |   |
|                  |       | 1889-1932 | *Carroll 40-56-0 (.417)   |   |
| Notre Dame       | 42    |           | Carthage 87-133-1 (.392)  |   |
| Central, Iowa    | 42    | 1961-2002 | Elmhurst 82-134-2 (.381)  |   |
| Princeton        | 41    | 1876-1916 | North Park 21-195-2 (.101)  |   |
| Nebraska         | 40    | 1962-2001 | * Carroll left the CCIW after the 1991-92 school year                 | r |
| Yale             | 39    | 1876-1914 | PLACE FINISHES SINCE 1980   |   |
| Alabama          | 39    | 1911-1950 | <u>YEAR AUG CT ELM IWU MIL NC NP WHE CL</u><br>1980 3 3 1 1 3 3 7 8 8 |   |
| Baldwin-Wallace  | 38    | 1967-2004 | 1980 3 3 1 1 3 3 7 8 8<br>1981 1 3 2 4 4 4 8 9 4                      |   |
| California-Davis | 37    | 1970-2006 | 1982 1 5 4 5 3 2 8 7 9  |   |

1888-1915

1966-1993

1970-1997

1979-2006

| Linf | field                | 53 | 1956-2008 |
|------|----------------------|----|-----------|
| Har  | vard                 | 42 | 1881-1923 |
| Not  | re Dame              | 42 | 1889-1932 |
| Cer  | ntral, Iowa          | 42 | 1961-2002 |
| Prir | nceton               | 41 | 1876-1916 |
| Net  | oraska               | 40 | 1962-2001 |
| Yale | e                    | 39 | 1876-1914 |
| Alal | bama                 | 39 | 1911-1950 |
| Bal  | dwin-Wallace         | 38 | 1967-2004 |
| Cali | ifornia-Davis        | 37 | 1970-2006 |
| Pac  | cific Lutheran       | 36 | 1969-2004 |
|      | aca, NY              | 37 | 1972-2008 |
| Wit  | tenberg              | 34 | 1955-1988 |
| Pen  | nsylvania            | 31 | 1888-1918 |
| We   | st Chester State, PA | 31 | 1940-1972 |
| Flo  | rida State           | 32 | 1977-2008 |
| Pitt | sburg State, KS      | 31 | 1978-2008 |
| Eas  | stern Kentucky       | 31 | 1978-2008 |
| Moi  | unt Union, OH        | 31 | 1979-2008 |
| Dic  | kinson State, SD     | 29 | 1978-2006 |
|      | /ton, OH             | 29 | 1977-2005 |
| Lyc  | oming, PA            | 29 | 1975-2003 |
|      |                      |    |           |

## **RECORDS OF AUGUSTANA COACHES**

(Overall won-loss record while coaching at Augustana)

Virginia

Oklahoma

Wisconsin-La Crosse

Augustana, IL

| COACH                  | YEARS       | W L    | Т    | .PCT |
|------------------------|-------------|--------|------|------|
| Bob Reade              | 1979-94     | 146 23 | 1    | .867 |
| Jim Barnes             | 2000-       | 67 26  | 0    | .720 |
| H.V. "Shorty" Almquist | 1928-40     | 67 31  | . 10 | .667 |
| Ben Newcomb            | 1969-78     | 55 35  | 1    | .610 |
| Tom Schmulbach         | 1995-99     | 34 13  | 0    | .723 |
| Ralph Starenko         | 1964-68     | 27 13  | 3    | .663 |
| Dr. Ray Loeschner      | 1959-63     | 25 17  | ' 2  | .591 |
| Vince Lundeen          | 1951-58     | 23 41  | . 1  | .362 |
| A.J. "Butch" Stolfa    | 1947-49     | 14 7   | 3    | .646 |
| Arthur Swedberg        | 1919-22     | 12 14  | 4    | .467 |
| John Briley            | 1941-42; 46 | 11 12  | 1    | .479 |
| Carl J. Peterson       | 1925-27     | 10 11  | . 2  | .479 |
| Wally Swanson          | 1923-24     | 5 11   | . 0  | .313 |
| Leo Liitt              | 1918        | 3 1    | 0    | .750 |
| Ted Davenport          | 1917        | 3 2    | 0    | .600 |
| Oliver Olson           | 1950        | 2 6    | 0    | .250 |
| L.C. Brissman          | 1945        | 1 3    | 0    | .250 |
| Unknown Coaches        | 1893-94;    | 11 11  | . 1  | .500 |
|                        | 1901-04     |        |      |      |

## CCIW CHAMPIONSHIPS SINCE 1980

| TEAM<br><b>AUGUSTANA</b> | TITLES<br>17 (1981-82-83-84-85-86-87-88-90-<br>91-93-94-97-99-01-05-06) |
|--------------------------|---|
| Illinois Wesleyan        | 7 (1980-92-94-96-00-01-07)  |
| Wheaton                  | 6 (1995-00-02-03-04-06)   |
| Millikin                 | 4 (1989-90-98-00)   |
| Elmhurst                 | 1 (1980)  |
| Carroll                  | 1 (1988)  |
| Carthage                 | 1 (2004)  |
| North Central            | 3 (2006-07-08)  |
|                          |   |

## NCAA DIVISION III PLAYOFF APPEARANCES **SINCE 1980**

| TEAM<br>AUGUSTANA | APP<br><b>14</b> | YEARS<br>1981-82-83-84-85-86-87-88-89-90-94-<br>99-01-05 |
|-------------------|------------------|--|
| Wheaton           | 6                | 1995-02-03-04-08   |
| Millikin          | 3                | 1989-98-00   |
| North Central     | 4                | 2005-06-07-08  |
| Illinois Wesleyan | 2                | 1992-96  |
| Carthage          | 1                | 2004   |

## THE AUGUSTANA ADVANTAGE: **Nationally Rated Academics with Nationally Ranked Football**

The Augustana Advantage distinguishes the experience a football-playing student-athlete enjoys at Augie while also enhancing his opportunity at career success. Primarily, the student benefits from an educational opportunity with an outstanding and nationally recognized faculty in updated and state-of-the-art facilities. In addition, the athlete benefits from the development of the Habits of a Champion instilled in a football program that has been one of the top programs in NCAA football over the past two decades.

However, a key element is the bridging of the academic and athletic experience through personal development and academic support programs offered by a highly dedicated coaching staff. Ultimately, graduates of Augustana and Augie football are exceptionally well prepared for life after college and enjoy an advantage in the competitive marketplace of job placement as well as graduate and professional school admission.

Academically, in the competitive arena of nationally rated and selective liberal arts colleges, Augustana has earned an outstanding reputation. Ranked a Liberal Arts I Institution by the Carnegie Foundation, Augustana is among the top 70 undergraduate colleges and universities in the entire United States, and among the top 50 liberal arts colleges in the sciences. In addition to it's fine reputation and high standards, the cost of Augustana remains a good value and is listed as one of Barron's Best Buys in Education (1998).

Athletically, Augie football ranks as one of the winningest football programs in all of college football over the last two decades. The Vikings have made 15 trips to the NCAA Division III national playoffs, including five straight appearances in the Amos Alonzo Stagg Bowl from 1982-86. Augustana

owns four NCAA Division III national championships. The Blue & Gold have captured 21 College Conference of Illinois & Wisconsin titles, including six during the 1990's and one in each 2001 and 2005. The Vikings have been the winningest team in the league for each of the last two decades. In addition, Augustana has had 28 consecutive winning seasons, which is the ninth highest active streak in college football - all divisions.

Through the years a total of 80 Vikings have earned All-American status and 22 times the CCIW's MVP wore an Augustana uniform. Also, 24 players have been named to the prestigious Academic All-American team. In terms of producing overall Academic All-Americans, the Augustana athletic department ranks sixth heading into the 2008-09 school year with 130 in all sports. Ahead of the Vikings on the list are such institutions as Notre Dame and Massachusetts Institute of Technology.

In addition, the unique educational support programs for Augie football players are comprehensive and specifically designed to meet the academic rigors of the challenging academic environment that is Augustana College. Football participants' benefit from the seminar and monitoring system that is Augustana Football's Academic Game Plan (AGP). The seminar series teaches young men time-management, organizational and college-level study skills that will help them to achieve success in college and will aid them throughout their professional careers.

Combine all of these facets with some outstanding facilities, a caring and supportive administration, one of the most unique and beautiful campuses in the Midwest, a highly motivated and committed football staff, one of the finest traditions in all of college football, and excellent performance in job and graduate school placement and it all adds up to a distinguishing difference - the Augustana Advantage!

## (Through 2008-09)

### ALL TIME NUMBER OF **ACADEMIC ALL-AMERICANS**

(as selected by College Sports Information Directors of America - CoSIDA)

- 1. Nebraska - 268
- 2. Notre Dame - 210 3.
  - Penn State 157
- 4. Massachusetts Institute of Technology -155
  - Stanford 136
- 6. **AUGUSTANA - 130**
- 7. Bucknell - 117 8. Texas - 115
- Emory 114

5.

- 10. (tie) UCLA 111
- 10. Illinois Weslevan - 111
- 12. Ohio State - 106
- 13. (tie) Florida 105
- 13. (tie) Nebraska Wesleyan - 105
- 15. Georgia - 102 Oklahoma - 100
- 16.
- Michigan 99 17.
- Michigan State 98 18.
- 19. Tennessee - 96
- 20. Wisconsin - 94

## The College Conference of Illinois and Wisconsin

Now in its 64th year, the College Conference of Illinois & Wisconsin (CCIW) enjoys a reputation as the "Best Small-College Conference in the Nation." The league was formed with nine charter members (Augustana, Carthage, Elmhurst, Illinois College, Illinois Wesleyan, Lake Forest, Millikin, North Central and Wheaton) on April 26, 1946 in Jacksonville, Illinois. Competition opened in the 1946-47 academic year as the College Conference of Illinois.

Carthage left the conference in 1952 but returned in 1961. In 1967 the name was changed to the College Conference of Illinois & Wisconsin to recognize Carthage, which had moved to Kenosha, Wisconsin from Carthage, Illinois in 1962, and Carroll, which entered the league in 1955.

As is often the case with athletic conferences, CCIW membership has experienced some changes since the league's inception. After Carthage left in 1952, Illinois College withdrew the following year. Elmhurst and Wheaton left following the 1959-60 academic year. Wheaton rejoined for all sports but football in 1967 and then for football in 1970. Elmhurst rejoined in the fall of 1967 for all sports but football and for football in the 1968 season. Carroll joined officially with the 1955 spring sports seasons. Carthage returned in 1961 and North Park entered the following fall. Lake Forest dropped out at the end of the 1962-63 year. The last change in CCIW membership came following the 1991-92 season when Carroll withdrew.

Now eight members strong, the CCIW continues its tradition of athletic and academic excellence. The league sanctioned women's sports for the first time in the 1986-87 school year and Augustana participated in the first ever women's competition. That was on September 14, 1986 when the Vikings met North Central in a volleyball match that was held at Elmhurst College.

The College Conference of Illinois & Wisconsin sanctions 21 sports: baseball, men's and women's basketball, men's and women's cross country, football, men's and women's golf, men's and women's soccer, softball, men's and women's swimming, men's and women's tennis, men's and women's indoor track & field, men's and women's outdoor track & field, volleyball and wrestling.

Augustana owns more CCIW team championships than any other school in the league with 172 total. Of those 172, the men have won 135 and 37 belong to the women.

Football was the first sport contested in the CCIW when the league was formed in 1946. Augustana has won more games

(297) and championships (21) than any team in the CCIW during the first 62 years of existence. Not only have the Vikings won 21 league titles, but they have also finished second 11 times. Since 1981 the Blue & Gold own at least a share of 17 of the last 27 championships.

## AUGUSTANA'S ALL-TIME TEAM CCIW CHAMPIONS

MEN (135)

BASEBALL: 1952-65-68-74 (Division Champs in 1989-96) BASKETBALL: 1963-71-72-73-74-81-82-93-03-06-07-08

CROSS COUNTRY: 1969-70

FOOTBALL: 1949-66-68-75-81-82-83-84-85-86-87-88-90-91-

93-94-97-99-01-05-06

GOLF: 1955-64-65-66-69-72-73-75-76-78-79-80-81-82-97-99

SOCCER: 2002

SWIMMING & DIVING: 1947-48-49-67-69-70-71-82

TENNIS: 1947-48-55-56-60-65-66-67-68-70-72-74-75-77-78-

81-82-83-84-85

TRACK & FIELD: 1964-65-67-68-69-70-72-73-74-80-81-82-

83-84-08

WRESTLING: 1963-64-65-66-67-68-69-70-71-72-74-75-79-

80-82-83-84-85-86-87-88-89-90-91-92-93-94-95-96-98-99-

00-01-02-03-04

**WOMEN (37)** 

BASKETBALL: 1987-89-90-91-93

CROSS COUNTRY: 1990-91-94-96-97-98

SOFTBALL: 2004-06-07

SWIMMING & DIVING: 1988-89-90-93-95-97

TENNIS: 1993-94-96-97

TRACK & FIELD: 1988-91-93-94-95-96-97-98-99-00-01-08

VOLLEYBALL: 1996-01











# Augustana Vikings 2009 Football Schedule

| DATE         | OPPONENT              | SITE               | TIME   |
|--------------|-----------------------|--------------------|--------|
| September 5  | Coe                   | Cedar Rapids, Iowa | 1 p.m. |
| September 12 | Greenville            | HOME               | 6 p.m. |
| September 19 | Wisconsin-Platteville | HOME               | 6 p.m. |
| October 3    | *Elmhurst             | HOME               | 1 p.m. |
|              |                       | Family Weekend     |        |
| October 10   | *Wheaton              | Wheaton, Illinois  | 1 p.m. |
| October 17   | *Illinois Wesleyan    | HOME               | 1 p.m. |
|              |                       | Homecoming         |        |
| October 24   | *Carthage             | НОМЕ               | 6 p.m. |
| October 31   | *North Park           | Chicago, Illinois  | 1 p.m. |
| November 7   | *North Central        | HOME               | 1 p.m. |
| November 14  | *Millikin             | Decatur, Illinois  | 1 p.m. |

<sup>\*</sup> Denotes College Conference of Illinois & Wisconsin game

**NCAA DIVISION III NATIONAL CHAMPIONS:** 1983 - 1984 - 1985 - 1986

NCAA DIVISION III NATIONAL PLAYOFFS: 1976 - 1981 - 1982 - 1983 - 1984 - 1985 - 1986 - 1987 - 1988 - 1989 - 1990 - 1994 - 1999 - 2001 - 2005

**COLLEGE CONFERENCE OF ILLINOIS & WISCONSIN CHAMPIONS:** 1949 - 1966 - 1968 - 1975 - 1981 - 1982 - 1983 - 1984 - 1985 - 1986 - 1987 - 1988 - 1990 - 1991 - 1993 - 1994 - 1997 - 1999 - 2001 - 2005 - 2006